Contents lists available at ScienceDirect





Composites Part A

journal homepage: www.elsevier.com/locate/compositesa

A polymer colloidal technique for enhancing bending properties of carbon fiber-reinforced thermoplastics using nylon modifier



Tetsuya Yamamoto*, Katsumasa Uematsu, Toshihira Irisawa, Yasuhiro Tanabe

Department of Materials and Design Innovation Engineering, Nagoya University, Furo-cho, Chikusa-ku, Nagoya 464-8603, Japan

ARTICLEINFO	A B S T R A C T
<i>Keywords:</i> CFRTP Colloidal polymer Interfacial properties Bending property	To enhance the bending properties of carbon fiber-reinforced thermoplastics (CFRTPs) by improving their in- terfacial properties, a new colloidal technique has been developed in this work. First, colloidal polymer con- taining the main components of thermoplastic nylon resin was synthesized from nylon powder and surfactants or through emulsion polymerization and then subsequently adsorbed on the surface of carbon fibers by electro- deposition. The strength of the surface adhesion between the modified carbon fibers and nylon was estimated by measuring their interfacial shear strength (ISS) via fragmentation testing. The obtained results revealed that both the ISS and impregnation ratio of nylon depended on the amount and composition of the adsorbed particles. Furthermore, the relationship between the interfacial and bending properties of CFRTP was clarified. The data by three-point bending tests showed that the contribution of the impregnation ratio of nylon to the enhancement of the bending strength of CFRTP was much larger than that of ISS.

1. Introduction

Carbon fiber-reinforced plastics (CFRPs) are lightweight composites that can be used in construction materials, transporters, and sports equipment [1,2]. However, they also exhibit low recyclability because their matrices are composed of thermosetting resins (such as epoxy resin) [3]. As a result, carbon fiber-reinforced thermoplastics (CFRTPs) that possess the ability to be remolded by heating have been developed because of their easy manufacture and high recyclability [4–6]. Generally, the mechanical properties of composite materials strongly depend on their interfacial properties [7], which were intensely studied in previous works (including those of the composites fabricated from epoxy resins) [8,9].

For example, to enhance the surface adhesion between carbon fibers and the resin matrix of CFRTP, various techniques for the modification of the fiber surface with polymers or inorganic materials were developed [10–12]. When acrylic polymers were used for this purpose, the strength of interfacial adhesion was significantly improved through the copolymerization of methyl methacrylate with 2-hydroxyethyl acrylate [13]. Recently, colloidal poly(methyl methacrylate) (PMMA) has been synthesized through soap-free emulsion polymerization and then adsorbed on the surface of carbon fibers via electrodeposition [14] or electrostatic interactions [15,16]. As a result, it was found that the adhesion strength between carbon fibers and PMMA resin increased with increasing amount of the adsorbed particles because of the

https://doi.org/10.1016/j.compositesa.2018.06.011

1359-835X/ © 2018 Elsevier Ltd. All rights reserved.

stronger interaction between these two phases. Additionally, the impregnation ratio of the resin increased because the composition of the adsorbed particles was identical to that of the matrix. In the present study, the effect of the interfacial properties of CFRTP (such as the surface adhesion strength or impregnation ratio of the resin) on its bending characteristics was investigated using nylon as the matrix resin.

2. Experimental

2.1. Preparation of colloidal polymer dispersion

Nylon powder (PA12, TORAY) with an average particle diameter of $5 \,\mu\text{m}$ was dispersed in water using a surfactant (such as cetyl-trimethylammonium bromide (CTAB, Tokyo Chemical Industry) or Span 20 (Tokyo Chemical Industry)) to obtain an aqueous dispersion of colloidal nylon-based polymer that could be easily adsorbed on the surface of carbon fibers (See Appendix). To decrease the average size of polymer particles, a soap-free emulsion polymerization procedure was performed [17]. The water used in the polymerization reaction was purified using a purification system (Auto Still WG250, Yamato) followed by bubbling with nitrogen gas to remove any dissolved oxygen species. Styrene monomer (Tokyo Chemical Industry) was washed with a 10 wt% sodium hydroxide (NACALAI TESQUE, INC) solution four times to remove polymerization inhibitors and then purified by

^{*} Corresponding author. E-mail address: yamamoto.tetsuya@material.nagoya-u.ac.jp (T. Yamamoto).

Received 21 March 2018; Received in revised form 7 May 2018; Accepted 6 June 2018 Available online 07 June 2018

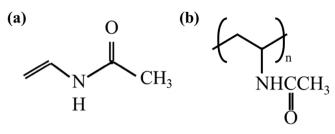


Fig. 1. Chemical structures of (a) NVA and (b) polyNVA.

distillation under reduced pressure. *N*-vinyl acetamide (NVA, SHOWA DENKO K.K.) reagent was used in the polymerization reaction as received because it contained NH and CO functional groups, which were also present in the nylon monomer (its chemical structure is shown in Fig. 1a). 2,2'-Azobis[2-(2-imidazolin-2-yl)propane]dihydrochloride (VA-044, Wako Pure Chemical Industries) was used as an initiator without further purification [18].

The polymerization reaction was performed inside a round-bottom reactor with a diameter of 30 mm. Both the temperature of the reactor and rotation speed of the impeller were controlled by a magnetic stirrer equipped with a heater (RCH-20L, EYELA) (the amounts of various reagents used for the polymerization reaction are listed in Table 1). Based on the results of previous studies, the reaction time was set to 6 h because the polymerization process was mainly complete after this period [19,20]. The polymerization procedure was performed as follows. Specific amounts of pure water and the initiator (Table 1) were poured into the reactor followed by monomer addition. After that, the reactor was sealed with a cap and heated to 70 °C using an electric heater. The reaction mixture was agitated at a speed of 130 rpm using the magnetic stirrer. The average size of the synthesized particles was 71.1 nm. The polymer particle was composed of polystyrene core and polyNVA (Fig. 1b) shell [19]. To determine the molecular weights of the polyNVA-polystyrene particles and the corresponding mass spectrometry peaks, a matrix-assisted laser desorption ionization time-offlight mass spectrometry technique (MALDI-TOF-MS) (AXINA-CFR+, SHIMADZU) was used. Polymer samples were prepared using dithranol (Sigma-Aldrich) as a matrix followed by freeze-drying (the details of the utilized preparation procedure are provided elsewhere [21]).

2.2. Surface modification of carbon fibers with colloidal polymer thorough electrodeposition

Before use, carbon fibers (HTS40, Toho Tenax Co., LTD.) were treated with acetone to remove sizing agents. After that, they were immersed in the prepared colloidal polymer to allow polymer particles to adsorb on their surfaces using an electrodeposition system [14], in which the three thousands carbon fibers were attached to the electrode. To calculate the number of the particles adsorbed on the carbon fiber surface, a thermal gravimetric analyzer (TG, DTG-60AH, SHIMADZU) was used. During analysis, the sample was heated to 500 °C at a heating rate of 10 °C/min. The observed decrease in the sample weight corresponded to the amount of polymer particles adsorbed on the carbon fibers (m_1). The amount of particles per unit surface area of the carbon fiber (M) was calculated using the following equation [14,15]:

 Table 1

 Experimental parameters of the polymerization reaction.

150
5.0
20.0
98.4
70
130

$$M = \frac{\rho S m_1}{D\pi m_2} \tag{1}$$

where D, m_2 , and S were the average diameter, mass, and sectional area of carbon fibers, respectively.

2.3. Evaluation of CFRTP interfacial properties

To evaluate the interfacial shear strength (ISS) $\tau_{\rm m}$ of a single carbon fiber, fragmentation tests were performed under a microscope (MS-804, MORITEX Corporation) using a tensile testing machine (10073B, JAPAN HIGH TECH Co, Ltd.). Specimens for analysis were prepared as follows. First, a single carbon fiber sandwiched between two nylon films (PA6, TORAY) was hot-pressed at a temperature of 260 °C and pressures of 5 MPa and 40 MPa for 30 s and 1 min, respectively, using a heater press (N4003-00, NPa system) and then quenched by placing the resulting film between the two steel plates cooled with water to a temperature of 25 °C. After that, the film was cut into strips with gauge lengths of 30 mm and widths of 2 mm. The testing procedure was conducted until the completion of the fragmentation process (which occurred at a tensile strain of about 15%), and the average length of the fragmented carbon fibers (L) was measured. To characterize the interfacial properties of a single carbon fiber, five samples were subjected to fragmentation testing. The ISS of the interface between the carbon fibers and the resin was calculated via the following equation [14]:

$$\tau_m = \frac{D\sigma_f}{2l_c} \tag{2}$$

where the effective length (l_c) was defined as

$$\langle L \rangle = \frac{3}{4} l_c \tag{3}$$

The average diameter of carbon fibers was measured by reflecting a He-Ne laser beam from their surface. The tensile strength of the carbon fibers (σ_f) with the length l_c was estimated by conducting the Weibull analysis of the results of single-fiber tensile tests [22]. The latter were performed using a tensile testing machine (SDW-1000SS-E-SL, IMADA SEISAKUSHO Co, Ltd.), which was operated at a gauge length of 25 mm and crosshead speed of 1 mm/min.

CFRTP cross-sections were examined by field emission scanning electron microcopy (FE-SEM, JSM-7500FA, JEOL). The corresponding specimens were prepared by embedding the photocurable resin (ARONIX, Toagosei Co., Ltd.) using a polishing machine (ML-150P, Maruto Instrument Co., Ltd.) and then coated with a thin osmium film by vapor deposition (Osmium Plasma Coater OPC60A, Filgen).

2.4. Evaluation of CFRTP bending properties

CFRTP samples were prepared as follows. The carbon fibers sandwiched between nylon films were hot-pressed (0.3 MPa for 3 min, and then, 5 MPa for 2 min at a temperature of 260 °C) on the heater press (N4003-00, NPa system) followed by quenching between two steel plates cooled with water to 25 °C. The obtained prepregs were utilized to fabricate unidirectional CFRTP specimens by a prepreg-based hot pressing method at a temperature of 260 °C and pressures of 0.3 MPa and 5 MPa for 5 min each [23,24]. To estimate the amount of voids in the CFRTP structure, two different volumes of the CFRTP specimens $(V_{\text{weight}} \text{ and } V_{\text{cal}})$ based on their weights and lengths, respectively, were determined [25]. V_{cal} represented the difference between the total volume calculated from the dimensions of the CFRTP specimens and the volume of the carbon fibers. The volume of the nylon resin in the CFRTP samples Vweight was determined as a difference between the weights of the carbon fibers and CFRTP divided by the density of the nylon film. The impregnation ratio of the resin ϕ was defined as follows:

$$\phi = \frac{V_{weight}}{V_{cal}} \tag{4}$$

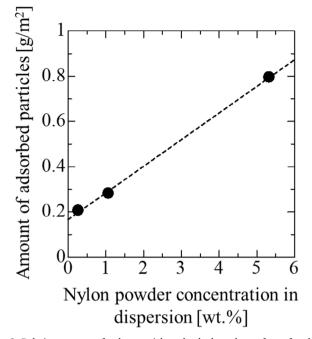


Fig. 2. Relative amount of nylon particles adsorbed on the surface of carbon fibers as a function of the nylon powder concentration in the dispersion containing CTAB surfactant.

Three-point bending tests were performed using the tensile testing machine (SDW-1000SS-E-SL, IMADA SEISAKUSHO) to measure the CFRTP bending strength σ . During measurements, specimens with a fiber content of 30 vol%, which was calculated by the mass of the carbon fibers and nylon films used to fabricate of the CFRTP, were loaded at a crosshead speed of 5 mm/min. Bending strength was calculated according to the following equation:

$$\sigma = \frac{3F_{\max}L}{2wh^2} \tag{5}$$

where F_{max} was the maximum load, *L* was the distance between the supporting points, and *w* (100 mm) and *h* (2 mm) were the width and thickness of the CFRTP specimen, respectively.

3. Results and discussion

3.1. Adsorption of colloidal polymer on carbon fibers and its influence on ISS

In this study, the electrodeposition technique was used to modify the surface of carbon fibers with a colloidal polymer. Fig. 2 depicts the amount of particles adsorbed on the carbon fiber surface as a function of the concentration of nylon powder in the dispersion containing CTAB surfactant (during measurements, a voltage of 30 V was applied for 30 s). The obtained results show that the amount of adsorbed particles increased with increasing nylon concentration, suggesting that this parameter could be easily controlled by varying the concentration of polymer in the colloidal solution.

The influence of the amount of nylon particles adsorbed on the surface of carbon fibers on their surface properties (ISS and impregnation ratio) is described in Fig. 3. It shows that increasing the amount of adsorbed nylon particles increases both the ISS and impregnation ratio of nylon because of the stronger interactions between the nylon particles and the matrix (the obtained ISS data were in good agreement with the results of a previous study, in which PMMA was used as the matrix resin [14]). In particular, the observed increase in the nylon impregnation ratio was mainly attributed to the presence of nylon particles between carbon fibers.

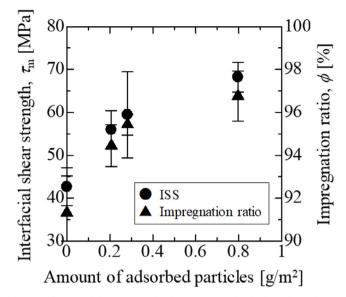


Fig. 3. Influence of the amount of nylon particles adsorbed on the surface of carbon fibers on their interfacial properties.

3.2. Influence of nylon impregnation ratio on the bending strength of CFRTP

The concentration of nylon powder in a colloidal suspension can produce a significant effect on the ISS of the resulting CFRTP specimen. Thus, the surface modification of carbon fibers with various colloidal polymers (including PA12 mixed with Span20 or CTAB and polyNVApolystyrene particle) was performed. The obtained ISS values were very close, and the relationship between the impregnation ratios and bending strengths of the produced CFRTP specimens are shown in Fig. 4. The SEM image presented in Fig. 5a shows the existence of voids in the CFRTP structure with a low impregnation ratio, which decrease its bending strength. On the other hand, at $\phi = 97.7\%$ (Fig. 5b), the bending strength of CFRTP was noticeably higher. Hence, to enhance the bending properties of CFRTP, it is extremely important to prevent the formation of voids in its structure.

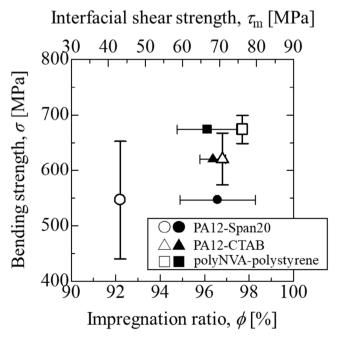


Fig. 4. Influence of the impregnation ratio of nylon resin $(\bigcirc \triangle \square)$ on the bending strength of CFRTP at close ISS values $(\bigcirc \triangle \blacksquare)$.

Fig. 5. SEM images of the CFRTP cross-section obtained at (a) $\phi = 92.2\%$ (b) $\phi = 97.7\%$.

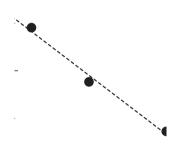


Fig. 6. Effect of the initiator concentration on the molecular weight of the synthesized polyNVA-polystyrene particle.

3.3. Influence of ISS on the bending strength of CFRTP

In this section, the influence of ISS on the bending strength of CFRTP was investigated by performing three-point bending tests. To prepare CFRTP specimens with the same impregnation ratios, three different types of polymer with various initiator concentrations were synthesized through soap-free emulsion polymerization. As shown in Fig. 6, increasing the initiator concentration decreased the molecular weight of the produced polymer due to the increased number of terminal groups contained by initiator molecules. Fig. 7 shows the influence of the molecular weight of the polyNVA-polystyrene particles adsorbed on the surface of carbon fibers on the interfacial properties of CFRTP observed after applying a voltage of 30 V to the electrodeposition system for 30 s. Because the sizes of the polyNVA-polystyrene particles were small, their fractions adsorbed on the carbon fiber surface could not be detected by thermal gravimetric analysis. As a result, very little effect of their molecular weights on the amount of adsorbed particles was observed, and the impregnation ratio of nylon remained virtually constant (as compared with the data presented in Fig. 3). However, the difference in ISS obtained for different polymers was significant. Because the strength of the intermolecular forces, especially hydrogen bonds, between the polyNVA-polystyrene particles and the matrix resin increased with increasing molecular weight [26], the




Fig. 7. Influence of the molecular weights of the polyNVA-polystyrene particles adsorbed on the surface of carbon fibers on the interfacial properties of the CFRTP specimens.

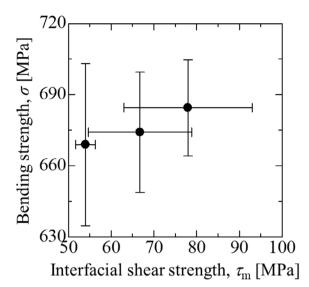


Fig. 8. Influence of ISS on the bending strength of CFRTP (the impregnation ratio of nylon remained almost constant).

interactions between the polyNVA-polystyrene particles and the resin became stronger as well. The produced particles were covered with polyNVA species containing NH and CO functional groups [19], which easily interacted with the nylon resin that possessed the same groups.

Thus, CFRTP samples with the same impregnation ratios and different ISS values were prepared to investigate the effect of ISS on their bending properties (see Fig. 8). The obtained results indicate that the bending strength of CFRTP was enhanced by the adsorption of polymer particles because of the increase in ISS at the interface between the carbon fibers and the nylon resin. After the test, interfacial peeling was not observed for the CFRTP specimens with higher ISS values, as shown in Fig. 9a. On the other hand, when the bending strength was relatively small, the CFRTP samples exhibited interfacial peeling after the bending test due to the low ISS magnitudes, as indicated by the white arrows depicted in Fig. 9b. From these observations, interfacial peeling was generated easily at the low ISS.

In this work, the effect of the surface modification of carbon fibers with colloidal polymers on the impregnation ratio of nylon and ISS was investigated. It was found that the influence of the nylon impregnation ratio on the bending strength of CFRTP was much greater than that of the ISS of the interface between the carbon fibers and nylon (see Figs. 4 and 8).

4. Conclusions

To enhance the bending properties of CFRTPs using nylon modifier, a special polymer colloidal technique was developed to improve the interfacial properties of carbon fibers. Nylon colloids were prepared using surfactants; polymer particles were synthesized from NVA through soap-free emulsion polymerization; and the surface modification of carbon fibers with the colloidal polymer was conducted via electrodeposition. As a result, the effects of the impregnation ratio of nylon and ISS on the bending properties of CFRTPs were clarified, indicating that the contribution of the nylon impregnation ratio to its bending strength was much larger than that of ISS. Hence, the surface modification of carbon fibers with colloidal polymers can be used to enhance the mechanical performance of CFRTPs.

Acknowledgement

This study was supported financially in part by KONDO ZAIDAN and Tonen General Sekiyu ZAIDAN. The nylon powders were given from TORAY INDUSTRIES, INC. Cross section observations were

T. Yamamoto et al.




Fig. 9. CFRTP specimens with (a) τ_m = 78.0 MPa and (b) τ_m = 42.7 MPa after bending tests. (For interpretation of the references to colour in this figure legend, the reader is referred to the web version of this article.)

conducted in High Voltage Electron Microscope Laboratory in Nagoya University.

Appendix A

To disperse the nylon powders (230 mg) in water (75 g), the surfactants (400 mg) were used under ultrasonic irradiation for 30 min to prepare the colloidal polymer.

References

- Wu C, Gao Y, Fang J, Lund E, Li Q. Discrete topology optimization of ply orientation for a carbon fiber reinforced plastic (CFRP) laminate vehicle door. Mater Des 2017;128:9–19.
- [2] Ullah H, Harland AR, Silberschmidt VV. Dynamic bending behaviour of woven composites for sports products: Experiments and damage analysis. Mater Des 2015;88:149–56.
- [3] Herrera-Franco PJ, Drzal LT. Comparison of methods for the measurement of fibre/ matrix adhesion in composites. Composites 1992;23(1):2–27.
- [4] Radlmaier V, Heckel C, Winnacker M, Erber A, Koerber H. Effects of thermal cycling on polyamides during processing. Thermochim Acta 2017;648:44–51.
- [5] Ning F, Cong W, Qiu J, Wei J, Wang S. Additive manufacturing of carbon fiber reinforced thermoplastic composites using fused deposition modeling. Compos B Eng 2015;80:369–78.
- [6] Offringa AR. Thermoplastic composites—rapid processing applications. Compos A Appl Sci Manuf 1996;27(4):329–36.
- [7] Dvir H, Jopp J, Gottlieb M. Estimation of polymer-surface interfacial interaction strength by a contact AFM technique. J Colloid Interface Sci 2006;304(1):58–66.
- [8] Jang BZ. Control of interfacial adhesion in continuous carbon and kevlar fiber reinforced polymer composites. Compos Sci Technol 1992;44(4):333–49.
- [9] Sharma M, Gao S, Mäder E, Sharma H, Wei LY, Bijwe J. Carbon fiber surfaces and composite interphases. Compos Sci Technol 2014;102:35–50.
- [10] Blackketter DM, Upadhyaya D, King TR, King JA. Evaluation of fiber surfaces treatment and sizing on the shear and transverse tensile strengths of carbon fiberreinforced thermoset and thermoplastic matrix composites. Polym Compos 1993;14(5):430-6.
- [11] Iroh JO, Yuan W. Surface properties of carbon fibres modified by electrodeposition of polyamic acid. Polymer 1996;37(18):4197–203.
- [12] Zhang S, Liu W, Wang J, Li B, Hao L, Wang R. Improvement of interfacial properties

of carbon fiber-reinforced poly(phthalazinone ether ketone) composites by introducing carbon nanotube to the interphase. Polym Compos 2015;36(1):26-33.

- [13] Kishi H, Nakao N, Kuwashiro S, Matsuda S. Carbon fiber reinforced thermoplastic composites from acrylic polymer matrices: Interfacial adhesion and physical properties. Express Polym Lett.. 2017;11(4):334–42.
- [14] Yamamoto T, Uematsu K, Irisawa T, Tanabe Y. Controlling of the interfacial shear strength between thermoplastic resin and carbon fiber by adsorbing polymer particles on carbon fiber using electrophoresis. Compos Part a-Appl S 2016;88:75–8.
- [15] Yamamoto T, Uematsu K, Irisawa T, Tanabe Y. Enhancement of surface adhesion between thermoplastic resin and carbon fiber using polymer colloids. J Adhesion 2017;93(12):943–8.
- [16] Yamamoto T, Makino Y, Uematsu K. Improved mechanical properties of PMMA composites: Dispersion, diffusion and surface adhesion of recycled carbon fiber fillers from CFRP with adsorbed particulate PMMA. Adv Powder Technol 2017;28(10):2774–8.
- [17] Yamamoto T, Nakayama M, Kanda Y, Higashitani K. Growth mechanism of soapfree polymerization of styrene investigated by AFM. J Colloid Interface Sci 2006;297(1):112–21.
- [18] Yamamoto T, Yokoyama T. Effect of Counter Ionic Radius in Initiator on Particle Size in Soap-free Emulsion Polymerization of Styrene. Chem Lett 2015;44(6):824–5.
- [19] Yamamoto T, Takahashi Y. Synthesis of hydrocolloid through polymerization of styrene and N-vinyl acetamide by AIBN. Colloids Surf, A 2017;516:80–4.
- [20] Yamamoto T, Kawaguchi K. Effect of electrolyte species on size of particle through soap-free emulsion polymerization of styrene using AIBN and electrolyte. Colloid Polym Sci. 2015;293(3):1003–6.
- [21] Katayama H, Kitaguchi H, Kamigaito M, Sawamoto M. Matrix-assisted laser desorption ionization time of flight mass spectrometry analysis of living cationic polymerization of vinyl ethers. I. Optimization of measurement conditions for poly (isobutyl vinyl ether). J Polym Sci Pol Chem 2000;38(22):4023–31.
- [22] Weibull W. A statistical distribution function of wide applicability. J Appl Mech-T Asme 1951;18(3):293–7.
- [23] Yokozeki T, Goto T, Takahashi T, Qian D, Itou S, Hirano Y, et al. Development and characterization of CFRP using a polyaniline-based conductive thermoset matrix. Compos Sci Technol 2015;117:277–81.
 [24] Yokozeki T, Iwahori Y, Ishiwata S, Enomoto K. Mechanical properties of CFRP la-
- [24] Yokozeki T, Iwahori Y, Ishiwata S, Enomoto K. Mechanical properties of CFRP laminates manufactured from unidirectional prepregs using CSCNT-dispersed epoxy. Compos A Appl Sci Manuf 2007;38(10):2121–30.
- [25] Kim JW, Lee JS. Influence of interleaved films on the mechanical properties of carbon fiber fabric/polypropylene thermoplastic composites. Materials (Basel) 2016;9(5).
- [26] Israelachvili JN. Intermolecular and surface forces. 3rd ed. Academic Press; 2011.