## EVALUATION OF DEFORMATION AND STRENGTH PARAMETERS OF ORGANIC SOILS FOR THE DESIGN OF GEOTECHNICAL STRUCTURES

#### Zbigniew Lechowicz<sup>\*</sup>, Katarzyna Goławska

Warsaw University of Life Sciences, Institute of Civil Engineering, Department of Geotechnical Engineering, 166 Nowoursynowska Str., 02-787 Warsaw, Poland

\* corresponding author: zbigniew\_lechowicz@sggw.edu.pl

ABSTRACT. The evaluation of deformation and strength parameters of Holocene organic soils obtained from DMT dilatometer tests based on empirical relationships and ANN Artificial Neural Networks is presented. The evaluation of undrained shear strength  $\tau_{fu}$ , deformation modulus  $E_{0.1\%}$  and initial shear modulus  $G_0$  of Eemian organic soils obtained from DMT dilatometer tests and SDMT seismic dilatometer tests is given, and then its comparison with the values obtained from triaxial tests for the design of underground structures supported by diaphragm walls of the stations of the underground line II in Warsaw, is shown.

KEYWORDS: Deformation modulus, eemian organic soils, holocene organic soils, initial shear modulus, undrained shear strength.

#### **1.** INTRODUCTION

Earth structures such as dam embankments, levees, dykes, and road and railway embankments are often constructed in difficult geotechnical conditions [1–6]. In general geotechnical practice organic soils are considered as difficult subsoils due to their high compressibility with creep effects, low undrained shear strength and nonlinear variability of material characteristics [7–13]. Holocene organic soils are classified as very soft soils with the consistency index  $I_C < 0.5$ and undrained shear strength  $\tau_{fu}$  often not exceeding 25 kPa. Organic soils formed during the Eemian Interglacial of the Pleistocene Period reveal slightly better index properties, and higher stiffness and strength than Holocene organic soils. However, due to the composition of the soil skeleton with significant organic matter and calcium carbonate contents, they also show up non-linear mechanical characteristics and a time-dependent response to loading. For the design of embankments on organic subsoil, the crucial problems to be solved include the assessment of embankment stability, and large vertical and horizontal deformations of the subsoil during and after construction [1, 2]. Embankment construction on organic subsoil is possible using a staged construction involving ground improvement by consolidation or various ground improvement methods, e.g. inclusions of different rigidity.

Nowadays, the construction and modernization of facilities and infrastructure in urban agglomerations is often performed in complex geotechnical conditions. Subsoil studies and tests with regard to the importance of the structure and complexity of the foundation conditions are based on the combined analysis of field and laboratory test results. In recent practice, among possible *in situ* tests, the SDMT seismic dilatometer test is increasingly used also for heavily preconsolidated cohesive soils and organic soils. When modelling the behaviour of deep excavation casings by diaphragm walls using a linear elastic-perfectly plastic model, it is necessary to apply deformation parameters determined in the range of small strains. For the design of diaphragm walls in organic soils, it is advisable to use a more advanced soil model, e.g. a non-linear elastic-plastic model with creep [14–18].

Practical cases of evaluating deformation and strength parameters of organic soils loaded by embankments are shown in the paper. The evaluation of deformation and strength parameters of Holocene organic soils from the Antoniny test site located in north-western Poland in the Noteć River valley and obtained from DMT dilatometer tests is here presented. The constrained modulus  $M^{oc}$  for the preconsolidated state and the constrained modulus  $M^{nc}$  for the normally consolidated state, as well as the recompression index  $C_r$  and the compression index  $C_c$  for the normally consolidated state of Holocene peat and gyttja, are presented. The undrained shear strength  $\tau_{fu}$  of Holocene organic soils evaluated from DMT dilatometer tests based on empirical relationships and Artificial Neural Networks is also shown. The evaluation of deformation and strength parameters of Eemian organic soils in the design of underground structures such as deep excavations supported by diaphragm walls for the stations of the underground line II in Warsaw is shown. The values of undrained shear strength  $\tau_{fu}$ , deformation modulus  $E_{0.1\%}$  at vertical strain  $\varepsilon_1$  of 0.1 % and initial shear modulus  $G_0$  for Eemian gyttja evaluated from DMT dilatometer tests and SDMT seismic dilatometer tests are compared with the values obtained from triaxial tests.

Soil	Organic content	CaCO <sub>3</sub>	Water content	Liquid limit	Density	
$\mathbf{type}$	$I_{om}$	$\operatorname{content}$	$w_n$	$w_L$	unit $ ho$	$ ext{specific }  ho_s$
	[%]	[%]	[%]	[%]	$[{ m tm^{-3}}]$	$[{ m tm^{-3}}]$
Peat	65 - 75	10 - 15	310-340	305 - 450	1.05 - 1.10	1.45 - 1.50
Gyttja	5 - 20	65 - 90	105 - 140	80 - 110	1.25 - 1.40	2.2 – 2.3

TABLE 1. Physical properties of Holocene organic soils.

Soil	Organic	CaCO <sub>3</sub>	Water	Liquid	Density	
type	${f content} \ I_{om} \ [\%]$	content [%]	$egin{array}{c}  ext{content} \ w_n \ [\%] \end{array}$	$\lim_{w_L} [\%]$	$\mathrm{unit} ho \ [\mathrm{t}\mathrm{m}^{-3}]$	${ m specific} \  ho_s \ [{ m t}  { m m}^{-3}]$
Organic mud	8–12	_	32-34	50 - 55	1.60 - 1.65	2.4 - 2.5
Gyttja low-carbonate mineral	7–9	29–38	60-80	75-85	1.60 - 1.65	2.40 - 2.45
Gyttja high-carbonate mineral-organic	17 - 25	54 - 77	80–120	120–130	1.55 - 1.60	2.30 - 2.35

TABLE 2. Physical properties of Eemian organic soils.

# 2. CHARACTERISTICS OF THE ORGANIC SOILS

#### 2.1. HOLOCENE ORGANIC SOILS

The physical properties of typical Holocene organic soils: organic mud, high-carbonate gyttja and amorphous peat are shown in Table 1. In order to correctly identify organic soils within the basic physical properties, in addition to natural moisture, liquidity limit, bulk density and specific density, it is necessary to determine the organic content Iom, by burning the soil at a maximum temperature of +440 °C, and to determine the calcium carbonate CaCO<sub>3</sub> content.

#### 2.2. EEMIAN ORGANIC SOILS

Older organic soils formed during the Eemian Interglacial of the Pleistocene Period show slightly better physical and mechanical properties. Table 2 shows the physical properties of typical organic soils from the Eemian Interglacial: organic mud, low-carbonate mineral gyttja and high-carbonate mineral-organic gyttja.

## **3.** Deformation and strength parameters

#### **3.1.** HOLOCENE ORGANIC SOILS

Experience from organic soils indicates that the value of constrained modulus M is not constant but is an effective stress dependency. For staged construction of embankments on organic soils, when effective vertical stress several times exceeds the initial preconsolidation pressure, for calculation of subsoil settlement not only the constrained modulus  $M^{oc}$  for the preconsolidated state but also the constrained modulus  $M^{nc}$  for

the normally consolidated state should be evaluated. Analysis of test results for Holocene organic soils indicates that based on DMT dilatometer tests the constrained modulus for the preconsolidated state  $M^{oc}$  and for the normally consolidated state  $M^{nc}$  can be calculated using factors  $R_M^{oc}$  and  $R_M^{nc}$  from the following relations [19]:

$$M^{oc} = R_M^{oc} \cdot E_D, \tag{1}$$

$$M^{nc} = R_M^{nc} \cdot E_D, \tag{2}$$

for peat:

$$R_M^{oc} = 0.20 + 1.60 \cdot \log K_D, \tag{3}$$

$$R_M^{nc} = 0.90 + 0.60 \cdot \log I_D, \tag{4}$$

and for gyttja:

$$R_M^{oc} = 0.12 + 2.10 \cdot \log K_D, \tag{5}$$

$$R_M^{nc} = 0.95 + 0.55 \cdot \log I_D, \tag{6}$$

where:  $E_D$  – dilatometer modulus,  $K_D$  – horizontal stress index,  $I_D$  – material index.

The profiles of the constrained module for the organic subsoil at the Antoniny site evaluated from DMT dilatometer tests based on the Equations (1)-(6) are shown in Figure 1a and compared with the values obtained from the oedometer tests.

A comparison of dilatometer data with the results of oedometer tests indicates that the relationship between the compression index  $C_c$  for normally

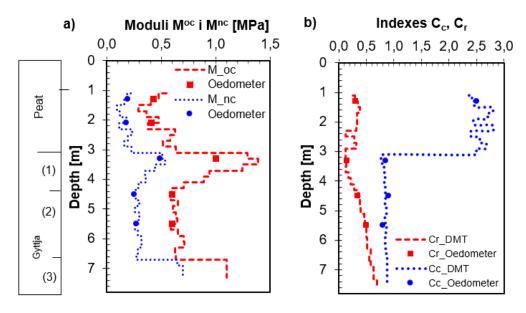


FIGURE 1. Compression moduli and compression indexes for Holocene organic subsoil at the Antoniny site based on DMT dilatometer tests: a – moduli  $M^{oc}$  and Mnc, b – compression indexes  $C_r$  and  $C_c$ .

consolidated Holocene organic soils and material index  $I_D$  can be expressed in the form [19]:

$$C_c = a(I_D)^m. (7)$$

The obtained values of empirical coefficients a and m for peat and gyttja are equal to 1.8, 0.7 and -0.30, -0.20, respectively.

Analysis of test results indicates that the recompression index  $C_r$  can be calculated from the relationship between the ratio  $C_r/C_c$  and the lateral stress index  $K_D$  in the form [19]:

$$\frac{C_c}{C_r} = b(K_D)^n.$$
(8)

For Holocene organic soils the values of empirical coefficients are b = 0.27 and n = 1.9.

The profiles of the recompression index  $C_r$  and the compression index  $C_c$  for the normally consolidated state for organic subsoil at the Antoniny site evaluated on the basis of the Equation (7) and (8) using the values of empirical coefficients mentioned above are shown in Figure 1b and are compared with the values obtained from the oedometer tests.

Analysis of DMT and triaxial test results carried out by Lechowicz indicates that, particularly for peat and gyttja, the relationship between the normalized undrained shear strength and the horizontal stress index  $K_D$  differs from that proposed by Marchetti [20, 21] and can be modified as follows [22, 23]:

$$\frac{\tau_{fu}}{\sigma_{v0}'} = S,\tag{9}$$

where  $S = (\tau_{fu}/\sigma'_{v0})_{nc}$  is the normalized undrained shear strength for normally consolidated soil. The value of parameter S for peat is equal to 0.5, but for calcareous gyttja and calcareous-organic gyttja, it is at 0.40 and 0.45, respectively.

A multi-factor relationship was proposed by Rabarijoely [25] to evaluate the undrained shear strength  $\tau_{fu}$  of organic soils from DMT dilatometer tests based on the net value of the corrected first pressure reading  $(p_0 - u_0)$ , the net value of the corrected second pressure reading  $(p_1 - u_0)$ , and the effective vertical stress  $\sigma'_{v0}$ ; and it is as follows:

$$\tau_{fu} = \alpha_0 \cdot (\sigma'_{v0})_1^{\alpha} \cdot (p_0 - u_0)_2^{\alpha} \cdot (p_1 - u_0)_3^{\alpha}, \quad (10)$$

where  $\alpha_0$ ,  $\alpha_1$ ,  $\alpha_2$ ,  $\alpha_3$  are empirical coefficients,  $\sigma'_{v0}$  is the *in situ* effective vertical stress,  $p_0$  and  $p_1$  are corrected pressures from DMT tests, and  $u_0$  is the in situ pore water pressure.

The empirical coefficients in Equation (10) for organic soils can be evaluated as functions of the void ratio e and empirical coefficients  $C_i$  and  $D_i$  shown in Table 3 according to the following formula [25]:

$$\alpha_i = C_i \cdot e + D_i, \tag{11}$$

where subscript i = 0, 1, 2, 3.

1.1.1 Coefficients	$lpha_i=C_i\cdot e+D_i\ i=0,\ 1,\ 2,\ 3$			
	i = 0	i = 1	i = 2	i = 3
$C_i$	0.149	-0.0233	0.0065	0.0114
$D_i$	1.003	0.3406	0.1104	0.1847

TABLE 3. Values of empirical coefficients  $C_i$  and  $D_i$  for Equation (11).

The profiles of the undrained shear strength of Holocene organic soils at the Antoniny site before

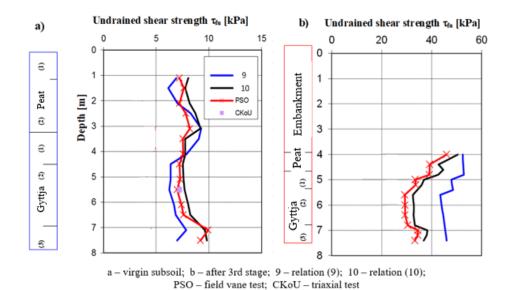
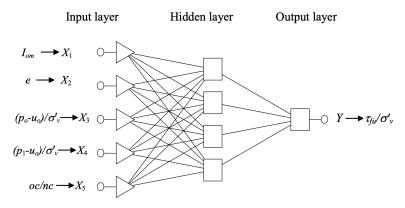


FIGURE 2. Undrained shear strength of Holocene organic soils at the Antoniny site based on DMT dilatometer tests.



#### **MODEL 5-4-1**

FIGURE 3. Architecture of the two-layer artificial neural network 5–4–1 for the evaluation of undrained shear strength of Holocene organic soils based on DMT dilatometer tests [24].

embankment construction and after the 3<sup>rd</sup> embankment stage based on DMT dilatometer tests, using the Equations (9) and (10), are shown in Figure 2. Obtained values of undrained shear strength are compared with the values of corrected undrained shear strength from the field vane tests and the values from CKoU triaxial tests.

The method of evaluating the undrained shear strength of organic soils from DMT dilatometer tests using the Artificial Neural Network was presented by Lechowicz et al. [24] based on the normalized net value of the corrected first pressure reading  $(p_0 - u_0)/\sigma'_v$ and the normalized net value of the corrected second pressure reading  $(p_1 - u_0)/\sigma'_v$  from dilatometer tests and organic soil properties such as the organic content  $I_{om}$ , void ratio e, and a stress history indicator  $(o_c/n_c)$ . The architecture of the two-layer artificial neural network 5–4–1 for the evaluation of undrained shear strength of Holocene organic soils based on DMT dilatometer tests is shown in Figure 3.

#### **3.2.** EEMIAN ORGANIC SOILS

For design of deep excavations supported by diaphragm walls, the evaluation of the undrained shear strength  $\tau_{fu}$ , the deformation modulus  $E_{0.1\%}$  at vertical strain  $\varepsilon_1$  of 0.1% and the initial shear modulus  $G_0$ , are needed. The deformation modulus  $E_{0.1\%}$  of Eemian organic soils from SDMT seismic dilatometer tests using the dilatometer modulus  $E_D$  and the empirical coefficient  $R_E$  can be evaluated based on Equation 12 [26]:

$$E_{0.1\%} = R_E \cdot E_D,\tag{12}$$

for Eemian organic mud:

$$R_E = 2.4 + 2.36 \cdot \log K_D, \tag{13}$$

and for Eemian gyttja:

$$R_E = 2.15 + 2.10 \cdot \log K_D. \tag{14}$$

The initial shear modulus  $G_0$  from SDMT seismic dilatometer tests using soil density  $\rho$  and shear wave

# a) Deformation modulus E<sub>0.1%</sub> [MPa] b) Shear modulus G<sub>0</sub> [MPa]

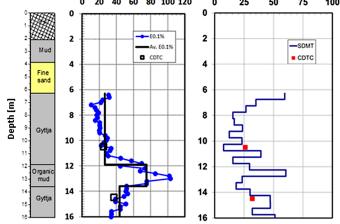


FIGURE 4. Profiles of the deformation modulus  $E_{0.1\%}$  and shear modulus  $G_0$  from SDMT seismic dilatometer tests and the modulus values obtained from triaxial tests  $C_D$  with measurements of shear wave velocity  $V_s$  for the Eemian gyttja from the Płocka underground station.

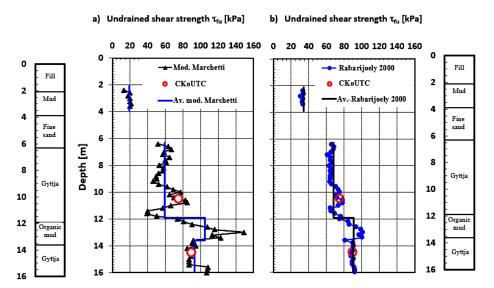


FIGURE 5. Undrained shear strength profile from DMT dilatometer tests and  $\tau_{fu}$  values from triaxial tests for the Eemian gyttja from the Plocka underground station.

velocity  $V_s$  can be evaluated from the following equation:

$$G_0 = \rho \cdot V_s^2. \tag{15}$$

Figure 4 shows the profiles of the deformation modulus  $E_{0.1\%}$  and the initial shear modulus  $G_0$  from SDMT tests and values obtained from the isotropically consolidated drained  $C_D$  triaxial tests with shear wave velocity measurements  $V_s$  for the Eemian gyttja from the Płocka underground station.

Figure 5 shows the profile of undrained shear strength from anisotropically consolidated undrained  $CK_0U$  triaxial tests and from the SDMT test based on the empirical Equation (10). Empirical coefficients for Eemian gytjja are:  $\alpha_0 = 1.25$ ,  $\alpha_1 = 0.30$ ,  $\alpha_2 = 0.12$ ,  $\alpha_3 = 0.30$ , and for the Eemian organic mud are:  $\alpha_0 = 1.12$ ,  $\alpha_1 = 0.13$ ,  $\alpha_2 = 0.10$ ,  $\alpha_3 = 0.44$ .

### 4. Conclusions

The paper presents the problem of evaluating the deformation and strength parameters of Holocene and Eemian organic soils obtained from DMT and SDMT dilatometer tests. Empirical relationships used to evaluate the constrained modulus  $M^{oc}$  for the preconsolidated state and the constrained modulus  $M^{nc}$  for the normally consolidated state, as well as the recompression index  $C_r$  and the compression index  $C_c$  of Holocene peat and gyttja, are presented. The evaluation of undrained shear strength  $\tau_{fu}$  of Holocene peat and gyttja from DMT dilatometer tests based on empirical relationships and the Artificial Neural Network is also shown. The evaluation of undrained shear strength  $\tau_{fu}$ , deformation modulus  $E_{0.1\%}$  and initial shear modulus  $G_0$  of Eemian organic soils from DMT dilatometer tests and SDMT seismic

dilatometer tests is then presented. A comparison between the evaluated and obtained values from oedometer tests and triaxial tests shows a good agreement.

#### References

- J. Hartlén, W. Wolski. Embankments on organic soils. Elsevier, 1996.
- [2] J. M. Duncan, S. G. Wright, T. L. Brandon. Soil strength and slope stability. John Wiley & Sons, 2014.
- [3] W. Wolski, A. Szymanski, J. Mirecki, et al. Two stage-constructed embankments on organic soils. Field and laboratory investigations-Instrumentation-Prediction and observation of behaviour. Statens geotekniska institut, 1988.

[4] W. Wolski, A. Szymanski, Z. Lechowicz, et al. Full-scale failure test on stage-constructed test fill on organic soil. Statens geotekniska institut, 1989.

- [5] M. Mirjalili, S. Kimoto, F. Oka, T. Hattori. Long-term consolidation analysis of a large-scale embankment construction on soft clay deposits using an elasto-viscoplastic model. *Soils and Foundations* 52(1):18–37, 2012. https://doi.org/10.1016/j.sandf.2012.01.010
- [6] C. Zwanenburg, R. Jardine. Laboratory, in situ and full-scale load tests to assess flood embankment stability on peat. *Géotechnique* 65(4):309-326, 2015. https://doi.org/10.1680/geot.14.P.257
- [7] Z. Lechowicz, A. Szymanski. Creep behaviour of organic soils. Annals of Warsaw Agricultural University Land Reclamation 24:99–106, 1988.
- [8] R. Larsson. Behaviour of organic clay and gyttja. Rapport-Statens geotekniska institut 38, 1990.
- [9] Z. Lechowicz. An evaluation of the increase in shear strength of organic soils. In Advances in Understanding and Modelling The Mechanical Behaviour of Peat: Proceedings of the International Workshop, 16-18 June 1993, Delft, Netherlands, pp. 167–179 1994.

[10] J. Desrues, R. Chambon, M. Mokni, F. Mazerolle. Void ratio evolution inside shear bands in triaxial sand specimens studied by computed tomography. *Géotechnique* 46(3):529–546, 1996. https://doi.org/10.1680/geot.1996.46.1.1

- J. Ching, K.-K. Phoon. Multivariate distribution for undrained shear strengths under various test procedures. *Canadian Geotechnical Journal* 50(9):907–923, 2013. https://doi.org/10.1139/cgj-2013-0002
- [12] A. Madaschi, A. Gajo. One-dimensional response of peaty soils subjected to a wide range of oedometric conditions. *Géotechnique* 65(4):274-286, 2015. https://doi.org/10.1680/geot.14.P.144
- M. P. Acharya, M. T. Hendry, C. D. Martin. Creep behaviour of intact and remoulded fibrous peat. Acta Geotechnica 13:399–417, 2018. https://doi.org/10.1007/s11440-017-0545-1

- [14] G. Grimstad, S. A. Degago, S. Nordal, M. Karstunen. Modeling creep and rate effects in structured anisotropic soft clays. Acta Geotechnica 5:69–81, 2010. https://doi.org/10.1007/s11440-010-0119-y
- [15] M. Karstunen, Z.-Y. Yin. Modelling time-dependent behaviour of murro test embankment. *Géotechnique* 60(10):735–749, 2010.

https://doi.org/10.1680/geot.8.P.027

[16] Z.-Y. Yin, M. Karstunen. Modelling strain-rate-dependency of natural soft clays combined with anisotropy and destructuration. *Acta Mechanica Solida Sinica* 24(3):216–230, 2011. https://doi.org/10.1016/S0894-9166(11)60023-2

- [17] Z.-Y. Yin, Q. Xu, C. Yu. Elastic-viscoplastic modeling for natural soft clays considering nonlinear creep. *International Journal of Geomechanics* 15(5):A6014001, 2015. https: //doi.org/10.1061/(ASCE)GM.1943-5622.0000284
- [18] N. Sivasithamparam, M. Karstunen, P. Bonnier. Modelling creep behaviour of anisotropic soft soils. *Computers and Geotechnics* 69:46–57, 2015. https://doi.org/10.1016/j.compgeo.2015.04.015
- [19] Z. Lechowicz, S. Rabarijoely. Evaluation of organic subsoil settlement from dilatometer test. In *Problematic* soils, pp. 115–118. 1998.
- [20] S. Marchetti. In situ tests by flat dilatometer. Journal of the geotechnical engineering division 106(3):299-321, 1980. https://doi.org/10.1061/AJGEB6.0000934
- [21] S. Marchetti, P. Monaco, G. Totani, M. Calabrese. The flat dilatometer test (dmt) in soil investigations - A report by the ISSMGE Committee TC16. In Proceedings of the International Conference on In situ Measurement of Soil Properties and Case Histories, Bali, Indonesia, p. 41. 2001.
- [22] Z. Lechowicz. Undrained shear strength of organic soils from dilatometer test. Annals of Warsaw Agricultural University Land Reclamation 28:85–96, 1997.
- [23] Z. Lechowicz, S. Rabarijoely. Use of dilatometer test in evaluation of organic subsoil strengthening. In Proceedings of the Conference on Recent Advances in Soft Soil Engineering, vol. 1, pp. 185–196. 1997.
- [24] Z. Lechowicz, M. Fukue, S. Rabarijoely, M. J. Sulewska. Evaluation of the undrained shear strength of organic soils from a dilatometer test using artificial neural networks. *Applied Sciences* 8(8):1395, 2018. https://doi.org/10.3390/app8081395
- [25] S. Rabarijoely. The use of dilatometer test for evaluation of organic soil parameters [in Polish: Wykorzystanie badań dylatometrycznych w wyznaczeniu parametrów gruntów organicznych obciążonych nasypem].
  Ph.D. thesis, Warsaw Agricultural University-SGGW, Land Reclamation Warszawa, Poland, 2000.
- [26] Z. Lechowicz, M. Bajda, S. Rabarijoely, G. Wrzesiński. Use of SDMT for the evaluation of the geotechnical parameters of organic soils. In: CPTU and DMT in soft clays and organic soils by Z Mlynarek & J Wierzbicki, Poznań, Wydawnictwo Exemplum pp. 107–118, 2014.