Stock Code: 5515



CHIEN KUO CONSTRUCTION CO., LTD.

Annual Report 2021

Notice to readers

This English-version annual report is a summary translation of the Chinese version and is not an official document of the shareholders' meeting. If there is any discrepancy between the English and Chinese versions, the Chinese version shall prevail.

Taiwan Stock Exchange Market Observation Post System: http://mops.twse.com.tw
Chien Kuo Construction Co. Ltd. 2021 Annual Report is available at: http://www.ckgroup.com

Printed on April 23, 2022

Spokesperson

Name: Pai-tso SUN

Title: Chief Financial Officer

Tel: 886-2-27849730

E-mail: spokesman@ckgroup.com.tw

Deputy Spokesperson

Name: Ssu-chia KUNG

Title: Assistant General Manager, Finance Department

Tel: 886-2-27849730

E-mail: spokesman@ckgroup.com.tw

Headquarters, Branches and Plant

Headquarters

Address: 20F, No. 67, Sec. 2, Dunhua S. Rd., Da'an District, Taipei City 106, Taiwan

Tel: 886-2-27849730

Stock Transfer Agent

Yuanta Securities

Address: B1. B2, No. 210, Sec. 3, Chengde Rd., Datong Dist., Taipei City 103, Taiwan

Tel: 886-2-25865859

Website: www.yuanta.com.tw

Auditors

Deloitte & Touche

Auditors: Li-Chun Chang, Wen-chin LIN

Address: 20F, No. 100, Songren Rd., Xinyi Dist., Taipei, 11073, Taiwan

Tel.: 886-2-27259988

Website: www.deloitte.com.tw

Overseas Securities Exchange

None

Corporate Website

http://www.ckgroup.com.tw

~ Table of Contents~

-	Letter to Shareholders Company Profile								
Chapter 2.	ompany Profile								
I.	Date of Incorporation								
II.	Company History								
Chapter 3.	Corporate Governance Report								
I.	Organization								
II.									
	Assistant Managers, and Heads of Departments and Branches								
III	. Remuneration to Directors, General Managers, and Vice General Managers in								
TX 7	the Most Recent Year								
IV	1								
V.									
VI	1								
VI	I. The Company's Chairman, General Manager, or Managers of Finance or Accounting Who Have Worked in the Firm of the CPA(s) or Its Affiliates within the Latest Fiscal Years								
VI	II. Changes in Transfer or Pledge of Shares Made by Directors, Managers, and								
	Major Shareholders Holding More Than Ten Percent (10%) of the Company's								
	Shares in 2021 and up to the Issuance Date of the Annual Report								
IX	•								
X.	1 1 3								
11.	Investee by the Company, Directors, and Managers of the Company, and the								
	Entity Directly or Indirectly Controlled by the Company								
Chapter 4.	Funding Status 7								
I.	Capital and Shares								
II.	Issuance of Corporate Bonds								
III.	1								
IV									
V.									
V. VI									
VI	1 2								
	(M&A) and Acquisition of Other Company's Shares								
	II. Implementation of the Capital Utilization Plan								
-	Operational Highlights 80								
I.	Business Contents								
II.	Market, Production and Sales								
III	. Number of Employees Employed for the Two Most Recent Fiscal Years and the Current Fiscal Year Up to the Date of Publication of the Annual Report 99								
IV	<u>.</u>								
V.	<u> </u>								
VI VI									
VI	, c								
	Financial Highlights 105								
Chapter 6. I.	Condensed Balance Sheet and Income Statement for the Last Five Fiscal Years 105								
II.	Financial Analysis for the Last Five Fiscal Years								
III	1								
IV									
V.	Audited and Certified by a CPA								
VI	· · · · · · · · · · · · · · · · · · ·								
	11.								

	the Annual Report, and the Effects on the Company's Financial Position	
Chapter 7.	Review and Analysis of Financial Position and Financial Performance, and Risk	
]	Matters	114
I.	Financial Position	114
II.	Financial Performance	114
III.	Cash Flow	115
IV.	Major Capital Expenditures in the Most Recent Fiscal Year and Their Effects	
	on the Company's Finance and Business	116
V.	Reinvestment Policy for the Most Recent Fiscal Year, the Main Reasons for the	
	Profits/Losses Generated Thereby, the Plan for Improving Re-investment	
	Profitability, and Investment Plans for the Coming Fiscal Year	116
VI.	· · · · · · · · · · · · · · · · · · ·	
	the Current Fiscal Year Up to the Publication Date of the Annual Report	117
VII	•	125
Chapter 8.	Special Items	126
I.	Information on Associates	126
II.	Private Placement of Marketable Securities in the Most Recent Fiscal Year and	
	the Current Fiscal Year Up to the Publication Date of the Annual Report	129
III.	Holding or Disposal of the Company's Shares by Subsidiaries in the Most	
	Recent Fiscal Year and the Current Fiscal Year Up to the Publication Date of	
	the Annual Report	129
IV.	<u>*</u>	129
V.	Occurrence of Matters Having Material Impact on Shareholders' Equity or the	
	Company's Securities Price as Prescribed in Article 36, Paragraph 2,	
	Subparagraph 2 of the Securities and Exchange Act in the Most Recent Fiscal	
	Year and the Current Fiscal Year up to the Publication Date of the Annual	
	Report	129
Appendices	1	
I.	Annual Consolidated Financial Report in the Most Recent Year	130
II.	Annual Parent Company only Financial Report in the Most Recent Year	213

Chapter 1. Letter to Shareholders

Ladies and gentlemen:

Chien Kuo Construction Co., Ltd.has been expanding its business by increasing non-residential products and balancing the ratio of residential, commercial office and public construction businesses. In 2021, the revenue declines slightly due to the high volume of construction in 2020, but the Company's commitment to product diversification resulted in a significant increase in overall gross margin in 2021. Due to changes in the industrial environment in mainland China, we have been withdrawing from the business in recent years, and continued to recall funds from mainland China in 2021.

In recent years, the construction industry has been experiencing a vibrant boom, and the residential market has been boosted by the emergence of the capital market, which has boosted the momentum of real estate developers to push their projects. In the factory and commercial office market, due to the ongoing U.S.-China trade war and the restructuring of the global supply chain, driving Taiwanese manufacturers to invest in Taiwan, and the overall factory and commercial office market is very active. In the public construction sector, the overall demand grew steadily and the Company's business development was fruitful in 2021, with the annual contracted amount reaching NT\$11 billion. We secured two social housing turnkey projects, two factory office projects and one residential project, and the total amount of unfinished contracts reached NT\$32.7 billion by the end of 2021.

The Company's 2022 annual consolidated revenue was NT\$5.33 billion, an decrease of 21% over 2020. The net profit attributable to shareholders of the Company was NT\$410 million, an increase of 8% over 2020, and net income per share after tax was \$1.57.. Net cash inflow from operating activities reached NT\$580 million in 2021. The following is a summary report of the Company's 2021 consolidated business results:

(I) Operational Highlight

Unit: NT\$ Thousands

		Οπι. ττι φ	Thousands
Item	2021	2020	Growth
Operating revenue	5,326,431	6,762,818	-21%
Operating costs	4,702,057	6,250,304	-25%
Gross profit	624,374	512,514	22%
Operating expenses	338,354	290,643	16%
Net operating income (loss)	286,020	221,871	29%
Non-operating income and expense	259,686	161,941	60%
Profit before tax of continuing operations	545,706	383,812	42%
Net income from continuing operations	405,150	301,975	34%
Profit from discontinued operations	-	72,769	-100%
Net income	405,150	374,744	8%
Net income attributable to non-controlling interest	-	839	-100%
Net income attributable to shareholders of the Company	405,150	373,905	8%

(II) Cash Flows and Profitability Analysis

. Cash Flows Unit: NT\$ Thousands

1, Cubil 110 // D	
Item	Amount
Net cash provided by operating activities	576,389
Net cash outflow from the investing activities	(218,314)
Net cash outflow from the financing activities	(507,129)
Effect of exchange rate changes on cash and cash equivalents	(15,990)
Cash reduction in current period	(165,044)
Cash amount - beginning of the year	2,618,337
Cash amount - end of the year	2,453,293

2. Profitability Analysis

	2021			
Return on assets	4.8%			
Return on equity	8.9%			
Datic of maid in comital	Operating profit	11.1%		
Ratio of paid-in capital	Net profit before tax	21.2%		
Net profit margin	7.6%			
Earnings per share (NT\$)		1.57		

Bound by the core value of "Integrity, Optimization, Well-being, and Harmony," Chien Kuo Construction expects itself to be the "New Generation of Construction Teams That Is Technology-based, Social-cared, and Humanistic-aesthetics-oriented." Since 2021, the construction price index has risen by 11%, the largest increase in 13 years, but the Company remains committed to profit growth. Looking ahead to 2022, in response to fluctuating raw material prices and high construction costs, Chien Kuo Construction Co., Ltd. will continue to focus on project automation, quality optimization and project management information services with its construction experience and emerging technologies, and will continue to maintain a balance of residential, factory office and public construction to diversify its products and make its operations more stable. Despite the challenges of the external environment, the Company has made various internal responses and preparations, and the profit has shown positive growth in the past year. We will continue to revise our strategy subject to the changes in the environment and spare no effort in creating the Company's value and shareholders' interests.

Last but not least, may all shareholders

Peaceful and joyful

Chairman: Chang-shiou Wu

Chapter 2. Company Profile

I. Date of Incorporation: November 21, 1960

II. Company History

11.	Company 1	
	Time	Overview
	1931	Mr. CHEN Huo-sheng, the founder, established He-fa Trade Company, a civil
	1931	engineering firm and predecessor of Chien Kuo Construction.
	1946	Reorganized as Chien Kuo Construction Contractor under the leadership of Mr. CHEN
	1940	Chin-Tsao
	1040	Contracted with Taiwan Cement for gravel mining in Taiwan, the start of CK's gravel
	1949	mining business
		Chien Kuo Construction Contractor obtained the qualification of Grade A construction
	1960	company and was renamed "Chien Kuo Construction Co. Ltd., with Mr. CHEN Chin-
		Tsao as the founding chairman.
	1962	Contracted for the Shimen Reservoir Water Works project.
		Undertook construction of tail race of Qingshan Dam of Taipower and expanded its
	1965	business to include the various tunnel construction projects of Zengwun Reservoir,
		becoming a renowned construction company for its tunnel construction.
	10.67	Chairman CHEN Jin-zao designated one of the "Top 10 Outstanding Construction
	1967	Industry Entrepreneurs" at the inaugural wards.
	1971	Mr. CHEN Jung-hui became the chairman.
		1. Contracted for the construction the tail race and surge chamber of Qingshan Power
		Plant.
	1973	2. Chien Kuo Construction received a Medal in Civil Engineering at the 12th
		International Federation of Asian & Western Pacific Contractors Association
	10-1	Contracted for the tunnel construction for the North-Link Railway, one of the
	1974	government's Ten Major Infrastructure Projects
	1976	Mr. TSAI Ming-shou became the third chairman.
		Launched the limestone mining business in Ho-Ping Mine Ground of Taiwan Cement
	1980	Corporation, becoming the first professional mining company to enter the mine ground.
	1988	Mr. CHEN Chi-te became the fourth chairman.
	1993	Paid-in-capital amounted to NT\$310 million and staged the initial public offering.
	1775	1. Contracted for the structure construction of new plants of UTAC-Taiwan in Hsinchu
		Science Park, the first such performance in high-tech plant construction.
	1995	2. Established Shanghai Chien Kuo Concrete Co., Ltd. and entered the pre-mix concrete
		market in China.
	1999	Officially listed as an OTC stock trade on TPEx.
		Established Fast Dragon International Electrical Engineering Co., Ltd. to integrate
	2001	mechanical and electrical engineering
	2003	Listed from TPEx to TWSE.
	2005	Received Merit of Excellence in Construction from the Chinese Institute of Engineers
		Won the first place prize in the Golden Lion Award in the National Goldern Award for
	2008	Architecture
		Contracted for construction of the "Shanghua Renai Building", the first urban renewal
	2009	project managed by owners of the same buildings in Taipei City.
		1. Contracted for construction of the main structure of National Kaohsiung Center for the
		Arts (Weiwuying)
		2. Received Merit of Excellence, Best Management and Best Design at the Taipei City
	2010	2. Received Ment of Excenence, Best Management and Best Design at the Taiper City 2nd Fence Greening Contest.
		3. Honored at the 10th Arts and Business Award awarded by Council for Cultural Affairs
		of the Executive Yuan.
		Contracted for the interior utility and air conditioning engineering of National Kaohsiung
	2011	Center for the Arts (Weiwuying)
		Center for the Arts (welwaying)

Time	Overview
2015	 Received the Excellence Award at 2014 Taipei City Corporate Volunteering Award Contracted for the construction of "Defu Ruiguang" and "Lè Architecture" and won the Excellent Unit Award at the "Construction Site - 7S Cleanliness Contest" held by Taipei City. Contracted for the construction of Cathay Diamond Building and won the Excellent
2016	Unit Award at the 2014 MOL Occupational Safety and Health Unit Award. 1. Received three awards including Excellent Unit Award/Excellent Personnel Award/Innovative Occupational Safety Award at the Taipei City 2015 Labor Safety Award 2. Received Occupational Safety Model Award at the MOL 2015 Promotion of Occupational Safety and Health Award 3. Received Golden Stone Award and Golden Stone Grand Award at the 24th Chinese Golden Stone Award for Architecture regarding construction quality
2017	 Received the Performance Award at the 2016 MOL Promotion of Occupational Safety and Health Award and Extraordinary Contribution Award and Distinctive Personnel Award at the 2016 Taipei City Labor Safety Award. Received the Award for Respect and Keenness Toward Jobs at the 2016 New Taipei City Labor Safety Award. The construction of the "Fulong Xikou" project won the Excellent Unit Award at the 2016 MOL Promotion of Occupational Safety and Health Award and the grand awards of Excellent Unit Award/Innovative Occupational Safety Award at the 2016 Taipei City Labor Safety Award. The construction of "Defu Ruiguang" was awarded the Award for Outstanding Selfmanagement of Construction Site at the 2016 Labor Safety Award. The construction of the "Pinyang Xinzhuang" project won the Excellent Unit Award at the 2016 MOL Promotion of Occupational Safety and Health Award and the Excellent Unit Award at the 2016 New Taipei City Labor Safety Award. The construction of the "Cathay Minsheng" project was awarded the Excellent Unit Award for 2016 awarded by Kaohsiung City Labor Bureau.
2018	 Mr. Chang-shiou WU, the corporate representative of Chien Hui Investment Co., Ltd., appointed as the Chairman. The construction of the "Fubon Hotel" was awarded two awards, namely, the National Excellent Unit Award by the Ministry of Labor of the Executive Yuan and the Excellent Promotion Unit Award at the Taipei City Labor Safety Award. The construction of the "Pinyang Xinzhuang" project won two awards, namely, the National Excellent Unit Award by the Ministry of Labor of the Executive Yuan and the Excellent Unit Award at the New Taipei City Labor Safety Award. The construction of the "Zhonglu No. 2" social housing project was awarded the MOL Golden Safety Award for Public Construction. The construction of the "Fubon Infinite" project was awarded the Excellent Construction Site for 2018 by the Kaohsiung Environmental Protection Bureau. The construction of the "Ruiguang Public House" social housing project won the Excellent Unit Award for Implementation at the Taipei City Labor Safety Award.
2019	 The construction of the "Zhonglu No. 2" social housing project won two awards, namely, the MOL Golden Safety Award for Public Construction and the Taoyuan City Public Construction Golden Award. The construction of the "Ruiguang Public House" social housing project won two awards, namely, the MOL Golden Safety Award for Public Construction and the Excellent Unit Award for Implementation at the Taipei City Labor Safety Award. The construction of the "Pinyang Xinzhuang" project won two awards, namely, the National Five-Star Award by the Ministry of Labor of the Executive Yuan and the Excellent Unit Award at the New Taipei City Labor Safety Award. The construction of the "Fubon Infinite" project was awarded the Excellent Construction Site for 2019 by the Kaohsiung Environmental Protection Bureau.

Time	Overview
2020	 The construction of the "Ruiguang Public House" social housing project won two awards, namely, the MOL Golden Safety Award for Public Construction and the Taipei City Public Construction Excellence Award. The construction of the "Fubon Hotel" was awarded two awards, namely, 2019 National Excellent Unit 5-Stars Award by the Ministry of Labor of the Executive Yuan and the Excellent Promotion Unit Award at the Taipei City Labor Safety Award. The Company was awarded the 2019 Excellent Job Security Card by the Taipei City Labor Bureau. The construction of "Tucheng Youth House" won the 2019 Excellent Public Works Award of New Taipei City Labor Inspection Office, the 2019 Excellent Occupational Safety and Health Unit of the Ministry of Labor, Executive Yuan, and the 2020 Excellent Construction Golden Safety Award. The construction of the "Pinyang Xinzhuang"t was awarded the 2020 olden Safety Award by the Ministry of Labor.
2021	The construction of the "Fuxing Public Housing" was awarded two awards, namely, 2020 National Excellent Unit Award by the Ministry of Labor of the Executive Yuan and the Excellent Promotion Unit Award 2020 at the Taipei City Labor Safety Unit Award.

Chapter 3. **Corporate Governance Report**

Organization I.

Organizational Structure Remuneration Board of Directors Committee Audit Committee Auditing Office Chairman Chairman Office General Manager Electrical Finance & Construction Investment Engineering Accounting Dept. Business Business Services Migration Management
Division Turnkey Project Dept. **Construction Projects** Project Management Office Human Resources
Dept. Legal Affairs Office Procurement Dept. **Business Division** Quality Assurance Dept. Aluminum Mold Business Technology Dept. Planning Dept. Q.H.S Dept.

(II) Major Business of the Major Departments

Department Name	Business
Chairman Office	 Supervise and verify the operational performance of the Group and its various business segments. Design and implement the business strategy of the Group and its various business segments. Execute Board resolutions. Maintain investor relations. Design and implement environmental protection, sustainable development, corporate social responsibility and governance (ESG), define corporate identity (CI), and maintain corporate image.
Construction Business	 Contract for and construction of residential buildings, factory, technology buildings, office buildings, medical facilities, large-scale industrial/commercial wholesale/shopping development projects. Construction project management services. Promote R&D works regarding new construction technology. Architecture design; plan and implement the construction operation on a turnkey basis.
Mechanical and Electrical Engineering Business	 Planning, design and execution of standardized operations in electrical and mechanical engineering. Establishing electrical and mechanical standard operation specification and analysis review. Establishment of self-organized itemization and subcontract management. Control electric and mechanical quality and progress, test electric and mechanical system and review. Development and promotion of new technologies in electrical and mechanical engineering. Mechanical and electrical engineering in turnkey project planning and implementation.
Investment Business	 Responsible for managing and utilizing the Company's capital to invest in domestic and foreign fixed income, equity and derivative instruments to achieve the best return on capital. New business development, investment, merger and acquisition feasibility analysis, execution and operation management. Real estate market research and study, land development strategy proposal and investment analysis and estimation, development project report and contract related documents review.
Human Resource Dep.	 The establishment of human resources system, addition and supplementation of human power, education training and development, salary and wages, assessment and promotion, registration, editing and documentation of the Company's personnel information. Launch projects to promote the Company's vision and strategy - key performance evaluation, incentive rewards, occupational competence evaluation. Establish a labor-management communication platform to maintain good labor-management relations, promote labor-management harmony and achieve a win-win situation for both parties. Proactively promote professional educational training (BIM, P6, standard drawing management), cooperate with the government to improve labors' expertise and major, and participate in the talent promotion programs organized by the Workforce Development Agency, Ministry of Labor. Other personnel administration.

Department Name	Business
Finance & Accounting Dept.	 Accounting works and preparation of financial statements, planning and treatment of taxation. Prepare, execute and review the annual budget. Fund planning and raising, daily financial operations, post-investment tracking management and other services. Assist the business units in the feasibility assessment of new business development, return on investment and use of funds. Plan and implement the strategic development of enterprise-wide hardware and software. Plan and implement relevant information security safeguards. Build an ERP system and other services that are needed for future business development.

II. Information on Directors, General Managers, Deputy General Managers, Assistant Managers, and Heads of Departments and Branches

(I) Board of Directors

1.Directors Information

Date of	Book	Closure:	Anril	23	202

Title	Nationality or Place of Registration	Name	Gender Age	Date Elected (Inaugurated)	Tenure (Year)	Date First Elected	Shareholding when Elected Shareholding			Current Shareholding Shareholding		Chambaldina		reholding by ee Arrangement Shareholding	Experience (Education)	Positions Currently Held with the Company or Other Companies	Superv or w	isors whithin two	hip	Remark Note
							Shares	Ratio	Shares	Ratio	Shares	Ratio	Shares	Ratio			Title	Name	Relationship	
Chairma	Republic of China (R.O.C.)	Chien Hwei Investment Co., Ltd. Representative: Chang-shiou WU	Male 61~65	2021.07.22	3	2012.06.18	46,011,532 240,000		46,011,532 240,000	17.87% 0.09%	0 1,600	0.00% 0.00%	0	0.00% 0.00%	PhD. Civil Engineering & Engineering Mechanics, University of Arizona (USA)	Chairman (corporate representative) of Fast Dragon International Electrical Engineering Co., Ltd. Director (corporate representative) of Golden Canyon Venture Capital Investment Co., Ltd. Director (corporate representative), Golden Canyon II Venture Capital Investment Co., Ltd. Director of Silver Shadow Holdings Co., Ltd. Director of Golden Canyon Co., Ltd. Director of Chien Kuo Asia Co., Ltd. Director of Yangzhou Chien Yung Concrete Co., Ltd.	-	-	-	-

Title	Nationality or Place of Registration	Name	Gender Age	Date Elected (Inaugurated)	Tenure (Year)	Date First Elected	Shareholding Shares	swhen Elected Shareholding	Current Sh	areholding Shareholding Ratio	Spouse Sharel Shares	& Minor nolding Shareholding Ratio		reholding by ee Arrangement Shareholding Ratio	Experience (Education)	Positions Currently Held with the Company or Other Companies	Superv	isors who ithin two kinsh	o are spouses degrees of ip Relationship	Remark Note
Vice Chairperson	Republic of China: (R.O.C.)	Chi-te CHEN	Male 61-65	2021.07.22	3	1988.04.27	18,844,139	7.32%	18,844,139	7.32%	2,101,672	0.82%	0	0.00%	Santa Clara, (USA)	Director (corporate representative) of Taiwan Cement Corporation Chairman (corporate representative) of Chia Hsin Property Management and Development Director of Chia Hsin Cement Corporation Chairman of Chien Hwei Investment Co., Ltd. Chairman of Deqing Investment Co., Ltd. Chairman of Deqing Investment Co., Ltd. Chairman (corporate representative) of Rock Publishing International Chairman (corporate representative) of Chien Kuo Development Chairman (corporate representative) of Golden Canyon Venture Capital Investment Co., Ltd. Chairman (corporate representative), Golden Canyon II Venture Capital Investment Co., Ltd. Director (corporate representative) of Golden Canyon International Electrical Engineering Co., Ltd. Director (corporate representative) of China Real Estate Management Co., Ltd. Director of Silver Shadow Holdings Co., Ltd. Director of Silver Shadow Holdings Co., Ltd. Director of Chien Kuo Asia Co., Ltd. Director of Chien Kuo Asia Co., Ltd. Chairman of Chien Huei Cultural & Educational Foundation Chairman of Chien Kuo Foundation for Arts and Culture	-	-		

Title	Nationality or Place of Registration	Name	Gender Age	Date Elected (Inaugurated)	Tenure (Year)	Date First Elected	Shareholding	when Elected	Current Sh		Spouse of Shareh	olding	Nomin	reholding by ee Arrangement	Experience (Education)	Positions Currently Held with the Company or Other Companies	Superv	isors wh	Directors or no are spouses to degrees of hip	Remark Note
	Registration						Shares	Shareholding Ratio	Shares	Shareholding Ratio	Shares	Shareholding Ratio	Shares	Shareholding Ratio		Other Companies	Title	Name	Relationship	,
Director	Republic of China (R.O.C.)	Pang-yen YANG	Male 61~65	2021.07.22	3	2006.06.15	1,393,166	0.54%	1,393,166	0.54%	0	0.00%	0		Master of Instrument Engineering, University of California (USA)	Chairman of Huacheng Capital Co., Ltd. Director of Lian Chang Electronic Enterprise Co., Ltd. Director of Chien Kuo Foundation For Arts And Culture Chairman (corporate representative) of Huicheng Capital Co., Ltd. Director of YoungTek Electronics Corp. Chairman of Ding Bang International Co., Ltd. Director (corporate representative) of eEver Technology Inc. Chairman (corporate representative), Starlight Display Corporation.	-	-	-	
Director	Republic of China (R.O.C.)	Chien Siang Investment Co., Ltd. Representative: Jui-hsing TSAI	Male 36~40	2021.07.22	3	2015.06.22	578,400 440,216	0.22% 0.17%	578,400 440,216	0.22% 0.17%	0	0.00% 0.00%	0	0.00% 0.00%	CD A DILIC DECICAL	Chairman of Jianxin Construction Co., Ltd. Chairman of Jianxiang Development Co., Ltd. Director of Chien Siang Investment Co., Ltd. Supervisor of Jianxiang Construction Co., Ltd.	-	-	-	

Title	Nationality or Place of Registration	Name	Gender Age	Date Elected (Inaugurated)	Tenure (Year)	Date First Elected		when Elected	Current Sh	areholding Shareholding	Spouse & Shareh		Nomin	reholding by the Arrangement	Experience (Education)	Positions Currently Held with the Company or Other Companies	Superv or w	visors wh ithin two kinsl	1	Remark Note
Director	Republic of China (R.O.C.)	Tzu-chiang YANG	Male 66~70	2021.07.22	3	2012.06.18	Shares 0	Ratio 0.00%	Shares 0	Ratio 0.00%	Shares 48	Ratio 0.00%	0 0	Ratio	PHD. Business Management, National Chengchi University MBA, University of Illinois at Urbana- Champaign, USA	Chairman (corporate representative) of Huihong Consulting Co., Ltd. Director (corporate representative) of Huiyang Venture Capital Co., Ltd. Director, Huacheng Capital Co., Ltd. General Manager of Huiyang Venture Capital Co., Ltd. Director of Asustek Computer Co., Ltd. Director of Airiti Inc. Director of Airiti Inc. Director of Hongyang Health Care Co., Ltd. Director of Pegatron Corporation Director of TTY Biopharm Company Limited Director, Huicheng Capital Co., Ltd. Associate Professor of Department of Business Administration, National Chengchi University Director of Financial Literacy & Education Association	Title	Name -	Relationship	
Director	Republic of China (R.O.C.)	Chien Hwei Investment Co., Ltd. Representative: Pai-tso SUN	Male 61~65	2021.07.22	3	2012.06.18	46,011,532 0	17.87% 0.00%	46,011,532 0	17.87% 0.00%	0 0	0.00% 0.00%	0	0.000/	Master of Business Administration, National Chengchi University	CFO of Chien Kuo Construction Co. Ltd. General Manager of Chien Kuo Development Director (corporate representative) of Fast Dragon International Electrical Engineering Co., Ltd. Director (corporate representative) of Golden Canyon Venture Capital Investment Co., Ltd. Director (corporate representative), Golden Canyon II Venture Capital Investment Co., Ltd. Director of Silver Shadow Holdings Co., Ltd. Director of Golden Canyon Co., Ltd. Director of Chien Kuo Asia Co., Ltd. Director of Chien Kuo Asia Co., Ltd. Director of Chien Ya (Shanghai) Information Technology Co., Ltd.	-	-	-	

Title	Nationality or Place of Registration	Name	Gender Age	Date Elected (Inaugurated)	Tenure (Year)	Date First Elected	Shareholding	when Elected Shareholding		Shareholding	Spouse Sharel	& Minor holding		areholding by nee Arrangement	Experience (Education)	Positions Currently Held with the Company or Other Companies	Superv	isors whithin two kins	Directors or to are spouses degrees of hip	Remark Note
Director	Republic of China (R.O.C.)	Chung CHENG	Male 61~65	2021.07.22	3	2003.05.02	0	Ratio 0.00%	0	0.00%	0	0.00%	0	Ratio 0.00%	Master in Electrical and Computer Engineering, University of California (USA) MBA, Santa Clara University (USA)	Director of China Real Estate Management Chairman (corporate representative) of China Development Asset Management Co., Ltd. General Manager of Kang Ning Life Co., Ltd. Director of Keyware Electronics Co., Ltd. Director (corporate representative) of VIVASOLIS Biotechnology Co., Ltd.		-	-	
Director	Republic of China (R.O.C.)	Chu-hsin LEE	Male 61~65	2021.07.22	3	2009.06.16	0	0.00%	0	0.00%	0	0.00%	0	0.00%	Bachelor of Electrical Engineering, National Chiao Tung University	Qbic Technology Co., Ltd. Independent Director	-	-	-	
Director	Republic of China (R.O.C.)	Yu-jui CHNAG	Male 41~45	2021.07.22	3	2009.06.16	1,209,804	0.47%	1,209,804	0.47%	0	0.00%	0	0.00%	M.B.A., National Dong Hwa University	Deputy General Manager, Chuen Tung Shareholder Service Co., Ltd. Director Junyue Co., Ltd. Director, Hungtung Co., Ltd.	-	-	-	
Director	Republic of China (R.O.C.)	Chi-hsin CHEN	Male 51~55	2021.07.22	3	2016.06.21	1,530,316	0.59%	1,440,316	0.56%	358	0.00%	0	0.00%	Kaohsiung Commercial and Industrial Vocational High School	Business Manager, Headway Group	-	-	-	

Title	Nationality or Place of	Name	Gender Age	Date Elected (Inaugurated)	Tenure (Year)	Date First Elected	Shareholding	g when Elected	Current Sh	nareholding		& Minor nolding		reholding by ee Arrangement	Experience (Education)	Positions Currently Held with the Company or Other Companies	Superv	isors wh	Directors or no are spouses o degrees of hip	Remark Note
	Registration						Shares	Shareholding	Shares	Shareholding	Shares	Shareholding	Shares	Shareholding		Other Companies	Title	Name	Relationship]
Independent Director	Republic of China (R.O.C.)	Chin-pao TSAI	Male 66–70	2021.07.22	3	2018.06.29	0	0.00%	0	0.00%	0	0.00%	0	Ratio 0.00%	M.S. in Accounting, National Chengchi University M.A., Graduate School of Law, National Chengchi University	Independent Director of ECOVE Environment Corporation Independent Director of Sunny Friend Environmental Technology Co., Ltd. Independent Director of TANVEX BIO PHARMA, INC. Adjunct Associate Professor, Department of Accounting, National Chengchi University Director of TIC Group Chairman (corporate representative) of Jiaguang Development Industrial Co., Ltd. Chairman (corporate representative) of Wonshida Development Industrial Co., Ltd. Director (corporate representative) of TransGlobe Life Insurance Inc. Chairman (corporate representative) of Orient Golf Co., Ltd. Director (corporate representative) of TransGlobe Life Insurance Inc. Chairman (corporate representative) of FCB Leasing Director (corporate representative) of FCB Leasing Director (corporate representative) of FCB Leasing Director (corporate representative) of FCB International Leasing, Ltd.	-	-	-	
Independent Director	Republic of China (R.O.C.)	Chen-yu FENG	Male 61~65	2021.07.22	3	2018.06.29	0	0.00%	0	0.00%	0	0.00%	0	0.00%	J.D., Cornell University (USA)	Joint Professor of the Department of Law of NCCU and NCCU Graduate Institute of Technology Innovation & Intellectual Property Management (TIIPM) Independent Director, OBI Pharma, Inc. Independent Director, Eurocharm Holdings Co., Ltd.	-	-	-	
Independent Director	Republic of China (R.O.C.)	Li-hsing I	Male 66~70	2021.07.22	3	2018.06.29	0	0.00%	0	0.00%	0	0.00%	0	0.00%	M.S. in Civil Engineering, University of Texas at Austin(USA)	Responsible person, Citygreat Information Technology Co., Ltd. Adjunct Associate Professor, Department of Business Administration, National Taiwan University of Science and Technology Executive Director, Mahasati Meditation Taiwan Supervisor, Construction Management Association of the Republic of China	-	-	-	

2. Major institutional shareholders

April 23, 2022

Name of Institutional Shareholders	Major institutio	nal shareholders
Name of histitutional Shareholders	Shareholders	Shareholding Ratio (%)
	Chi-te CHEN	89.25%
Chien Hwei Investment Co., Ltd.	Shen-yu PANG	9.64%
	Chen-ching CHEN	1.11%
	Tzu-tsao TSAI	40.00%
Chien Siang Investment Co., Ltd.	Jui-hsing TSAI	33.33%
Cilien Stang investment Co., Ltd.	Jui-chung TSAI	20.00%
	Hsiao-hung CHU	6.67%

3. Directors Information

March 31, 2022

														March 31, 2022
	Professional Qualifications and Experience		Co	mp				th Ii a (N			der	ice	;	
Name		1	2	3							0 1	1	12 C	Number of Other Public Companies in Which the Individual is Concurrently Serving as an Independent Director
Corporate Representative of Chien Hui Investment Co., Ltd.: Chang-shiou WU	Former General Manager of Pei-Fon Co., Ltd., Shanghai Former General Manager of Ruentex Resource Integration Co. Ltd. Former General Manager of Ruentex Engineering& Construction Co. Ltd.			✓	✓	✓	✓		,	′ ,	/ ,	/		0
Chi-te CHEN	Former Chairman, Chien Kuo Construction Co., Ltd.	✓			✓		✓		,	/	/ ,	/	✓	0
Pang-yen YANG	Former Vice Chairman, Chien Kuo Construction Co., Ltd.	✓		√	✓	✓	✓	✓	√ ,	/ v	/ ,	/	✓	0
Tzu-chiang YANG	Former Political Deputy Minister, Ministry of Finance	✓	✓	√	✓	✓	✓	✓	√ ,	/ ,	/ ,	/	✓	0
Corporate Representative of Chien Siang Investment Co., Ltd.: Jui-hsing TSAI	Former Special Assistant, Jianxiang Construction Group	✓	√	√	√		✓	√	~ ,	′ •	/ ,	/		0
Corporate Representative of Chien Hui Investment Co., Ltd.: Pai-tso SUN	Former Executive Deputy General Manager of Hong Pu Real Estate Development Co., Ltd. Former General Manager of Chien Kuo Asia Co., Ltd.			√		✓	✓		,	\ \ \	/ ,	/		0
Chung CHENG	Former Independent Director, Chien Kuo Construction Co., Ltd.	✓	✓	√	✓	✓	✓	✓	~ ,	′ ,	/ ,	/	✓	0
Chu-hsin LEE	Former Independent Director, Chien Kuo Construction Co., Ltd. Former General Manager, Fubon Financial Holding Venture Capital Corporation	✓	✓	· •	✓	✓	✓	✓	√ ,	/ •	/ ,	/	✓	0
Chi-hsin CHEN	Former Supervisor, Chien Kuo Construction Co., Ltd.	✓	✓	√	✓	✓	✓	✓	<u>~</u> ,	′ ,	/ ,	/	✓	0
-	Former Special Assistant, Chien Kuo Construction Co., Ltd. Former Special Assistant, Stock Agency Department of Grand Cathay Securities Corporation	✓	✓	√	✓	✓	✓	√	√ ,	\ \ \ \ \ \ \ \ \ \ \ \ \ \ \ \ \ \ \	/ ,	/	~	0
Chin-pao TSAI (Note 2 and 3)	Former Vice Director of PwC Taiwan	✓	√	√	✓	<	✓	✓	√ <u>,</u>	/	/ ,	/	✓	3
Chen-yu FENG (Note 2)	Former Director of Department of Financial & Economic Law of Chung Yuan Christian University Former Business Lawyer of SRSY Law Firm, USA Former Reporter of Interview Group of Commercial Times	✓	✓	✓	✓	✓	✓	✓	√ ,	′ •	/ ,	/	✓	3

	Professional Qualifications and Experience	•	Coı	np]				th I			end	enc	e	
Criteria		1	2	3	4	5	6	7	8	9	10	11	12	Number of Other Public Companies in Which the Individual is Concurrently Serving as an Independent Director
Li-hsing I (Note 2)	Former Consultant of BES Engineering Corporation Former General Manager, Chien Kuo Construction Co., Ltd. Former General Manager, Ruentex Construction Co., Ltd. Former General Manager, Pinghui Construction Co., Ltd. Former General Manager, Runan Electrical Engineering Co., Ltd. Former General Manager, Lisheng Construction Co., Ltd. Former General Manager, Pengfa Construction Co., Ltd. Former General Manager, Pengfa Construction Co., Ltd. Former Associate Engineer, Deputy Division of RSEA Engineering Corporation	√	✓	✓	√	✓	✓	√	✓	√	√	✓	~	0

Board Diversity and Independence

- (I) Board Diversity: Please refer to III. Corporate Governance Report and IV. Corporate Governance Operations, (III) Corporate Governance Implementation Status, Deviations from "the Corporate Governance Best-Practice Principles for TWSE/TPEx Listed Companies", and the Reasons Therefore, 3. Composition and duties of the Board of Directors of the Annual Report.
- (II) Board Independence:

The Company has 3 directors with employee status, accounting for only 23% of the board members, which is less than one-third of the total number of directors and does not affect the operation and decision making of the Board of Directors, which remains highly independent.

There are 3 independent directors of the Company, accounting for 23% of the total number of directors. The Company has obtained a written statement from each independent director confirming compliance with the independence requirements of the "Regulations Governing Appointment of Independent Directors and Compliance Matters for Public Companies".

None of the Company's directors, independent directors, or directors and independent directors are related to each other by consanguinity or by second degree of kinship, and there is no such situation as provided in Article 26-3, Paragraphs 3 and 4 of the Securities and Exchange Act.

Note 1: Please tick [] the corresponding boxes that apply to the directors or supervisors during the two years prior to being elected or during the term of office.

- (1). Not an employee of the Company or any of its associates.
- (2). Not a director or supervisor of the Company or any of its associates. The same does not apply, however, in cases where the person is an independent director of the Company, its parent company, or any subsidiary, as appointed in accordance with the Act or with the laws of the country of the parent or subsidiary.
- (3). Not a natural-person shareholder who holds shares, together with those held by the person's spouse, minor children, or held by the person under others' names, in an aggregate amount of 1% or more of the total number of outstanding shares of the Company or is ranked in the top 10 in shareholdings.
- (4). Not a spouse, relative within the second degree of kinship, or lineal relative within the third degree of kinship, of a managerial officer as stated in (1) or any of the persons mentioned in (2) and (3).
- (5). Not a director, supervisor, or employee of a corporate shareholder who directly holds more than 5% of the total issued shares of the Company, or a top 5 shareholder, or a director or supervisor representative appointed by the Company in accordance with paragraph 1 or 2, Article 27 of the Company Act (excluding independent directors appointed by both the Company and its parent

- company, subsidiary or subsidiaries under the same parent company pursuant to this regulation or the local regulations).
- (6). Not directors, supervisors or employees of other companies controlled by the same person holding a majority of the company's director seats or voting shares of the company. (However, this restriction shall not apply to independent directors appointed in accordance with the Act or the laws and regulations of the local country by, and concurrently serving as such at, a public company and its parent or subsidiary or a subsidiary of the same parent).
- (7). Not directors (governors), supervisors or employees of other companies or institutions who are the same person or spouse as the chairperson, general manager or person holding an equivalent position of the company. (However, this restriction shall not apply to independent directors appointed in accordance with the Act or the laws and regulations of the local country by, and concurrently serving as such at, a company and its parent or subsidiary or a subsidiary of the same parent).
- (8). Not any director, supervisor, officer, or shareholder holding five percent or more of the shares, of a specified company or institution that has a financial or business relationship with the company(for a particular company or institution holds more than 20%, but not exceed 50%, of the company's issued shares, and the independent directors appointed in accordance with the Act or the laws and regulations of the local country by, and concurrently serving as such at, a public company and its parent or subsidiary or a subsidiary of the same parent, shall not be restricted by this provision.)
- (9). Not any professional individual who, or an owner, partner, director, supervisor, or officer of a sole proprietorship, partnership, company, or institution that, provides auditing services to the company or any affiliate of the company, or that provides commercial, legal, financial, accounting or related services to the company or any affiliate of the company for which the provider in the past 2 years has received cumulative compensation exceeding NT\$500,000, or a spouse thereof. However, members of the special committee on remuneration, public acquisition review, or merger and acquisition who perform their functions and powers in accordance with the provisions of the Securities and Exchange Act or Business Mergers and Acquisitions Act and other relevant regulations shall not be subject to this provision.
- (10). Not a spouse or a relative within the second degree of kinship of other directors.
- (11). Not having any of the circumstances as set forth in the subparagraphs of Article 30 of the Company Act.
- (12). Not elected in the capacity of the government, a juristic person, or a representative thereof, as provided in Article 27 of the Company Act.
- Note 2: Chin-pao TSAI, Chen-yu FENG and Li-hsing I, all of whom are independent directors of the Company, are "None" of the following:
 - (1). He/She, his/her spouse, his/her second degree relative or other relatives are directors, supervisors or employees of the Company or other related companies.
 - (2). The Company's shares are held by him/she, his/her spouse, his/her second degree of kinship, etc. (or by using the names of others).
 - (3). Serve as a director, supervisor or employee who has a specific relationship with the Company (refer to Article 3, Paragraph 1, Sub-paragraphs 5~8 of the Regulations Governing Appointment of Independent Directors and Compliance Matters for Public Companies).
 - (4). Received compensation for business, legal, financial, and accounting services from the Company or its affiliates in the last 2 years.
- Note 3: Chin-pao TSAI, an independent director, has accounting expertise and is a certified public accountant in the Republic of China. He is the Former Vice Director of PwC Taiwan

(II) Information on the General Manager, Assistant General Managers, Deputy Assistant General Managers, and the Supervisors of Departments and Branches

Date of Book Closure: April 23, 2022

Title	Nationality	Name	Gender	Date Elected (Inaugurated)	Shar	reholding		se & Minor areholding		reholding by ee Arrangement	Experience (Education)	Positions Currently Held with Other Companies			re a Spouse or n Two Degrees ship	
					Shares	Shareholding Ratio	Shares	Shareholding Ratio	Shares	Shareholding Ratio			Title	Name	Relationship	
General Manager	Republic of China (R.O.C.)	Shi-ning DONG (Note 1)	Male	2021.07.22	100,000	0.04%	0	0.00%	0	0.00%	Master of Science in Civil Engineering, Bradley University, USA General Manager of Ruentex Engineering & Construction Co. Ltd. Director of Ruentex Resource Integration Co. Ltd. Director of Ruentex Materials Co., Ltd. Director of Ruentex Engineering & Construction (Shanghai) Co., Ltd.	General Manager of Fast Dragon International Electrical Engineering Co., Ltd.		-	-	-
Chief Financial Officer	Republic of China (R.O.C.)	Pai-tso SUN	Male	2014.02.05	0	0.00%	0	0.00%	0	0.00%	Master of Business Administration, National Chengchi University Executive Deputy General Manager of Hong Pu Real Estate Development Co., Ltd. General Manager of Chien Kuo Asia Co., Ltd.	General Manager of Chien Kuo Development Director (corporate representative) of Golden Canyon Venture Capital Investment Co., Ltd. Director (corporate representative), Golden Canyon II Venture Capital Investment Co., Ltd Director (corporate representative) of Fast Dragon International Electrical Engineering Co., Ltd. Director of Silver Shadow Holdings Co., Ltd. Director of Golden Canyon Co., Ltd. Director of Chien Kuo Asia Co., Ltd. Director of Chien Ya (Shanghai) Information Technology Co., Ltd.			-	
General Manager of Concrete Business	Republic of China (R.O.C.)	Kuo-feng TING	Male	2015.07.01	123,641	0.05%	0	0.00%	0	0.00%	Master of Construction Management, New York Institute of Technology, USA Bai Yi Construction Group Pacific Engineers & Constructors, Ltd.	Director of Chien Ya (Shanghai) Information Technology Co., Ltd. Chairman and General Manager of Yangzhou Chien Yung Concrete Co., Ltd.	-	-	-	
General Manager of Mechanical and Electrical Engineerin g Business	Republic of China (R.O.C.)	Chia-yu HSUEH (Note 6)	Male	2022.04.01	0	0.00%	0	0.00%	0	0.00%	M.S. in Construction Management, Graduate School of Civil Engineering, National Taiwan University General Manager, DACIN Construction Co., Ltd.					

Title	Nationality	Name	Gender	Date Elected (Inaugurated)	Shar	eholding		se & Minor reholding		eholding by te Arrangement	Experience (Education)	Positions Currently Held with Other Companies	Manage a Relati	ers who a ve Within of Kin	re a Spouse or 1 Two Degrees ship	Remark Note
					Shares	Shareholding Ratio	Shares	Shareholding Ratio	Shares	Shareholding Ratio			Title	Name	Relationship	
Consultant	Republic of China (R.O.C.)	Yi-hsin PANG	Male	2013.07.22	9,735	0.00%	5,543	0.00%	0	0.00%	MBA, California State University, Stanislaus (USA) Chief Financial Officer of Hongtai Enterprise Assistant General Manager of China Development Industrial Bank Dean Witter Reynolds Inc. USA Vice General Manager	-	-	-	-	
Vice General Manager	Republic of China (R.O.C.)	Jin-hui ZHOU	Male	2020.03.16	0	0.00%	0	0.00%	0	0.00%	Master of Law, Soochow University Bachelor, Department of Electrical Engineering, National Taiwan University Special Assistant, Chien Kuo Construction Co. Ltd. Deputy General Manager, Chien Kuo Construction Co. Ltd. Chief of Business Section of Fu Tse Construction Co., Ltd. Executive Secretary of ROC Construction Industry Foundation for RnD	Vice General Manager of Fast Dragon International Electrical Engineering Co., Ltd.	-	-	1	
Vice General Manager	Republic of China (R.O.C.)	Kuan- chun CHANG	Male	2016.04.16	58,024	0.02%	3,000	0.00%	0	0.00%	Master of Civil Engineering, National Chiao Tung University San Ching Engineering Division Director of Yicheng Engineering Co., Ltd.	-	-	-	-	
Vice General Manager	Republic of China (R.O.C.)	Wen-yun TIEN	Male	2016.04.16	0	0.00%	5,880	0.00%	0	0.00%	Department of Civil Engineering, Vanung University M.S., Department of Construction Technology and Disaster Prevention, Tungnan University Public Works Director of Pacific Construction Co., Ltd. Manager of the Engineering Department, Yaqing Construction Co., Ltd. Manager of the Engineering Department, The Eslite Corporation	-	-	-		
Vice General Manager	Republic of China (R.O.C.)	Kuo-feng LIN	Male	2016.08.01	0	0.00%	0	0.00%	0	0.00%	Department of Civil Engineering, Feng Chia University Deputy Director of BES Engineering Co. Worksite Director of Continental Engineering Group Vice General Manager of Ruentex Engineering& Construction Co. Ltd.	-	-	-	-	
Vice General Manager	Republic of China (R.O.C.)	Mao- sheng KAN	Male	2018.05.09	7,140	0.00%	0	0.00%	0	0.00%	Master of Construction Management, National Central University	-	-	-	-	

Title	Nationality	Name	Gender	Date Elected (Inaugurated)	Shar	eholding		se & Minor areholding		reholding by ee Arrangement	Experience (Education)	Positions Currently Held with Other Companies			re a Spouse or n Two Degrees ship	Remark Note
					Shares	Shareholding Ratio	Shares	Shareholding Ratio	Shares	Shareholding Ratio			Title	Name	Relationship	
Vice General Manager	Republic of China (R.O.C.)	Jun-kuang YANG	Male	2018.07.02	0	0.00%	0	0.00%	0	0.00%	Master of Civil Engineering, South Dakota School of Mines and Tech., U.S.A Assistant General Manager, Construction Management Department and Cost Management Department, Construction Division, Continental Engineering Group Assistant General Manager, Procurement Department, Construction Division, Continental Engineering Group Indian Subsidiary, Overseas Division, Continental Engineering Group. Director- Central Services	-	-	-		
Vice General Manager	Republic of China (R.O.C.)	I-cheng LIN	Male	2020.09.02	0	0.00%	0	0.00%	0	0.00%	MBA, Boston University	-	-		-	
Vice General Manager	Republic of China (R.O.C.)	Wen-kuei CHIANG	Male	2020.11.09	90,729	0.04%	0	0.00%	0	0.00%	Department of Civil Engineering, National Taiwan University	-	-		-	
Vice General Manager	Republic of China (R.O.C.)	Wei-pin WANG	Male	2020.11.16	0	0.00%	0	0.00%	0	0.00%	M.S., Department of Civil Engineering, National Taiwan University	-	-	-	-	
Vice General Manager	Republic of China (R.O.C.)	Hsi-chun LIU (Note 2)	Male	2021.04.16	0	0.00%	0	0.00%	0	0.00%	Master of Civil Engineering, Tamkang University Special Assistant to the Chairman, KENMEC Mechanical Engineering Co., Ltd. Assistant General Manager, Real Estate Department, Nan Shan Life Insurance Company, Ltd.	-	-	1	-	
Vice General Manager	Republic of China (R.O.C.)	Shih-yung TAI (Note 3)	Male	2021.11.01	3,000	0.00%	0	0.00%	0	0.00%	M.S., College of Mega Data Management, Soochow University Associate of Talent Capital Group, Deloitte Taiwan Human Resources Manager, Air Products San Fu Co., Ltd. Human Resources Manager, Alexander Group					
Assistant General Manager	Republic of China (R.O.C.)	Cheng-te CHOU	Male	2008.03.28	48,523	0.02%	0	0.00%	0	0.00%	MBA, San Diego State University (USA) Assistant General Manager, Auditing Office, Senao International Assistant General Manager, Auditing Office, Continental Engineering Group		-	1	-	

Title	Nationality	Name	Gender	Date Elected (Inaugurated)	Shar	reholding		use & Minor areholding		reholding by ee Arrangement	Experience (Education)	Positions Currently Held with Other Companies			re a Spouse or n Two Degrees ship	
					Shares	Shareholding Ratio	Shares	Shareholding Ratio	Shares	Shareholding Ratio			Title	Name	Relationship	
Assistant General Manager	Republic of China (R.O.C.)	Ssu-chia KUNG	Female	2012.05.01	0	0.00%	0	0.00%	0	0.00%	Master of International FinanceUnited, University of Birmingham (United Kingdom) Associate Manager of Financial Planning Department of Far EasTone Telecommunications Co., Ltd. Manager of the Accounting Department of NCIC	Supervisor of Yangzhou Chien Yung Concrete Co., Ltd. Director of Chien Ya (Shanghai) Information Technology Co., Ltd Supervisor (corporate representative) of Wan Chang Venture Capital Co., Ltd. Supervisor (corporate representative) of Golden Canyon Venture Capital Investment Co., Ltd. Supervisor (corporate representative), Golden Canyon Venture Capital Investment Co., Ltd.	-	-	-	
Assistant General Manager	Republic of China (R.O.C.)	Lin-Ju LIN (Note 4)	Female	2021.08.13	0	0.00%	0	0.00%	0	0.00%	Master in Accounting, National Taiwan University CPA, Taiwan Senior Accounting Manager, Finance & Accounting Center, Information Technology Total Services Co., Ltd. Senior Specialist (Manager), Accounting Division, Management and Accounting Department, Finance and Administration Center, TECO Electric & Machinery Co., Ltd. Finance Manager, Tripod Technology	Accounting Manager of Chien Kuo Development Co., Ltd. Accounting Manager of Fast Dragon International Electrical Engineering Co., Ltd. Accounting Manager of Golden Canyon Venture Capital Investment Co., Ltd. Accounting Manager of Golden Canyon II Venture Capital Investment Co., Ltd.	-	-	-	
Assistant General Manager	Republic of China (R.O.C.)	Yu-Yun Lin (Note 5)	Female	2021.07.22	0	0.00%	0	0.00%	0	0.00%	Master of Law, Soochow University Passed the bar exam in Taiwan Senior Specialist, Legal Department, Yeh- Chiang Technology Corp. Director, Law Department, Fengtian Law Firm Director, Law Department, ChenyuLaw Firm					

Note 1. Shi-ning DONG was newly elected on July 22, 2021.

Note 2. Hsi-chun LIU was newly elected on April 16, 2021.

Note 3. Shih-yung TAI was newly elected on November 1, 2021.

Note 4. Lin-Ju LIN was newly elected on August 13,2021.

Note 5. Yu-Yun Lin was newly elected on May 13, 2021.

Note 6.Chia-yu HSUEH was newly elected on April 1, 2022.

III. Remuneration to Directors, General Managers, and Vice General Managers in the Most Recent Year

(I) 1. Remuneration Paid to General Directors and Independent Directors

Unit: NT\$ Thousands Relevant Remuneration Received by a Director Who is Also an Employee of the Company Remuneration to Directors (A+B+C+D) as a % of (A+B+C+D+E+F+G) Business Execution Director's Remuneration Salary, Bonus, and Paid to Base Compensation (A) Pension Expenses Net Income Employee Compensation (G) as a % of Net Income Allowance (E) Severance Pay (F) Directors from (Note 2) (D) (Note 10) (Note 6) (Note 10) (Note 3) (Note 5) an Invested (Note 4) Company From From From From From From From companies in Title Name From Other than the From mpanies in the consolidated companies companies in ompanies i companies in ompanies i Company's mpanies ir The Company mpanies i financial statemen in the the the the the the Subsidiary or The onsolidate consolidated consolidate onsolidate onsolidate consolidated (Note 7) consolidated the Parent Company Compan Company Company Company onsolidated Company Company financial financial financial financial financial financial Amount Amount Company financial Amount Amount financial statements statements statements in Cash in Stock in Cash in Stock statements (Note 11) (Note 7) (Note 7) (Note 7) (Note 7) (Note 7) (Note 7) Chien Hwei Investment 17,541 Co., Ltd. 614 614 17,541 Chairman 600 600 14 14 16,923 16,923 4 4 4.33% 4.33% 0.15% 0.15% Representative Chang-shiou WU 1,793 1.793 1.793 1.793 Chi-te CHEN 1,779 1,779 14 0.44% 0.44% Chairperson: 0.44% 0.44% 1,445 1,445 1.445 1,445 240 1,191 1,191 14 14 Director 0.36% 0.36% 0.36% 0.36% Representative of Chien siang Juristic-person 254 254 254 254 Investment 240 240 14 14 0.06% 0.06% 0.06% 0.06% Co., Ltd.: Juinsing TSAI Tzu-chiang 1.445 1,445 1,445 1,445 Director 240 1,191 1,191 14 YANG 0.36% 0.36% 0.36% 0.36% Chien Hwei Investment Juristic-person 254 254 4,317 4,873 240 240 14 14 4,059 4,615 4 4 Co., Ltd. Director 0.06% 0.06% 1.07% 1.20% Representative Pai-tso SUN 1,445 1,445 Director 240 240 1,191 1,191 14 14 CHENG 0.36% 0.36% 0.36% 0.36% 1,445 1,445 1,445 1,445 Director Chu-hsin LEE 240 1,191 1,191 14 14 0.36% 0.36% 0.36% 0.36% Yu-jui 1,445 1,445 1,445 1,445 240 240 1,191 1,191 14 14 Director CHNAG 0.36% 0.36% 0.36% 0.36% Chi-hsin 1,445 1.445 1.445 1.445 240 240 1,191 1,191 14 14 Director 0.36% 0.36% 0.36% 0.36% Independent 994 994 Chin-pao TSAl 960 960 34 34 0.25% 0.25% 0.25% 0.25% Director Independent 994 994 994 994 960 34 34 Chen-yu FENG 960 0.25% 0.25% 0.25% 0.25% Director 994 994 994 Independent 994 Li-hsing I 34 Director 0.25% 0.25% 0.25% 0.25%

^{1.} Please state the policies, systems, standards, and structure of independent directors 'remuneration payment, and describe the relevance to the amount of remuneration according to their responsibilities, risks, and time of investment:

The Regulations Governing Allocation and Payment of Remuneration to Directors was the basis for evaluation.

^{2.} Except as disclosed in the above chart, the remuneration to directors received due to the services provided (such as acting as consultants to non-employees of the parent company/all companies in the financial reporting/transferring businesses, etc.). in the most recent year: None.

^{*} The Company shall set out relevant information for Directors (general Directors who are not Independent Directors) and Independent Directors separately.

Range of Remuneration

	Name of Director					
Range of Remuneration	Total of (A	.+B+C+D)	Total of (A+B	3+C+D+E+F+G)		
Paid to the Company's Directors	From the Company (Note 8) From companies in the consolidated financial statements (Note 9) H		From the Company (Note 8)	From companies in the consolidated financial statements (Note 9) I		
Under NT\$ 1,000,000	Chien Hwei Investment Co., Ltd. Represented by Chang-shiou WU, Pai- Tso SUN Chien Siang Investment Co., Ltd. Represented by Jui- hsing TSAI Chin-pao TSAI Chen-yu FENG Li-hsing I	Chien Hwei Investment Co., Ltd. Represented by Chang-shiou WU, Pai-Tso SUN Chien Siang Investment Co., Ltd. Represented by Jui- hsing TSAI Chin-pao TSAI Chen-yu FENG Li-hsing I	Chien Siang Investment Co., Ltd. Represented by Jui- hsing TSAI Chin-pao TSAI Chen-yu FENG Li-hsing I	Chien Siang Investment Co., Ltd. Represented by Jui-hsing TSAI Chin-pao TSAI Chen-yu FENG Li-hsing I		
NT\$1,000,000 ~ NT\$2,000,000	Chi-te CHEN Pang-yen YANG Tzu-chiang YANG Chung CHENG Chu-hsin LEE Yu-jui CHANG Chi-hsin CHEN	Chi-te CHEN Pang-yen YANG Tzu-chiang YANG Chung CHENG Chu-hsin LEE Yu-jui CHANG Chi-hsin CHEN	Chi-te CHEN Pang-yen YANG Tzu-chiang YANG Chung CHENG Chu-hsin LEE Yu-jui CHANG Chi-hsin CHEN	Chi-te CHEN Pang-yen YANG Tzu-chiang YANG Chung CHENG Chu-hsin LEE Yu-jui CHANG Chi-hsin CHEN		
NT\$2,000,000 ~	_	_	-	-		
NT\$3,500,000 NT\$3,500,000 ~ NT\$5,000,000	-	-	Chien Hwei Investment Co., Ltd. Represented by Pai-tso SUN	Chien Hwei Investment Co., Ltd. Represented by Pai-tso SUN		
NT\$5,000,000 ~ NT\$10,000,000 NT\$10,000,000 ~	-	-	-	-		
NT\$15,000,000 NT\$15,000,000 ~ NT\$30,000,000	-	-	Chien Hwei Investment Co., Ltd. Represented by Chang-shiou WU	Chien Hwei Investment Co., Ltd. Represented by Chang-shiou WU		
NT\$30,000,000 ~ NT\$50,000,000	-	-	-	-		
NT\$50,000,000 ~ NT\$100,000,000	-	-	-	-		
NT\$100,000,000 or above	-	-	-	_		
Total	13	13	13	13		

Note 1. The name of directors shall be listed separately (for corporate shareholders, the names of such corporate shareholders and their representatives shall be listed separately), with their titles (Director or Independent Director) being listed separately, and the various payments shall be disclosed in aggregate.

Note 2. Refereed to the remuneration paid to directors in 2021 (including their salaries, duty allowance, severance payments, bonuses, and performance rewards).

Note 3. The remuneration paid to directors in 2021 was NT\$15,563 thousand as resolved by the Company's Board Meeting on March 24, 2022; such amount for distribution was estimated in accordance with the Company's Regulations Governing Allocation and Payment of Remuneration to Directors. This table shows the directors' remuneration for the year 2020 to be paid in 2021, including the total amount of NT\$13,686 thousand to be paid by the Juristic-person Director (NT\$3,570 thousand for Chien Hwei Investment Co., Ltd. and NT\$1,191 thousand for Chien Siang Investment Co., Ltd.).

Note 4. Business expenses paid out to directors in 2021 (including transport, special expenses, various allowances, accommodation, vehicles, and provision of physical goods such as cars). In the case of the provision of housing, motor vehicles and other means of transport or exclusive individual expenses, the nature and cost of the assets

- provided, the actual lease payment or lease payment measured at fair market value, oil and other payments shall be disclosed. Excluding the company car and driver provided by the Company totaled NT\$3,403 thousand.
- Note 5. Referred to the remuneration paid to directors in 2021 who simultaneously held another position in the Company (as a General Manager, Vice General Manager, manager, or an employee), including salaries, duty allowances, severance payments, bonuses, performance rewards, transport fees, special expenses, various allowances, accommodation, and provision of physical items such as a car. In the case of the provision of housing, motor vehicles and other means of transport or exclusive individual expenses, the nature and cost of the assets provided, the actual lease payment or lease payment measured at fair market value, oil and other payments shall be disclosed. Excluding the company car and driver provided by the Company totaled NT\$0 thousand. The salary expenses recognized in accordance with IFRS 2 "Share-based Payment", including acquisition of employee stock option certificates and restricted stock awards (RSA), and participation in subscription of new shares in a capital increase by cash, shall also be accounted for as remuneration.
- Note 6. Referred to the employee compensation (including cash and stock) received by a director who simultaneously held another position in the Company (as a general manager, vice general manager, manager, and an employee) for 2021, disclose the amount of remuneration distributed to employees after being approved by the Board for the past year. For amounts that are unable to estimate, propose the distribution amount for the year based on the actual distribution made last year.
- Note 7. Total remuneration in various items paid out to the Company's directors by all companies (including the Company) listed in the consolidated statements shall be disclosed.
- Note 8. For the total remuneration in various items paid out to the Company's directors, the name of each director shall be disclosed in the corresponding range of the remuneration.
- Note 9. It is required to disclose the various remuneration in the aggregate paid by the Company and all consolidated entities to each director, whose name is also required to be disclosed in the range of remuneration to which they belong.
- Note 10. The Company's net income for 2021 was NT\$405,150 thousand; for those who have adopted IFRS, the term "net income" denotes the net income as stated on the standalone/individual financial statements for the most recent annual period.
- Note 11. a. Compensations received by the directors from other non-subsidiary companies invested by the Company or the parent company shall be disclosed in this column.
 - b. Where a director has received compensation from an investee other than the Company's subsidiaries or the parent company, such remuneration shall be consolidated into column I of the Table of Remuneration Range, which column shall then be changed to the title of "Parent Company and All Reinvestment."
 - c. Remuneration denotes the rewards, compensation (including compensation for an employee, a director and a supervisor) and related remuneration in connection with business expenses that are paid to one of the Company's directors who serves as a director, supervisor or manager for an investee other than the Company's subsidiaries or the parent company.
 - * Since the contents of the remuneration disclosed in this table are different from the concept of income used in the Income Tax Act, the purpose of this table is for disclosure, not for taxation use.

(II) Compensation Paid to General Managers and Vice General Manager

Unit: NT\$ Thousands

			y (A) te 2)		sion B)	Bonus and s (C) (Note)	Profit	Sharing- Emp (Note		(D)	Proportion of summing up it and D (Note	NIAT after tems A, B, C,	Compensation Paid to Directors from an Invested
Title	Name	The	From companies in the consolidated	The	From companies in the		From companies in the	The Con	mpany	From comp consolidate statements	d financial	The Comment	From companies in the	Company Other than the Company's Subsidiary or
		Company	financial statements (Note 5)	Company	financial statements (Note 5)	The Company	financial statements (Note 5)	Amount in Cash	Amount in Stock	Amount in Cash	Amount in Stock	The Company	consolidated financial statements (Note 5)	the Parent Company (Note 9)
	Shi-ning													
	DONG													
Chief Financial Officer	Pai-tso SUN													
General Manager of	Kuo-feng													
Concrete Business														
	Yi-hsin PANG													
	Kuan-chun													
Manager	CHANG													
	Wen-yun TIEN													
Vice General Manager	Kuo-feng LIN											46,468	47,832	
Vice General Manager	Mao-sheng KAN	30,820	32,184	0	0	15,584	15,584	64	0	64	0	11.47%	11.81%	-
	Jun-kuang YANG													
Vice General Manager	Jin-hui ZHOU													
	Wen-kuei CHIANG													
Vice General Manager	Wei-pin WANG													
	I-cheng LIN													
Vice General Manager (Note 11)	Hsi-chun LIU													
Vice General Manager (Note 12)	Shih-yung TAI													

^{*} Regardless of the title, any position equivalent to the general manager or vice general manager (for example: president, CEO, chief operational officer...etc.) shall also be disclosed.

Range of Remuneration

8	Name of General Manager and Vice General Managers				
Range of Remuneration Paid to the General Manager and		From companies in the			
Vice General Managers	From the Company (Note 6)	consolidated financial statements			
		(Note 7)			
Under NT\$ 1,000,000	Shih-yung TAI	Shih-yung TAI			
NT\$1,000,000 (inclusive)~NT\$2,000,000 (exclusive)	-	-			
	Kuo-feng LIN	Kuo-feng LIN			
	Mao-sheng KAN	Mao-sheng KAN			
	Jun-kuang YANG	Jun-kuang YANG			
	Yi-hsin PANG	Yi-hsin PANG			
	Kuan-chun CHANG	Kuan-chun CHANG			
NT\$2,000,000 (inclusive)~NT\$3,500,000 (exclusive)	Wen-yun TIEN	Wen-yun TIEN			
1\(\frac{1}{9}\)2,000,000 (\(\text{Heliasive})^2\)\(\text{N}\)\(\frac{1}{9}\)3,500,000 (\(\text{exclusive})\)	Kuo-feng TING	Kuo-feng TING			
	Jin-hui ZHOU	Jin-hui ZHOU			
	Wen-kuei CHIANG	Wen-kuei CHIANG			
	Wei-pin WANG	Wei-pin WANG			
	I-cheng LIN	I-cheng LIN			
	Hsi-chun LIU	Hsi-chun LIU			
NT\$3,500,000 (inclusive)~NT\$5,000,000 (exclusive)	Pai-tso SUN	Pai-tso SUN			
NT\$5,000,000 (inclusive)~NT\$10,000,000 (exclusive)	Shi-ning DONG	Shi-ning DONG			
NT\$10,000,000 (inclusive)~NT\$15,000,000 (exclusive)	-	-			
NT\$15,000,000 (inclusive)~NT\$30,000,000 (exclusive)	-	-			
NT\$30,000,000 (inclusive)~NT\$50,000,000 (exclusive)	-	-			
NT\$50,000,000 (inclusive)~ NT\$100,000,000 (exclusive)	-	-			
NT\$100,000,000 or above	-	-			
Total	15	15			

- Note 1. The names of general manager and vice general managers shall be listed separately and the payments shall be disclosed collectively.
- Note 2. Referred to the salary, duty allowances and severance payments paid to the general manager or vice general manager in 2021.
- Note 3. Referred to the compensation paid to general managers or vice general managers, namely bonuses, performance rewards, transport fees, special allowances, other allowances, accommodation, provision of physical items such as a car, and other compensation for 2021.

 Excluding the company car and driver provided by the Company totaled NT\$216 thousand. The salary expenses recognized

Excluding the company car and driver provided by the Company totaled N1\$216 thousand. The salary expenses recognized in accordance with IFRS 2 "Share based Payment," including the acquisition of employee stock option certificates and restricted stock awards (RSA), and participation in subscription of new shares in a capital increase by cash, shall also be accounted for as remuneration.

- Note 4. The compensation paid to employees in 2021 was NT\$15,563 thousand as resolved by the Company's Board Meeting on March 24, 2022; such amount for distribution was estimated in accordance with the Company's Regulations Governing Employee Compensation, as well as personal performance.
- Note 5. Total compensations of various items paid out to this Company's general managers and vice general managers by all companies (including the Company) listed in the consolidated financial statements shall be disclosed.
- Note 6. Names and the of the Company's general managers and vice general managers shall be disclosed in the range corresponding to the total of compensations paid to them. The names of the general manager and vice general managers shall also be disclosed in the proper compensation range.
- Note 7. Total compensation of various items paid to every general manager and vice general manager of the Company by all companies (including the Company) listed in the consolidated financial statements shall be disclosed. The name of the general manager and vice general manager shall also be disclosed in the proper compensation range.
- Note 8. The Company's net income after tax for 2021 was NT\$405,150 thousand; for those who have adopted IFRS, the term "net income" denotes the net income as stated on the standalone/individual financial statements for the most recent annual period.
- Note 9. . a. Compensations of the Company's general manager and vice general managers received from investees other than the Company's subsidiaries or the parent company shall be disclosed in this column.
 - b. Where a general manager or vice general manager has received compensation from an investee other than the Company's subsidiaries or the parent company, such compensation shall be consolidated into column E of the Table of Remuneration Range, which column shall then be changed to the title of "Parent Company and All Reinvestment."
 - c. Compensation denotes the rewards, compensation (including compensation for an employee, a director and a supervisor) and related compensation in connection with business expenses that are paid to one of the Company's general manager or vice general manager who serves as a director, supervisor or manager for an investee other than the Company's subsidiaries.
- Note 10. Shi-ning DONG was newly elected on July 22, 2021.
- Note 11. Hsi-chun LIU was newly elected on April 16, 2021.
- Note 12. Shih-yung TAI was newly elected on November 1, 2021.
 - * Since the contents of the remuneration disclosed in this table are different from the concept of income used in the Income Tax Act, the purpose of this table is for disclosure, not for taxation use.

(III) Names of Managers Who Distributed Employee Compensation and the Status of Distribution

Unit: NT\$ Thousands

	Title (Note 1)	Name (Note 1)	Amount in Stock	Amount in Cash	Total	Total amount as percentage of net income (%)
	General Manager (Note 3)	Shi-ning DONG				
	Chief Financial Officer	Pai-tso SUN				
	General Manager of Concrete Business	Kuo-feng TING				
	Consultant	Yi-hsin PANG				
	Vice General Manager	Jin-hui ZHOU				
	Vice General Manager	Wen-yun TIEN				
	Vice General Manager	Kuan-chun CHANG		90	90	0.02%
	Vice General Manager	Kuo-feng LIN				
	Vice General Manager	Mao-sheng KAN				
	Vice General Manager	Jun-kuang YANG				
Manager:	Vice General Manager	Wen-kuei CHIANG	0			
	Vice General Manager	Wei-pin WANG				
	Vice General Manager	I-cheng LIN				
	Vice General Manager (Note 4)	Hsi-chun LIU				
	Vice General Manager (Note 5)	Shih-yung TAI				
	Assistant General Manager	Cheng-te CHOU				
	Assistant General Manager	Ssu-chia KUNG				
	Assistant General Manager (Note 6)	Lin-Ju LIN				
	Assistant General Manager (Note 7)	Yu-Yun Lin				

- Note 1. Individual names and titles shall be disclosed, whereas earnings distribution may be disclosed in the aggregate.
- Note 2. The compensation paid to employees in 2021 was NT\$15,563 thousand as resolved by the Company's Board Meeting on March 24, 2022; such amount for distribution was estimated in accordance with the Company's Regulations Governing Employee Compensation, as well as personal performance. The Company's net income after tax for 2021 was NT\$405,150 thousand; for those who have adopted IFRS, the term "net income" denotes the net income as stated on the standalone/individual financial statements for the most recent annual period.
- Note 3. Shi-ning DONG was newly elected on July 22, 2021.
- Note 4. Hsi-chun LIU was newly elected on April 16, 2021.
- Note 5. Shih-yung TAI was newly elected on November 1, 2021.
- Note 6. Lin-Ju LIN was newly elected on August 13,2021.
- Note 7. Yu-Yun Lin was newly elected on May 13, 2021.

(IV) Separately compare and describe total remuneration, as a percentage of net income, as paid by the Company and by all companies included in the consolidated financial statements during the past 2 fiscal years to directors, supervisors, general managers, and vice general managers, and analyze and describe remuneration policies, standards, and packages, the procedure for determining remuneration, and its linkage to operating performance and future risk exposure.

	2020	2021		
	Ratio of Total Remuneration to Net Income,	Ratio of Total Remuneration to Net Income,		
Title	Which Remuneration Was Paid to the	Which Remuneration Was Paid to the		
Title	Company's Directors, Supervisors, General	Company's Directors, Supervisors, General		
	Managers and Vice General Managers by the	Managers and Vice General Managers by the		
	Company and All Consolidated Entities	Company and All Consolidated Entities		
Director	7.70%	8.91%		
Supervisor	0%	0%		
General Manager and Vice General Managers	13.64%	11.81%		

The policy on distribution of remuneration to directors and supervisors is set forth in the Company's Articles of Incorporation and was approved by the Shareholders' Meeting; the means of payment by which remuneration to the general manager and vice general managers are paid was conducted in accordance with the Company's Regulations Governing Management of Salaries and Wages and other related regulations.

IV. Implementation of Corporate Governance

(I) Implementation Status of the Board of Directors

1. In 2021, the Company held a total of 7 Board Meetings, attended (presented) by

directors and supervisors as listed below:

Title	Name (Note 1)	Number of Times of Attendance (Presence) in Person	Times of Proxy Attendance	Attendance (Presence) Rate (%) (Note 2)	Remark Note
Chairman	Representative of Chien Hui Investment Co., Ltd.: Chang- shiou WU	7	0	100%	
Vice Chairperson:	Chi-te CHEN	7	0	100%	
Director	Pang-yen YANG	7	0	100%	
Director	Representative of Chien Siang Investment Co., Ltd.: Jui-hsing TSAI	3	4	43%	
Director	Tzu-chiang YANG	7	0	100%	
Director	Representative of Chien Hui Investment Co., Ltd.: Pai-tso SUN	7	0	100%	
Director	Chung CHENG	7	0	100%	
Director	Chu-hsin LEE	7	0	100%	
Director	Chi-hsin CHEN	5	2	71%	

Director	Yu-jui CHNAG	7	0	100%	
Independent Director	Chin-pao TSAI	7	0	100%	
Independent Director	Chen-yu FENG	7	0	100%	
Independent Director	Li-hsing I	7	0	100%	

Other Required Disclosure:

- I. Among the seven board meetings held in 2021, each was attended by at least one independent director, either in person or by proxy of another independent director. For details of such proxy, please refer to the notes in the above columns.
- II. In case any of the following circumstances occurs at the Board Meeting, it is required to clearly specify the meeting date, meeting session, meeting content, opinions of all independent directors, and the Company's response thereto:
 - (I) Matters listed in Article 14-3 of the Securities and Exchange Act. The Company has established its Audit Committee; for details, please refer to the operations of the Audit Committee under Article 14-5 of the Securities and Exchange Act.
 - (II) Board resolution to which an independent director objects or for which an independent director has a qualified opinion, either in documentation or in writing, in addition to matters stated in the preceding subparagraph. Independent directors who attended the Board Meeting, either in person or by proxy, did not have any objection to or qualified opinion for any of the proposals.
- III. Implementation Status of Directors' Avoidance of Meetings Due to Conflicts of Interests:
 - (I) For the proposal of the acquisition of real estate use right assets by the Company and a related party, Chien Hwei Investment Co., Ltd, at the 15th Board Meeting of the 21st session Board of Directors, Chairman Chang-shiou WU, Vice Chairman Chi-te CHEN, Director Pai-tso SUN abstained from the discussion due to the conflict of interests. Such a proposal was presided over by Independent Director Chin-pao TSAI by proxy and was approved by the rest of the directors presenting or presenting by proxy as it had been proposed.
 - (II) For the proposal to donate NT\$1.8 million to the Chien Kuo Foundation For Arts And Culture at the 15th Board Meeting of the 21st session Vice-Chairman Chi-te CHEN and Director Pang-yen YANG abstained from the discussion due to the conflict of interests. Such a proposal was approved by the rest of the directors presenting or presenting by proxy as it had been proposed.
 - (III))For the proposal regarding the remuneration to Chairman and General Manager at the 3rd Board Meeting of the 22nd session Board of Directors, Chairman Chang-shiou WU and Director Pai-tso SUN abstained from the discussion due to the conflict of interests. Such a proposal was presided over by Vice Chairman Chi-te CHEN by proxy and was approved by the rest of the directors presenting or presenting by proxy as it had been proposed.
 - (IV) For the proposal regarding 2022 Audit Plan at the 3rd Board Meeting of the 22nd session Board of Directors, Managing Director Pai-tso SUN abstained from the discussion due to the conflict of interests. Such a proposal was approved by the rest of the directors presenting or presenting by proxy as it had been proposed.
- IV. Measures taken to strengthen the functionality of the Board in the current and the latest year (e.g. establishing the Audit Committee, enhancing information transparency), and implementation status:
 - (I) Members of the Company's Board of Directors, who value diversified elements and possess the knowledge, skills and literacy required for their jobs, regularly hear the report from the management team and give instruction and suggestions, communicating with the management team well and thus maximizing shareholders interests. There were 7 Board Meetings held in 2021, where information transparency was evident in that all critical resolutions were posted onto the MOPS according to law.
- Note 1. Where a director or a supervisor is a corporation, disclose the names of such a corporate shareholder and its representative. Note 2.
 - (1) Where a directors or a supervisor resigns before the end of the annual period, the note column shall be annotated with the date of resignation. Actual attendance (presence) rate (%) shall be calculated as at the number of times of attendance (presence) in person divided by the number of Board Meetings held during his/her term of service.
 - (2) Where an election of directors or supervisors is held before the end of the annual period, list the names of both the incoming and outgoing directors or supervisors in the note column with annotations specifying whether the directors or supervisors are outgoing, incoming or re-elected, as well as the date of the election. Actual attendance (presence) rate (%) shall be calculated as at the number of times of attendance (presence) in person divided by the number of Board Meetings held during his/her term of service.

2. Evaluation of the performance for the Board of Directors

Evaluation Cycle	Evaluation Period	Scope of Evaluation	Evaluation Method	Evaluation Content
Once a year	The evaluation regarding the performance of Board of Directors for the previous year shall be conducted in the 1st quarter of each year. For example, the performance evaluation for January 1, 2020 to December 31, 2020 shall be conduction in the 1st quarter of 2021.	Board of Directors, Individual Directors, Remuneration Committee, Audit Committee	Internal self- assessment of the Board of Directors, self-assessment of Directors, and self- assessment of functional committee	The performance evaluation on the Board of Directors: Include the degree of participation in the operation of the Company, the quality of the decision-making of the Board of Directors, the composition and structure of the Board of Directors, the selection and continuous education of Directors, and internal control. The performance evaluation on individual Directors: Include the knowledge about the Company's objectives and tasks, the understanding of Director's liabilities, the degree of participation in the Company's operations, the internal relationship management and communication, the specialty and continuous education of Directors, and internal control. The performance evaluation on the Audit and Remuneration committees: The degree of participation in the Company's operation, the cognition of the responsibilities of the functional committee, the quality of decision-making of the functional committee, the composition and selection of members of the functional committee, internal control.

- (II) The operation status of the Audit Committee or the supervisors' participation in the operation of the board
 - 1. Operation Status of the Audit Committee: The Audit Committee of the Company held a total of 6 meeting in 2021.
 - 2. The main purpose of the operation of the committee is to supervise the following matters:
 - (1) Fair expression of the Company's financial statements.
 - (2) Appointment (Dismissal) of the Company's CPAs and their independence and performance.
 - (3) Effective implementation of internal control of the Company.
 - (4) The Company's compliance with relevant laws and regulations.
 - (5) Management of the existing or potential risks of the Company.
 - 3. The committee has power over the following matters:
 - (1) The adoption of or amendments to the internal control system pursuant to Article 14-1 of the Securities and Exchange Act.
 - (2) Assessment of the effectiveness of the internal control system.

- (3) The adoption of or amendment to the procedures for handling financial or business activities of a material nature, such as acquisition or disposal of assets, derivatives trading, loaning of funds to others, and endorsements or guarantees for others, pursuant to Article 36-1 of the Securities and Exchange Act.
- (4) Matters in which a director is an interested party.
- (5) Asset transactions or derivatives trading of a material nature.
- (6) Loans of funds, endorsements, or provision of guarantees of a material nature.
- (7) The offering, issuance, or private placement of equity-type securities.
- (8) The hiring or dismissal of a certified public accountant, or their compensation.
- (9) The appointment or discharge of a financial, accounting, or internal audit officer.
- (10) The annual financial report and the second quarterly financial report subject to audit by a certified public accountant.
- (11) Other material matters as may be required by the Company or by the competent authority.
- (12) Donation to related parties or major donations to non-related parties.
- 4. A total of 6 meetings (A) were held by the Audit Committee in the most recent year. The attendance of independent directors is as follows:

Rate of Attendance in Times of Attendance Attendance Remark Title Name Person (%) in Person (B) by proxy Note (B/A) (Note) Independent Director Chin-pao TSAI 6 100% Independent Director Chen-yu FENG 6 100% Independent Director Li-hsing I 6 100%

Other Required Disclosure:

I. In case any of the following circumstances occurs at the operation of the Audit Committee, it is required to clearly specify the Board meeting date, meeting session, meeting content, resolutions by the Audit Committee and the Company's response thereto:

(I) Matters enumerated in Article 14-5 of the Securities and Exchange Act.

Date	Session	Meeting Content	Resolution	Company's Handling of the Opinions of the Audit Committee
March 25, 2021	14th meeting of 1st term	The Company's 2020 Annual Business Report, Financial Statements and Consolidated Financial Statements. The proposal to assess the independence of, and to appoint, CPAs certifying the Company's financial statements. The proposal to obtain the right-of- use assets of properties from the related party Chien Hwei Investment Co., Ltd. The Company's "Statement of Internal Control System" for 2020. The proposal to donate NT\$1.80 million to related party, Chien Kuo Foundation For Arts And Culture. The proposal of the opening of new securities discretionary account for domestic securities financial investment The Company's 2020 Earnings Distribution Proposal.	Audit Committee: Unanimously approved by all committee members present as it had been proposed. Submitted to the Board of Directors for resolution.	Board of Directors: Approved by all directors presenting or presenting by proxy. The directors have recused themselves from the discussion of the contents of the meeting and did not participate in the voting.

May 13, 2021	15th meeting of 1st term	. The proposal for capital increase of Golden Canyon II Venture Capital Investment Co., Ltd.	Audit Committee: Unanimously approved by all committee members present as it had been proposed. Submitted to the Board of Directors for resolution.	Board of Directors: Approved by all directors presenting or presenting by proxy.
July 1, 2021	16th Meeting, 1st Session	The proposal to liquidate the equity of the China investee of the Company, Chien Ya (Suzhou) Information Technology Consultant Co., Ltd. The proposal of the Company's reinvested subsidiary "Golden Canyon II Venture Capital Investment Co., Ltd Procedures for Acquisition or Disposal of Assets".	Audit Committee: Unanimously approved by all committee members present as it had been proposed. Submitted to the Board of Directors for resolution.	Board of Directors: Approved by all directors presenting or presenting by proxy.
August 13, 2021	1st meeting of 2nd term	Change of the Company's Accounting Manager: Investment in common stock of Jiayi Green Energy Co., Ltd. by the subsidiary Golden Canyon Venture Capital Investment Co., Ltd. The proposal to provide the endorsement or guarantee for the invested subsidiary, Fast Dragon International Electrical Engineering Co., Ltd., for the credit of bank facility.	Audit Committee: Unanimously approved by all committee members present as it had been proposed. Submitted to the Board of Directors for resolution.	Board of Directors: Approved by all directors presenting or presenting by proxy.
November 12, 2021	2nd meeting of 2nd term	Proposal to offer an annual audit plan for 2022 for Chien Kuo Construction Co. Ltd. Change of the Company's CPA	- Audit Committee: Unanimously approved by all committee members present as it had been proposed. Submitted to the Board of Directors for resolution.	Board of Directors: Approved by all directors presenting or presenting by proxy. The directors have recused themselves from the discussion of the contents of the meeting and did not participate in the voting.

/	3rd meeting of 2nd term	Adjustment to the investment in common stock of Jiayi Green Energy Co., Ltd. by the subsidiary Golden Canyon Venture Capital Investment Co., Ltd	as it had been	Board of Directors: Approved by all directors presenting or presenting by proxy.
---	-------------------------	--	----------------	---

- (II)Apart from the preceding matters, any resolution that was not approved by the Audit Committee but approved by two-thirds of all directors: None.
 - II. The implementation of avoidance of conflicts of interest by independent directors shall clearly specify the name of the independent director, meeting content, reasons for avoidance of conflicts of interest, and their participation in voting: None.
 - III. Communication between independent directors, internal audit supervisors and CPAs (shall cover the critical matters, methods and results of the Company's financial and business conditions).
 - (I) Communication policy between independent directors, internal audit supervisors

 The Internal Auditors and Independent Directors have communicated the result of the
 audit reports to the members of the Audit Committee through meeting. The internal
 auditing managers report results of the internal audits to independent directors once
 every quarter and monthly in writing to the independent directors. Should the urgency
 of the matter require it, meetings can be convened any time.

The following table sets out the summary of subject matters for communication with the internal audit officers in 2021:

Date	Subject Matter	Status
January 2021~December 2021 Audit Committee	Audit report for January to December in 2021.	The Audit Office regularly communicates the results of audit reports with the Audit Committee and reports them to the Board of Directors on a regular basis.
March 25, 2021 Audit Committee	The execution for the audit plan for January to February 2021. Report on internal control procedures and analysis of internal control deficiencies and irregularities.	The communication with the Independent Directors of the Company for the audit execution and effectiveness remains healthy.
May 13, 2021 Audit Committee	The execution for the audit plan for March to April 2021. Report on internal control procedures and analysis of internal control deficiencies and irregularities. Audit deficiencies report is not completed.	The communication with the Independent Directors of the Company for the audit operations remains healthy. The Audit Committee resolved to report on the internal control procedures and auditing priorities of investment management operations.
August 13, 2021 Audit Committee	The execution for the audit plan for April to May 2021. Report on internal control procedures and analysis of	The communication with the Independent Directors of the Company for the audit operations remains healthy. It is

	internal control deficiencies and irregularities. Audit deficiencies report is not completed.	proposed and resolved to add rolling audit deficiency follow- ups to the report, and rolling follow-ups have been implemented in the report.
November 12, 2021 Audit Committee	The execution for the audit plan for June to September 2021. Report on internal control procedures and analysis of internal control deficiencies and irregularities. Audit deficiencies report is not completed. Report the audit plan for the next year.	The Independent Directors of the Company agreed to approve the 2022 Audit Plan. The communication of this meeting was healthy. Request the Audit General Manager to report regularly to the Chairman of the Board of Directors for followup on outstanding audit deficiencies.
December 17, 2021 Audit Committee	The execution for the audit plan for October 2021. Report on internal control procedures and analysis of internal control deficiencies and irregularities. Audit deficiencies report is not completed. Reported good internal control practices for financial statement preparation process management.	The Company's Independent Directors have maintained optimal communication about the audit. Recommend to review the business bidding operation, clarify the causes of deficiencies and formulate preventive and improvement measures, and implement them and reward and punish the personnel who have failed in their duties.

(II) Communication Policy between Independent Directors and CPAs

Independent Directors and CPAs communicate through meeting. CPAs regularly report results of the audit, accounting estimates and other major issues financial accounting standards and changes in relevant securities and taxation regulations. CPAs will equally initiate contact with independent directors as needed.

The following table sets out the summary of subject matters for communication with the CPAs in 2021

Date	Subject Matter	Status
March 25, 2021 Audit Committee	The audit results of the consolidated financial statements for 2020, the significant risks of critical audit issues, the latest legal updates, and the description of remote audit operations of the mainland subsidiaries.	The overall communication between Independent Directors and the external auditors is healthy.
March 25, 2021 Audit Committee	The communication between Independent Directors and the CPAs has lasted for 30 minutes	The overall communication between Independent Directors and the external auditors is healthy.
November 12, 2021 Audit Committee	Change of CPAs, audit results of the consolidated financial statements for Q3 2021, annual audit planning, significant audit risks, and group audit strategy. Report Corporate Governance 3.0 Sustainability Blueprint Notes.	The overall communication between Independent Directors and the external auditors is healthy.
November 12, 2021 Audit Committee	The communication between Independent Directors and the	The overall communication between Independent Directors

CPAs has lasted for 25 and the external aud healthy.	litors is
Note 1. Where a director or a supervisor resigns before the end of the annual period, the note be annotated with the date of resignation. Actual attendance rate (%) shall be calcul number of times of attendance in person divided by the number of times of meetings. Committee held during his/her term of service.	lated as at the
Note 2. Where an election for independent directors is held before the end of the annual p names of both the incoming and outgoing independent directors in the note annotations specifying whether the independent directors are outgoing, incoming or well as the date of the election. Actual attendance rate (%) shall be calculated as at the	column with re-elected, as

during his/her term of service.

5. Supervisors' participation in the operation of the Board of Directors: Not applicable as the Company had established its Audit Committee and replaced the position of supervisors.

times of attendance in person divided by the number of times of Audit Committee meetings held

(III) Corporate Governance Implementation Status, Deviations from "the Corporate Governance Best-Practice Principles for TWSE/TPEx Listed Companies", and the Reasons Therefor

			Deviations from the		
	Item Assessed	Yes	No	Summary Description	Corporate Governance Best-Practice Principles for TWSE/TPEx Listed Companies and the Reasons Therefor
I.	Has the Company established and disclosed its own corporate governance best practice principles based on the Corporate Governance Best Practice Principles for TWSE/TPEx Listed Companies?	V		The Company's "Corporate Governance Best Practice Principles" was established and approved by the Board of Directors on May 11, 2015. The latest amendment was approved by the 14th meeting of Board of the 22rd sesstion on December 18, 2020 and has been published on the Market Observation Post System and the Company's website.	No material deviations.

						Operation Status (Note)	Deviations from the
	Item Assessed			No		Summary Description	Corporate Governance Best-Practice Principles for TWSE/TPEx Listed Companies and the Reasons Therefor
II.	struc Com share	shareholding ture of the pany and sholders' interests Does the Company establish an internal procedure for handling shareholder proposals,	V		(I)	The Company's website (www.ckgroup.com.tw) has a stakeholder area to provide investors with a communication channel to deal with the problems stated on the left side.	No material deviations.
	(II)	inquiries, disputes, and litigations? Are such matters handled according to the internal procedure? Does the Company maintain a register of the major shareholders	V		(II)	The stock agent provides the shareholders roster on behalf of the Company. Depository & clearing company quarterly provide the shareholder register with more than 5% of the shareholding. The Company also regularly tracks and has insight into it via the monthly declaration of insiders shareholding changes declared by directors and supervisors.	No material deviations.
	(III)	with controlling power, as well as a register of the ultimate controller of those major shareholders? Does the Company establish and enforce the risk	V		(III)	The Company has established a control mechanism over the investee companies, with a dedicated person responsible for management. Such mechanism has been established in accordance with either the Company's internal control system, internal audit system and related regulations and procedures, or laws and regulations.	No material deviations.
	(IV)	control mechanism and firewall mechanism between itself and its associates? Does the Company stipulate internal rules that prohibit company insiders from trading securities using information not disclosed to the market?	V		(IV)	The Company has stipulated "Regulations Governing Insider Trading" that prohibit company insiders from trading securities using information not disclosed to the market.	No material deviations.

				Deviations
			Operation Status (Note)	from the Corporate Governance Best-Practice
Item Assessed		No	Summary Description	Principles for TWSE/TPEx Listed Companies and the Reasons Therefor
III. Composition and responsibilities of the Board of Directors (I) Does the Board of Directors formulate a strategy as to achieve diversity among Board members, and, if so, is such strategy being implemented?	V		(I) ■Policy on diversification: The Company advocates and respects the policy of diversity of directors to strengthen corporate governance and promote the sound development of the composition and structure of the board of directors, and believes that the diversity approach will help to enhance the overall performance of the Company. Board members are selected on the basis of merit and should have industry-related skills and knowledge (e.g., business management, construction management, risk management, etc.). To strengthen the functions of the Board of Directors to achieve the desired objectives of corporate governance, Article 28 of the Company's "Corporate Governance Best Practice Principles" sets forth the diversity guidelines of the Board of Directors, including, but not limited to, the following two broad criteria. 1. Basic conditions and values: Gender, age, nationality and culture. 2. Professional knowledge and skills: A professional background (e.g., law, accounting, industry, finance, marketing, technology), professional skills, and industry experience. The overall competence of the Board of Directors is as follows: 1. Operational judgment 2. Accounting and financial analysis 3. Management capability 4. Crisis management capability 5. Industry knowledge 6. International market perspective 7. Leadership capability 8. Decision-making capability ■Specific management policy: Directors Basic Composition Professional Background	No material deviations.

				- ou-4'	C+-+	g (NT	.+->								Deviations					
		1	O _l	peration	Statu	s (No	ote)								from the					
															Corporate Governance					
															Best-Practice					
T															Principles for					
Item Assessed	37.	No		C	o# T		·								TWSE/TPEx					
	Yes	No		Summ	ary D	escri	ptic	on							Listed					
															Companies and the					
															Reasons Therefor					
			Name									T	T		Therefor					
						A	Fina	Cris	D _e	Management Industrial Knowledge	C KIS	Le	٧							
				With		Business Administration	Financial Analysis	is Ma	Leadership and Decision-making	Aana trial	fund	Legal Profession	Venture Capital							
				Employee Status	Age	Business lministrati	Ana	nage	ship a	Zeme Knov	nager ction	rofess	: Cap							
						ion	dysis	Crisis Management	und	nt vledg	function Construction	sion	ital							
			GL 11 WW							œ.										
			Chang-shiou WU Chi-te CHEN	Ÿ	61~65 61-65	·	v		v	v	-		v							
			Pang-yen YANG Tzu-chiang YANG		61-65 66-70	v	v	Ü	v	7		\blacksquare	v	1						
			Pai-tso SUN	v	61-65	٧	v		v	v			L	1						
			Chung CHANG Chu-hsin LEE		61-65 61-65	ļ.	Ť		-	_		\pm	ŀ	†						
			Chi-hsin CHEN Yu-jui CHANG		51-55 41-45	v	H			7	1			1						
			Jui-hsing TSAI		36-40	•				v	•									
			Chin-pao TSAI Chen-yu FENG		66-70 61-65	·	•	-		-	·	v		-						
			Li-hsing I		66-70	Ť			Ť	·	· ·		<u>.</u>	1						
			1. Among the 13 professional 1																	
			financial ana																	
			knowledge, in																	
			decision-mak	ing abili	ties. 6	of t	he	boa	rd m	eml	bers a	re sp	eci	alized						
			in industry																	
			specialized in auditing, and																	
			knowledge, s																	
			business and																	
			objective and	though	tful d	lecisi	ions	s. A	.11 3	inc	lepend	lent	dir	ectors						
			have risk m																	
			contributions	to the	enhai	ncem	ent	of	the	Co	mpan	y's	corp	porate						
			governance. 2. Other achieve	ment st	tue.															
			•Independen			who	are	e m	emb	ers	of t	he I	Roa	rd of						
			Directors si																	
			nine years:	Achieve	ed															
			◆No more the																	
			members of consecutive				ctor	rs sh	all s	erve	e no m	ore t	han	three						
			•The number				ire s	also	emn	lov	ees of	the	Con	ทกลทุง						
			is less than	1/3 of tl	ne nur	nber	of o	dire	ctors	s: A	chieve	d	_ 011							
			◆The compo	sition o	of the	boa	rd	of o	direc	tors	s, all	of w								
			Taiwan nati	ionals, i	323%	for t	he	thre	e ind	lepe	endent	dire	ecto	rs and						
			23% for t																	
			distribution director age																	
			65 and 3 di					5 - u	J1-0	,0, 1	, and	13	ugl	-u 01 -						
			The orientation, cor					plen	nenta	atio	n of di	vers	ity	of						
			directors already inc	clude an	d are	super	rior	to t	he st	tand	lards s	et fo	orth	in						
			the Company's "Con											n the						
			future, we will cont manner depending of											ent						
			needs of the Board											CIII						
			standards of basic re											e and						
			skills, etc., to ensure	e that th	e men	ibers	of	the	Boar	rd o	f Dire	ctors	s sh							
	V		generally possess th		sary k	nowl	edg	ge, s	kills	ano	d quali	ities	to		No material					
(II) In addition to the		(II)	perform their duties			atoi-	ahl.	2 D -		\n-	ant C	\m	itt-	a in	deviations.					
Remuneration		(II)	The Company will a 2022 to integrate an																	
Committee and			such as corporate go																	
the Audit	1		1 8		,				6				3		<u> </u>					

			Operation Status (Note)		Deviations		
Item Assessed	Yes	No	Operation Status (Note) Summary Description		from the Corporate Governance Best-Practice Principles for TWSE/TPEx Listed		
					Companies and the Reasons Therefor		
Committee established according to law, has the company voluntarily established other functional	V		protection, green engineering and investment, and report to the Board of Directors at the end of the business execution and promotion. Under the sup promotion of the Board of Directors, we will contimplementation of corporate sustainable development and corporate core values.	year on the results of ervision and tinue to promote the	No material		
committees? (III) Has the Company established standards to measure the performance of			(III) The Company has conducted the performance eva of Directors for 2021 in January 2022. Parties bei of the Board operation as a whole (including func the performance of individual Board members. The conducted by the team of corporate governance be questionnaire.	ng evaluated consisted tional committees) and ne evaluation was y means of an internal	deviations.		
the Board, and does the Company implement such annually? Are the results submitted to the Board of Directors and	(including functional committees) includes five major dimensions: 1. The extent to which they participate in the operation of the company. 2. Improvement in the quality of Board decision-making. 3. The composition and structure of the Board and various functional committees. 4. Selection and continuing education of directors.						
used as references for the Director Remuneration and the nomination for reappointment?		 The measurement items of the performance evaluation of the Board made by Board members themselves comprise six major dimensions: 1. Mastery of company goals and tasks. 2. Cognition of directors' duties. 3. The extent to which they participate in the operation of the company. 4. Internal relationship management and communication. 5. Selection and continuing education of directors. 6. Internal control. 					
			 Evaluation Outcome: Outcome of the self-conducted evaluation of performance (including functional committee) 				
			Evaluation Dimension	Evaluation Outcome			
			The extent to which they participate in the operation of the company. Improvement in the quality of Board decision-making.	Beyond the standard Beyond the standard			
			The composition and structure of the Board and various functional committees.	Beyond the standard Beyond the			
			Selection and continuing education of directors.				
			Internal control.	Beyond the standard			
	 The outcome of the self-conducted evaluation by Board members are all beyond the standard. The outcome of the above evaluation was reported to the Company's 5th Board Meeting of the 22nd session on March 24, 2022. 						
	V		 When selecting or nominating an independence Company shall have based its selection on evaluation of the performance of such an in 	the outcome of	No material		
			evaluation of the performance of such an in	acpendent director.	deviations.		

				Operation Status (Note)			Deviations from the
Item Assessed	Yes	No		Corporate Governance Best-Practice Principles for TWSE/TPEx Listed Companies and the Reasons Therefor			
(IV) Does the Company regularly evaluate the independence of			Neithe with the Comp 15th E evalua condu Certifi Profes China		e a stake pendence of CPA 021. Suc proved a cle 47 of of The N he Repu	cholder ce. The As at the ch an and Jorm of blic of	THEFEIO
CPAs?			Item	Subject Matter		ply or ot	
			1	If the appointed CPA has a direct or material indirect interest in a matter that affects his or her impartiality and independence, he or she shall	Yes V	No	
			2	recuse himself or herself from the assignment. An audit, review, examination or opinion of the CPA on financial statements is important not only for formal independence, but also for substantive independence. Accordingly, members of the audit service team, other co-practicing CPAs, the firm and the firm's affiliates must maintain independence from the Company.	V		
			3	The CPA maintains the spirit of independence with integrity, fairness and objectivity (1) Integrity: The CPA performs professional services with integrity and rigor, and is honest, open and fair in professional and business relationships.	V		
				(2) Fairness and objectivity: When performing professional services, the CPA maintains an fair and objective position and avoids bias, conflict of interest or interest that may affect professional judgment. A fair and objective position includes being impartial and exercising professional due diligence between the provision of information and the user.	v		
				(3) Independence: CPA maintains an independent position, both formal and substantive, in performing and expressing an opinion on financial statements in an audit, review, examination or project review.	V		
			4	CPA independence is affected by self-interest, self- assessment, defensiveness, familiarity, and coercion.		v	
			5	A CPA's independence is affected by self-interest, meaning that he or she receives financial benefits from an audit client or has a conflict of interest with an audit client due to other interests. Reasons usually include: (1) Direct or substantial indirect financial interest with the audit client.		V	
				(2) The firm is overly dependent on a single client's fee stream.		V	
				(3) Financing or assurance activities with audit clients or their directors and supervisors.		V	
				(4) Substantial and close business relationships with audit clients.		V	
				(5) Consider the possibility of losing customers.(6) Potential employment relationship with the audit client.		V	

			Operation Status (Note)	Deviations from the			
Item Assessed	Yes	Yes No Summary Description					
			(7) Contingent public expenses related to the examination of cases.				
			(8) The discovery of material errors in the professional services reports previously provided by other members of the firm.				
			6 An accountant's independence is affected by self- assessment, which typically includes: (1) The reports or judgments issued by the CPA firm and its affiliates in cases of non-audit services are used as an important basis for the conclusion of the audit in performing the audit or review of financial information.				
			(2) A member of the audit service team is currently or has been a director, supervisor, or manager of the audit client or has a significant influence on the audit case within the last two years.				
			7 CPA independence is affected by defending, which means that members of the audit service team become defenders of the audit client's position or opinion, resulting in their objectivity being questioned. Normally includes: (1) Promote or broker audits of stocks or other securities issued by clients.				
			(2) Representing audit clients in defending legal cases or other disputes with third parties, except for those permitted by law.				
			8 Familiarity affects the CPA's judgment of independence because the close relationship with the audit client's directors, supervisors, and managers causes the CPA or audit service team members to be overly concerned with or sympathetic to the interests of the audit client. Situations that may have such an effect usually include: (1) Members of the audit service team are related to directors, supervisors, managers, or persons who have significant influence on the audit case.				
			(2) A CPA who has discharged his or her duties as a director, supervisor, or manager of an audit client within one year or more, or who has significant influence on the audit case.				
			(3) Receive gifts or special offers of significant value from audit clients or their directors, supervisors, managers or major shareholders.				
			9 The effect of coercion on an accountant's independence is when a member of the audit services team experiences or perceives intimidation from an audit client that prevents him or her from maintaining objectivity and clarifying professional doubts. Normally includes: (1) The client threatene to file a layerit				
			(1) The client threatens to file a lawsuit. (2) Threaten to revoke an appointment in a non-audit case to force the firm to choose an inappropriate accounting policy for a particular transaction.				
			(3) Threaten to discharge the appointment or reappointment of audit cases.				
			(4) Pressure on CPAs to improperly reduce the number of audits to be performed in order to reduce public expenses.				
			(5) Require the CPA to accept improper accounting policy choices by management or improper disclosures in the financial statements.				
			(6) The client's personnel act as an expert in V				

				Operation Status (Note)	Deviations from the					
	Item Assessed									
				pressuring the auditor to accept the professional	Therefor					
				judgment of a disputed issue. 10 No one has served as CPA of the Company for seven consecutive years or in a manner that would impair independence.						
				11 The Company's Independent Directors did not work for the CPA firm during the two years prior to and during their term of office.						
IV.	If the company is a publicly-listed company, does the company has sufficient qualified corporate governance personnel in place and assign a chief.	V		Board of Directors resolved at the meeting to appoint Yu-Yun LIN, Associate of the Legal Department, as the Head of Corporate Governance of the Company, who then summoned representatives from Department of Legal Affairs, Auditing Office, Secretary Office of the Board, and Office of Public Affairs to form the Corporate Governance Team. Yu-Yun LIN is qualified as a awyer (Lawyer's Certificate No. 104 Taichung No. 12093) and has served as the head of the Company's corporate affairs department at least five years, which meets the qualifications required of a corporate governance officer.	No material deviations.					
	and assign a chief corporate governance officer, to handle matters relating to corporate governance (including but not limited to providing directors and supervisors with materials necessary to perform their duties, assist directors and supervisors in legal compliance, handling matters in connection with the Board Meeting and the Shareholders' Meeting in accordance with laws and regulations, and prepare meeting minutes for the Board Meetings and the Shareholders' Meeting)?			which meets the qualifications required of a corporate governance officer. The terms of reference of the Head of Corporate Governance include, but are not limited to, the following: 1. Assist Independent Directors and Directors in general in carrying out their duties, provide necessary information and arrange for further education of Directors. 2. Assist in compliance with the procedures and resolutions of the Board of Directors and shareholders' meetings. 3. The Board of Directors shall notify the directors of the proposed agenda of the meeting seven days in advance and provide information on the meeting. The Board of Directors shall be reminded in advance of any issues that require disqualification of directors' interests and shall complete the minutes of the Board of Directors' meeting within 20 days after the meeting. Provide the material required for the directors to perform their duties. 4. Pre-registration of the date of the shareholders' meeting, preparation of the notice of the meeting, the meeting manual, and the minutes of the meeting within the deadline, and registration of changes in the articles of incorporation or re-election of directors in accordance with the law. The Head of Corporate Governance's further studies in 2021 include: The key points of internal control for the operation of the Board of Directors and functional committees, advanced seminar for Directors and Supervisors (including independent) and corporate governance executives - Analysis of corporate financial information, a course for directors and supervisors to understand: Global Risk Awareness, Corporate Social Responsibility (CSR, ESG) Model Practice Analysis, Ten Essential Lessons in Corporate Governance, Financial Investment and Commodities for Sustainable Businesses, 18 hours in total, and will continue to take courses related to corporate governance in the future.						
V.	Does the Company establish communication channels between stakeholders (including but not limited to shareholders, employees, customers and suppliers), set up a stakeholder area on	V		The Company's website (www.ckgroup.com.tw) has a stakeholder area to provide investors with a communication channel to deal with the problems stated on the left side.	No material deviations.					

				Operation Status (Note)	Deviations
	Item Assessed	Yes	No	Summary Description	from the Corporate Governance Best-Practice Principles for TWSE/TPEx Listed Companies and the Reasons Therefor
	website, and respond appropriately to important corporate social responsibility issues of concern to stakeholders.?				
VI.	Does the Company commission a professional shareholder services agency to handle matters in connection with the shareholders' meeting?	V		The Company appoints Yuanda Securities Co., Ltd. to deal with matters relating to the Shareholders' Meeting.	No material deviations.
VII.	Disclosure (I) Does the company have a corporate website to disclose both financial	V		(I) The Investor Zone on the Company's website can be accessed at: www.ckgroup.com.tw	No material deviations.
	standings and the status of corporate governance? (II) Does the company have other information disclosure channels (e.g. building an English website, appointing designated people to handle information collection and disclosure, creating a spokesman			(II) The Company has set up an English website to enhance information disclosure, assigned a designated specialist to collect and disclose information, and appointed appropriate personnel to act as spokespersons and acting spokespersons in accordance with the laws and regulations.	No material deviations.
	spokesman system, webcasting investor conferences)? (III) Does the company publish and report its annual financial report within two months after the end of a fiscal year, and publish and report its financial reports		V	(III) Currently, the Company has not published and reported its annual financial report within two months after the end of a fiscal year, or published and reported its financial reports for the first, second and third quarters before the specified deadline; however, the Company published its operating status for each month in advance according to the self-closing status.	Subject to factors of the closing procedures of the Group, the vacation at the beginning of the year, the audit procedures of CPAs, and the schedule of the Board of Directors, the Company is unable to

			Onemation Status (Note)	Deviations
Item Assessed for the first, second and third	Yes	No	Operation Status (Note) Summary Description	from the Corporate Governance Best-Practice Principles for TWSE/TPEx Listed Companies and the Reasons Therefor publish its financial
quarters as well as its operating status for each month before the specified deadline.				report in advance.
VIII. Is there any other important information to facilitate a better understanding of the Company's corporate governance practices (e.g., including but not limited to employee rights, employee wellness, investor relations, supplier relations, rights of stakeholders, directors' and supervisors' training records, the implementation of risk management policies and risk evaluation measures, the implementation of customer relations policies, and purchasing liability insurance for directors and supervisors)?	V		 (I) The Company has updated its website, at which a brief introduction to the organizational structure and members of the Board of Directors is provided, and an investor zone and stakeholders zone set up to serve as a communication channel. (III) The situation of directors and supervisors for further training is declared on MOPS according to the prescribed time schedule. (III) The Company purchases liability insurance for directors every year and declares it on MOPS as required. (IV) Cultivation plan for succession of Board members and major management: The company pays attention to the implementation of the succession plan. In addition to its excellent working ability, the successor is in line with the Company's principle of conduct of "Integrity, Optimization, Well-being and Harmony" and its values, so as to create long-term value and make the Company sustainable. Regarding the succession planning of the Board of Directors, the Company nurtures senior managers to join the Board of Directors to familiarize them with the operation of the Board of Directors and the business of each unit of the Group, and to deepen their industrial experience through job rotation. The Group currently has a number of senior management professionals, so the Company's an ample pool of talent to elect as future directors. In addition to diversity considerations, no more than one-third of the Company's directors shall be managers, and the Company shall place emphasis on gender equality and the knowledge, skills and qualities necessary to carry out its duties. Mr. Chang-shiou WU, the current Chairman, joined the management team of Chien Kuo in 2010 and has served as, Deputy Chief Executive Officer and General Manager, before joining the Board of Directors in 2012 and taking over as Chairman in 2018. At the same time, the Company continues to employ talents who have excellent strategic execution capabilities and experience in listed companies and cultivate them to take the position of key manageme	No material deviations.

			Operation Status (Note)	Deviation from the	
Item Assessed	Yes	No	Summary Description	Corpora Governa Best-Prac Principle: TWSE/T Listec Compan and th Reason Theref	ince ctice is for PEx d nies ne
			the Company shall appropriate 0.1% to 3% of such amount employees' compensation and no greater than 3% of such		
			directors' remuneration for the current year to directors, n		
			and employees. The manager's compensation includes sal		
			bonus, where the salary is based on the industry standard		
			title, rank, education, professional ability and responsibili	ties.	
			Bonus is based on manager performance evaluation items	, including	
			financial and non-financial indicators.	Company	
			The results of the statistical director evaluation by the Governance Promotion Team are as follows:	Corporate	
			Evaluation Dimension	uation	
	Outcome				
				ond the ndard	
				ond the	
				ndard	
			8	ond the	
				ndard	
				ond the	
				ndard	
			I Internal control	ond the	
			sta	ndard	
			The remuneration for the Company's Directors shall subje Article 23 of the Articles of Incorporation. The procedure		
			determining the remunerations shall be based on the resul		
			performance evaluation on the Company's Board of Direct		
			the Regulations Governing Allocation and Payment of		
			Remuneration to Directors. Except for referring to the over		
			operating performance of the Company, the future operati	ng risks	
			and development trend in the future, the evaluation of the		
			reasonable compensation shall also consider the personal		
			performance achievement and the contribution to the Con performance. The Remuneration Committee and the Boar		
			reviewed the reasonableness of the performance evaluation		
			remuneration, and regularly review the remuneration syst		
			with real operating conditions and laws and regulations, s		
			strike a balance between risk control and sustainable man		
			of the Company.		

IX. Please, based on the latest report of Corporate Governance Evaluation released by the Corporate Governance Center of TWSE, state the circumstances in which improvement has been made, and propose priorities and measures for those that have not yet improved.

Governance Assessment, with specific improvements as follows:

- 1. Enhance the English version of the notice of shareholders' meeting to be uploaded on the same day as the Chinese version
- 2. It is proposed to establish a functional committee other than the statutory one.
- 3. Amend the "The performance evaluation on the Board of Directors" to specify that the performance evaluation of the external board of directors shall be conducted at least once every 3 years, and the first external evaluation shall be conducted in 2023.

Note: Provide a brief description in the summary description column, regardless whether yes or no is selected.

(IV) Where a company has established a remuneration committee, it is required to disclose the composition, duties and implementation status of such a committee.
 The Board of the Company has decided to establish the Remuneration Committee on October 28, 2011, whose composition, duties and implementation status is as follows:
 1.Information of Members of the Remuneration Committee

	1,1111	Professional Qualifications and Experience					per	ıde			rite	ria	ı		
Title (Note 1)	Criteria Name		1	2	3	4		6			9 11	10	11	12	Number of Other Public Companies in Which the Individual is Concurrently Serving as a Remuneration Committee Member
Independent Director	Chin-pao TSAI	Has at least 5 years of work experience in the area necessary business of the Company Former Vice Director of PwC Taiwan	√	✓	√	√	√	√	✓	\	√ \	/	✓	√	3
Independent Director	Chen-yu FENG	Has at least 5 years of work experience in the area necessary business of the Company Former Director of Department of Financial & Economic Law of Chung Yuan Christian University Former Business Lawyer of SRSY Law Firm, USA Former Reporter of Interview Group of Commercial Times	✓	✓	~	✓	✓	✓	√	~	~ ,		✓	√	3
Independent Director	Li-hsing I	Has at least 5 years of work experience in the area necessary business of the Company Former Consultant of BES Engineering Corporation Former General Manager, Chien Kuo Construction Co., Ltd. Forner Responsible Person, Citygreat Information Technology Co., Ltd. Former General Manager, Ruentex Construction Co., Ltd. Former General Manager, Pinghui Construction Co., Ltd. Former General Manager, Runan Electrical Engineering Co., Ltd. Former General Manager, Lisheng Construction Co., Ltd. Former General Manager, Pengfa Construction Co., Ltd. Former General Manager, Deputy Division of RSEA Engineering Corporation	✓	~		✓ ·	√	~	✓	\	~ \		✓	✓	0

Independence Criteria: Three of the Company's remuneration committee members are all independent directors, accounting for 23% of the board members. None of the Company's directors, independent directors, or directors and independent directors are related to each other by consanguinity or by second degree of kinship, and there is no such situation as provided in Article 26-3, Paragraphs 3 and 4 of the Securities and Exchange Act.

- Note 1. In the Title column, please identify whether the person is a director, independent director or other.
- Note 2. Please tick [\(\sigma\)] the boxes below each criterion if a member meets these conditions within two years prior to being elected and during his/her term of service.
 - (1). Not an employee of the Company or any of its associates.
 - (2). Not a director or supervisor of the Company or any of its associates. The same does not apply, however, in cases where the person is an independent director of the Company, its parent company, or any subsidiary, as appointed in accordance with the Act or with the laws of the country of the parent or subsidiary.
 - (3).Not a natural-person shareholder who holds shares, together with those held by the person's spouse, minor children, or held by the person under others' names, in an aggregate amount of 1% or more of the total number of outstanding shares of the Company or is ranked in the top 10 in shareholdings.
 - (4). Not a spouse, relative within the second degree of kinship, or lineal relative within the third degree of kinship, of a managerial officer as stated in (1) or any of the persons mentioned in (2) and (3).
 - (5).Not a director, supervisor, or employee of a corporate shareholder who directly holds more than 5% of the total issued shares of the Company, or a top 5 shareholder, or a director or supervisor representative appointed by the Company in accordance with paragraph 1 or 2, Article 27 of the Company Act (excluding independent directors appointed by both the Company and its parent company, subsidiary or subsidiaries under the same parent company pursuant to this regulation or the local regulations).
 - (6).Not directors, supervisors or employees of other companies controlled by the same person holding a majority of the company's director seats or voting shares of the company. (However, this restriction shall not apply to

- independent directors appointed in accordance with the Act or the laws and regulations of the local country by, and concurrently serving as such at, a public company and its parent or subsidiary or a subsidiary of the same parent).
- (7). Not directors (governors), supervisors or employees of other companies or institutions who are the same person or spouse as the chairperson, general manager or person holding an equivalent position of the company. (However, this restriction shall not apply to independent directors appointed in accordance with the Act or the laws and regulations of the local country by, and concurrently serving as such at, a company and its parent or subsidiary or a subsidiary of the same parent).
- (8).Not any director, supervisor, officer, or shareholder holding five percent or more of the shares, of a specified company or institution that has a financial or business relationship with the company(for a particular company or institution holds more than 20%, but not exceed 50%, of the company's issued shares, and the independent directors appointed in accordance with the Act or the laws and regulations of the local country by, and concurrently serving as such at, a public company and its parent or subsidiary or a subsidiary of the same parent, shall not be restricted by this provision.)
- (9).Not any professional individual who, or an owner, partner, director, supervisor, or officer of a sole proprietorship, partnership, company, or institution that, provides auditing services to the company or any affiliate of the company, or that provides commercial, legal, financial, accounting or related services to the company or any affiliate of the company for which the provider in the past 2 years has received cumulative compensation exceeding NT\$500,000, or a spouse thereof. However, members of the special committee on remuneration, public acquisition review, or merger and acquisition who perform their functions and powers in accordance with the provisions of the Securities and Exchange Act or Business Mergers and Acquisitions Act and other relevant regulations shall not be subject to this provision.
- (10). Not having any of the circumstances as set forth in the subparagraphs of Article 30 of the Company Act.

- 2. Operations of the Remuneration Committee
 - (1) On August 13, 2021, the Company re-elected the 4th Remuneration Committee with 1 less member and 3 members in total.
 - (2) Tenure of members of the committee of the current session: August 13, 2021 to July 21, 2024. A total of 4 (A) Remuneration Committee meetings were held in 2021. The information and attendance of the members was as follows:

Title	Name	Number of Actual Attendance (B) Number of times	Attendance by Proxy Number of times	Attendance rate (%) (Note)	Remark Note
Convener	Chen-yu FENG	4	0	100%	Elected on August 13, 2021.
Member	Chin-pao TSAI	4	0	100%	Elected on August 13, 2021.
Member	Li-hsing I	4	0	100%	Elected on August 13, 2021.
Member	Kua-teng SU	2	0	100%	Dimissal on June 29, 2021

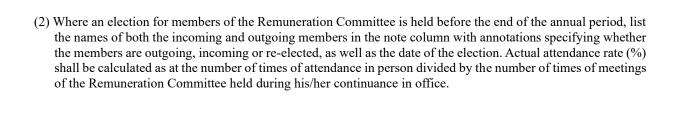
Other Required Disclosure:

- In the case that the Board declines to adopt a recommendation of the remuneration committee, or that the Board modifies the same, it shall specify the date of the meeting, session, content of the motion, resolution by the board of directors, and the Company's response to the remuneration committee's opinion (e.g., the remuneration passed by the Board of Directors exceeds the recommendation of the remuneration committee, the circumstances and cause for the difference shall be specified): None.
- II. Where there is any resolution of the Remuneration Committee to which a member objects, or on which a member has a qualified opinion, and such objection or qualified opinion is documented or reduced to a written statement, it is required to disclose the meeting date, meeting session, proposal content, opinions of all members and the response thereto: None.

III. Subject matters and resolutions of the Remuneration Committee of 2021 are as follows:

Date of Convention	Subject Matter	Resolution	Company's Handling of the opinions of members of the Audit Committee
March 25, 2021 9th meeting of the 3rd term	 I. The proposal of compensation to employees and remuneration to directors for 2020 II. The proposal of distribution of remuneration to directors for 2020. III. The proposal to revise the Company's "Endorsement/Guarantee Against the Renewal of Bank Credit Lines for Investee Companies." 	Approved by all members and reported to the Board.	Approved by all directors and by proxy present and implemented according to the meeting results. The directors have recused themselves from the discussion of the contents of the meeting and did not participate in the voting.
May 13, 2021 10th meeting of the 3rd term	I. The appointment of chief corporate governance officer.	Approved by all members and reported to the Board.	
November 12, 2021 1st meeting of the 4th term	I. The proposal of remuneration to the newly appointed chairman and general manager.	Approved by all members and reported to the Board.	
December 17, 2021 2nd meeting of the 4th term	 I. The proposal of the operating standards of year-end performance incentives in 2021. II. Proposal to increase the amount of operating profit appropriation as incentive bonus. 	Approved by all members and reported to the Board.	

Note: (1) Where a member of the Remuneration Committee resigns before the end of the annual period, the note column shall be annotated with the date of resignation. Actual attendance rate (%) shall be calculated as at the number of times of attendance in person divided by the number of times of meetings of the Remuneration Committee held during his/her continuance in office.



(V) Implementation of Promoting Sustainable Development and Deviations from the Sustainable Development Best-Practice Principles for TWSE/TPEx Listed Companies and the Reasons Thereof

Item Assessed				Implementation Status (Note 1)	Corresponds to the
	,			Summary Description	and the reasons
I.	Does the Company establish a governance structure to promote sustainable development and set up a special (part-time) unit to promote sustainable development, which is authorized by the Board of Directors to be handled by senior management, and is supervised by the Board of Directors?	V		The Office of Public Affairs, set up by the Company in the Chairman's Office immediately under the chairman of the Board, is responsible for promoting matters in connection with corporate social responsibility and ethical corporate management, and for executing policies, propagating work and promoting projects, and ensuring the Implementation of the Ethical Corporate Management Best Practice Principles by the various business units based on their job duties and scope. In 2022, to strengthen the promotion of sustainable development, it is intended to establish a dedicated unit of the Sustainable Development Committee to integrate and promote sustainable development-related issues such as corporate governance, sustainable management, human rights protection, green engineering and investment, and social welfare, and report to the Board of Directors at the end of the year on the results of business execution and promotion. Under the supervision and promotion of the Board of Directors, we will continue to promote the implementation of corporate sustainable development, integrity management and corporate core values.	No material deviations.
П.	Does the Company conduct risk assessments on environmental, social and corporate governance issues related to the Company's operations in accordance with the materiality principle, and formulate relevant risk management policies or strategies? (Note 2)			The Corporate Governance Group, Human Resources Department, Legal Department, General Affairs Department, Business Department, Technology Development Department, Procurement and Contracting Department, and Electrical and Mechanical Department of the Company jointly conduct the risk evaluation of environmental, social, and corporate governance aspects related to its operations based on the materiality principles. The Company individually evaluates the effects of the construction industry environment, information security, and climate change, and established relevant risk	No material deviations.

Item Assessed			Implementation Status (Note 1)	Corresponds to the	
Item Assessed			Summary Description	and the reasons	
			management policies to carry out cross-segment risk communication and adopt corresponding strategies in line with the cost-effect. The Company assigns a dedicated unit to execute the corresponding strategy, perform the drills for material potential risks and report the execution to the Board of Directors. For details of risk management, please refer to #page33-35# of the 2020 Sustainability Report.		
III. Environmental Issues (I) Does the Company establish proper environmental management systems based on the characteristics of their industries?	V		(I) Under the Department of Administrative General Affairs, the Company set up a material management business in charge of the establishment of a management system responsible for resource allocation, recycling and reuse of various construction sites throughout the country. Such a business is based on the spirit of the Corporate Social Responsibility Best Practice Principles and Environmental Policy, and continues to effectively implement the Company's policy on developing a sustainable environment.	No material deviations.	
(II) Does the Company endeavor to improve energy use efficiency and use renewable materials which have low impact on the environment?	V		(II) The Company adopted and implemented the "Environmental Policy" in January 2019 to fulfill its commitment to implementing environmental protection, environmental management, green procurement and energy conservation. Such a policy employs the strategy as to how to reduce the consumption of energy, paper and water resources, to manage waste recycling and to improve the energy efficiency of equipment, in order to reduce the impact on the environment during the business operation. In the future, the Company will also study environmental management system certification.	No material deviations.	
(III)Does the company assess the potential risks and opportunities brought by climate changes, both for now and in the future, and take measures to cope with?	V		(III)From 2019 onwards, the Company will incorporate climate change into its risk management procedures, and assess the impact of climate change on business operations so as to development countermeasures. Please	No material deviations.	

Item Assessed			Implementation Status (Note 1)	Corresponds to the
Helli Assessed	Yes	No	Summary Description	and the reasons
			refer to #page35, 81-83# of the 2020 Sustainability Report	
(IV)Does the Company conduct statistics on the greenhouse gas emissions, water consumption, and total weight of waste for the past two years, and correspondingly formulate policies for greenhouse gas reduction, water use reduction, or other waste management?	V		(IV)Since 2016, the Company has voluntarily conducted the greenhouse gas verification at its corporate headquarter. In 2020, CO2e was 141.13 tons, which comprised 7.76 tons of scope 1 Co2e (i.e., directly from a source owned or controlled by the Company) and 133.37 tons of scope 2 Co2e (i.e., indirect greenhouse gas emissions caused by the input of electricity, heat or steam). In 2021, CO2e was 175.9 tons, which comprised 6.09 tons of scope 1 CO2e and 170.5 tons of scope 2 CO2e. The estimated water consumption of the corporate headquarters building is 1,629 metric tons in 2020 and 1,499 metric tons in 2021 due to the impact of the COVID-19 epidemic (mainly due to the seriousness of the epidemic from May to July, the Company implemented work diversions and reduced water consumption by 7.98% annually). The Company began to calculate the amount of waste produced from 2020; the construction waste was 34,895.41 tons and the domestic waste was 6,913.25 tons. In 2021, due to increase in business volume, the construction waste was 22,104.41 tons and the domestic waste was 1,686.14 tons. In accordance with the Environmental Protection Department's construction waste management policy, the Company has commissioned professional and qualified contractors to conduct regular environmental monitoring, implement site waste separation and reduction, encourage resource recycling, promote waste separation and reduce the use of disposable containers and legal suppliers are engaged for the recycling according to the type of wastes	No material deviations.

Item Assessed				Implementation Status (Note 1)	Corresponds to the
				Summary Description	and the reasons
IV. Social Aspects (I) Does the Company formulate appropriate management policies and procedures according to relevant regulations and the International Bill of Human Rights?	V		(I)	The Company formulates its code of practice based on requirements to protect labor rights, working rights, and human rights under the labor laws and regulations and international covenants of human rights as the standards for the Company to manage and the employees to observe.	No material deviations.
(II) Does the Company establish and offer proper employee benefits (including compensation, leave, and other benefits) and reflect the business performance or results in employee compensation appropriately?	V		(II)	The Company has a comprehensive level of positions and salary system; it provides salaries more favorable than the standard within the industry for it employees, and provides year-end bonus and performance incentives according to the personal performance and operating performance of the Company; furthermore, its provides festive bonuses for the three significant Chinese festivals for employees. In addition, the Company conducts the employee performance interview twice a year, and adjustments will be made to the salaries according to employees' performance.	No material deviations.
(III)Does the Company provide a healthy and safe working environment and organize training on health and safety for its employees on a regular basis?	V		(III)	The Company sets its primary target as creating a carefree working environment. Except for passing the certification to ensure the compliance with the basic requirements under the domestic environmental regulations and international safety regulations, the Company regularly conducts safety and hygiene education or promotion, so as to ensure that all employees may fulfill the safety and hygiene work. In addition, the Company conducts medical checkups for employees every two years to ensure the physical and mental health and safety of each employee.	No material deviations.
(IV)Does the Company provide employees with an effective training program respecting career competence development?	V		(IV	The Company allows employees to plan their learning path to improve their professional skills, which also include facing the requirements and challenges for career development, and the cultivation for learning diverse functions and managing capacity related to	No material deviations.

Item Assessed			Implementation Status (Note 1)	Corresponds to the
item Assessed	Yes	No	Summary Description	and the reasons
(V) Has the Company followed relevant laws, regulations and international guidelines for issues such as the customer health and safety, customer privacy, and marketing and labeling of its products and services and established related consumer or client protection policies and grievance procedures?	V		teamwork, communication, leadership, and finance. Therefore, the Company trains the professional capacities of its employees from their on-boarding, together with core function training and management training. An occupational performance test would be conducted every quarter to understand the current staff function and the results of the development training and transfer of learning. (V) The Company provides professional customer services and strictly observes relevant laws and regulations and standards. To realize its professional services, the Company established a customer service line and disclosed the contact method on its website. Dedicated personnel would provide customer services to provide instant consultancy or dispute handling proposed by the corporate customers or end-consumers. They will explore the reason for the appeal content, provide instant corresponding disposals, and develop improvement strategies.	No material deviations.
(VI)Does the Company formulate supplier management policies that require suppliers to follow relevant regulations on issues such as environmental protection, occupational safety and health, or labor rights? How is the implementation?	V		(VI) The Company has established a stringent supplier selection assessment and evaluation operations, which require suppliers to provide documents of drawings, regulations, environmental, labor, safety and hygiene requirements for assessment. After the review, the dedicated unit would perform the contracting operations according to our procurement and contracting procedures. The requirements on the environment, occupational safety, and human rights of the Company will be clearly stated in the contract, and such requirements will be listed as one of the fulfillment conditions. Furthermore, during the construction period, the Company would regularly conduct auditing to determine whether the supplier has executed according to the contract. For any violation, the Company would request the supplier to make rectification immediately.	No material deviations.

Item Assessed			Implementation Status (Note 1)	Corresponds to the
		No	Summary Description	and the reasons
			Subsequently, the continued cooperation with the supplier will be subject to the execution and improvement of the supplier.	
V. Does the company refer to internationally recognized report preparation standards or guidance to prepare reports disclosing non-financial information of the Company, including Sustainable Development Report? Has the Company received assurance or certification of the aforesaid reports from a third party accreditation institution?	ce al sal sal sal sal sal sal sal sal sal		The Company publishes its governance information on the Market Observation Post System according to the law and sets a section exclusive for social participation and stakeholders on the Company's website. The Company started preparing its CSR Report since 2019 and officially renamed as Corporate Sustainability Report in 2021, publicly disclosed information related to the corporate social responsibility of the Company, and continued to improve the quality of disclosures made in the report, with an aim to obtain the third-party assurance or certification in the future.	No material deviations.

VI. If the Company has established the sustainable development policies based on the Sustainable Development Best-Practice Principles for TWSE/TPEx Listed Companies, please describe any deviation between the policies and their implementation:

The Company has established the "Sustainable Development Best Practice Principles" in accordance with the "Sustainable Development Best Practice Principles for TWSE/TPEx Listed Companies" and some of the provisions have been revised and approved by the 5th meeting of 22rd session of Board of Directors on March 24, 2022, and there is no difference between the actual operation and the established policies.

VII. Other important information to facilitate better understanding of the company's sustainable development practices:

Action plans and the implementation outcomes thereof of the corporate social responsibility for 2021:

- (I) Adhering to the philosophy of "Take from society, give back to society", the Company always seeks to have an in-depth understanding of what the society needs, and actively assists social welfare communities and provides necessary assistance to the disadvantaged groups.
 - 1. Scholarship Plan of the Chung Yi Social Welfare Foundation: Regularly organize fundraising activities for nursery schooling and provide the necessary resources for social welfare organizations
 - 2. Raised daily necessities for the social welfare units in need, e.g., festive food, such as moon cakes, for Chung Yi Social Welfare Foundation.
 - 3. Donate to the "Epidemic Prevention Donation Program". In response to the Genesis Social Welfare Foundation, Huashan Social Welfare Foundation, and Zenan Homeless Social Welfare Foundation, collected masks, alcohol and other epidemic prevention gifts for the lonely elders and the poor.
- (II) The Company provides employees with 2 days of paid volunteer leave each year to encourage employees to actively participate in charitable events.

Item Assessed		Implementation Status (Note 1)	Corresponds to the
	Yes No	Summary Description	and the reasons

- 1. Called employees to constitute a volunteer group to participate in the Indigence 30 Homeless Year-end Party of the Genesis Social Welfare Foundation; arranged for colleagues to assist in execution of administrative affairs at The Garden of Hope Foundation; planned, in spring and autumn, to have colleagues accompany children of Chung Yi Social Welfare Foundation for an educational tour; provided volunteer human powers for Huashan Social Welfare Foundation; and other charitable events.
- 2. In the 2021, 49 people participated in the volunteer activities of the "The Garden of Hope Foundation" and "Chung Yi Social Welfare Foundation", either as administrative volunteer or as service volunteer. The total number of service hours was 395 hours; Between 2010 and 2021, the Company has had a record of 2,238 people participating in charitable events and 9,346 hours of participation in volunteer service.
- (III)Regular celebrations of birthday gatherings and occasional family days are held to bring employees closer to each other in a joyful atmosphere, and to eliminate communication barriers between employees, so as to facilitate the Company's business development and policy implementation.
- (IV)In 2021, the Company donated NT\$500,000 to the 30th "Indigence 30" campaign launched by the Genesis Social Welfare Foundation and appropriated a budget amounted to NT\$110,000 for an educational tour of the Chung Yi Social Welfare Foundation.
- Note 1. If "Yes" is checked in the implementation status column, please explain the important policies, strategies, measures and implementation situations; if "No" is checked in the implementation status column, please explain the differences and the reasons for the differences in the "Sustainable Development Best Practice Principles for TWSE/TPEx Listed Companies" column, as well as give relevant policies, strategies and measures to counter the situation.
- Note 2. The principle of materiality refers to environmental, social and corporate governance issues that have significant impacts on the company's investors and other stakeholders.

(VI) Fulfillment of Ethical Corporate Management and Deviations from the Corporate Social Responsibility Best Practice Principles for TWSE/TPEx Listed Companies and the Reasons Thereof

Operation Status (Note)

Deviations from the Corporate Social Responsibility Best Practice Principles for TWSE/TPEx Listed Companies and the Reasons Thereof

	TWSE/TPEx Listed Companies and the Reasons Thereof							
				Operation Status (Note)	Deviations from the			
	Item Assessed		No	Summary Description	Corporate Social Responsibility Best- Practice Principles for TWSE/TPEx Listed Companies and the Reasons Thereof			
I.	Establishment of ethical corporate management policies and programs (I) Does the Company establish the ethical corporate management policies approved by the Board of Directors and specify in its rules and external documents the ethical corporate management policies and practices and the commitment of the board of directors and senior management to rigorous and thorough implementation of such policies?	V		(I) In December 2019, the Company made the 3rd amendments to its "Ethical Corporate Management Best Practice Principles," by which the directors, functional committee members, managers and all employees of the Company were required to abide, and continued to strictly review the relevant business in accordance with the principles.	No material deviations. No material deviations.			
	(II) Does the Company establish a risk assessment mechanism against unethical conduct, analyze and assess on a regular basis business activities within its business scope which are at a higher risk of being involved in unethical conduct, and establish prevention programs accordingly, which shall at least include the preventive measures specified in Paragraph 2, Article 7 of the Ethical Corporate Management Best Practice Principles for	V		(II) The Company has set precautionary measures against unethical operating risks and promulgated such measures in management meetings, which measures include the prohibition of bribing and bribery-taking, the prohibition of providing illegal political contributions, the prohibition of making improper charitable donations or sponsorships, the prohibition of employees providing or accepting unreasonable gifts, hospitality or other illegitimate benefits.	No material deviations.			
	TWSE/GTSM Listed Companies? (III) Does the Company establish policies to prevent unethical conduct with clear statements regarding relevant procedures, code of conduct, punishment for violation, rules of appeal, and the commitment to implement the policies? And does the company regularly review and amend the above policies?	V		(III) The Company regularly conducts necessary educational publicity for directors, functional committee members, managers and employees, and specifies various business regulations and e-mailboxes for filing a grievance, in order to prevent the occurrence of dishonesty. The various regulations are announced on the Company's website.				
II.	Implementation of Ethical Management (I) Does the Company assess the ethics records of whom it has a business relationship with and include business conduct and ethics-related clauses in the business contracts?	V		(I) The Company collects the bank records of the person with whom it is corresponding, and specifies in the procurement contract an ethics clause stating that contract parties must abide by the ethic management policy, and that where the counter-party involves in any unethical	No material deviations. No material deviations.			

			Operation Status (Note)	Deviations from the
Item Assessed	Yes	No	Summary Description	Corporate Social Responsibility Best- Practice Principles for TWSE/TPEx Listed Companies and the Reasons Thereof
 (II) Does the Company set up a unit that is dedicated to or tasked with promoting the company's ethical standards and reports regularly (at least once a year) to the Board of Directors the implementation of the ethical corporate management policies and prevention programs against unethical conduct? (III) Does the Company establish policies to prevent conflict of interests, provide appropriate communication and complaint channels and implement such policies properly? (IV) Does the Company establish effective accounting systems and internal control systems to implement ethical corporate management and has its internal audit unit, based on the results of the assessment of the risk of involvement in unethical conduct, devise relevant audit plans and audit the compliance with the prevention programs accordingly or entrusted a CPA to conduct the audit? (V) Does the Company provide internal and external ethical conduct training programs on a regular basis? 	V		conduct, the Company may terminate or cancel the contract there between at any time. (II) The ethical management policy is specified both in the Articles of Incorporation and on the external websites of the Company and the business group. The Legal Department, as well as the Human Resource Department, are responsible for the formulation of the ethical management policies and precautionary programs, for supervision on the implementation thereof, and for reporting to the Board of Directors at the end of each year on a regular basis. (III) The Company has set up an email-box for grievance-filing, as well as formulated its Code of Ethical Conduct, by which it conducts related business, prevents conflicts of interest, and averts unethical conducts such as pursuing ones own interest. (IV) In order to ensure the implementation of ethical management, the Company has established an effective accounting system and an internal control system, whose compliance is regularly audited by internal and external auditors.	No material deviations. No material deviations. No material deviations.
III. Implementation of the Whistle-blowing Mechanism (I) Does the Company establish specific whistle-blowing and reward systems, set up conveniently accessible whistleblowing channels, and designate responsible individuals to deal with the one being	V		Harmony" is publicized to all colleagues. (I) Employees can report violations of Ethical Corporate Management Best Practice Principles to the management and auditors through an electronic service mailbox. The Company reviews the rewards and punishments of employees based on the "Employee Rewards and	No material deviations.
whistle-blown? (II) Does the Company establish the standard operating procedures for investigating reported misconduct,	V		Punishment Regulation" and announces the relevant rewards and punishments on the internal website. (II) Abiding by the Personal Information Protection Act, the Company has established a whistle-blowing system, which serves as a proper	No material deviations.

			Operation Status (Note)	Deviations from the
Item Assessed	Yes	No	Summary Description	Corporate Social Responsibility Best- Practice Principles for TWSE/TPEx Listed Companies and the Reasons Thereof
follow-up measures to be taken after the investigation, and related confidentiality mechanisms? (III) Does the Company adopt proper measures to prevent a whistle-blower from retaliation for his/her whistle-blowing?	V		channel for whistle-blowing and requires the identity of the whistle- blower and the whistle-blowing contents be kept confidential.	
IV. Enhancing Information Disclosure Does the company establish specific whistle-blowing and reward systems, set up conveniently accessible whistleblowing channels, and designate responsible individuals to deal with the one being whistle-blown?	V		The Company's website publicly discloses its "Ethical Corporate Management Best Practice Principles" and related information, please refer to http://www.ckgroup.com.tw/.	No material deviations.

- V. If the Company has established the ethical corporate management policies based on the Ethical Corporate Management Best-Practice Principles for TWSE/TPEx Listed Companies, please describe any deviation between the policies and their implementation: No significant deviation
- VI. Other important information to facilitate a better understanding of the company's ethical corporate management policies (e.g., review and amend its policies):
 - (I) Ethical Corporate Management Action Plan:
 - 1. The Company provides the employees with the corporate culture training activity, namely the "Integrity Seminar", in which the core corporate value of "Integrity, Optimization, Well-being and Harmony" is promulgated, so as to facilitate employees' focus and implementation of the Company's core value, and to formulate and cohere the philosophy of ethical corporate management.
 - 2. In the education and training courses for new employees, the Company publicizes to them the corporate culture and ethical management, which focus on the introduction of the core value of the enterprise and the implementation of its Ethical Corporate Management Best Practice Principles.
 - 3. Amended the Employees Work Rules to promote the implementation of the Ethical Corporate Management Best Practice Principles.
 - 4. Unobstructed employee communication channels, e.g., setting up the employee communication box and a dedicated specialist, and handling face-to-face communication meetings with employees.
 - (II) Ethical Corporate Management Implementation:
 - 1.In response to COVID-19, to protect the health and safety of our employees and to comply with government regulations, we suspended the meeting this year and replaced it with online announcements and small meetings to promote our core cultural values and business philosophy.
 - 2.In January, February, September, October, November 2021, the Company organized eight sessions of training courses for new employees; each session has two hours of courses related to our corporate culture, ethical management, and internal control communication; a total of 78 employees completed the training.
 - 3.In September, October, and November of 2021, we conducted integrity training for employees to promote the foundation of honesty and responsibility and to realize the core values of the Company. A total of 8 training sessions were held, with 133 employees completing the training.

Note: Provide a brief description in the summary description column, regardless whether yes or no is selected.

(VII) Internal Control System Implementation Status

1. Statement of Internal Control System

Chien Kuo Construction Co., Ltd. Statement of Internal Control System

Date: March 24, 2022

Based on the findings of a self-assessment, Chien Kuo Construction Co. Ltd. states the following with regard to its internal control system during the year 2021:

- I. The Company acknowledges that the establishment, implementation and conservation of the internal control system are the responsibilities of the Board of Directors and the managers of the Company. The Company has constructed such a system. Our internal control is a process designed to provide reasonable assurance over the effectiveness and efficiency of our operations (including profitability, performance and safeguarding of assets), reliability, timeliness, transparency of our reporting, and compliance with applicable rulings, laws and regulations.
- II. The internal control system has inherent constraints. No matter how comprehensively designed, an effective internal control system is only capable of providing adequate assurance of achieving the three above-mentioned objectives. Moreover, the effectiveness of the internal control system may be altered due to changes in the environment and circumstances. Nevertheless, the Company's internal control system contains self-monitoring mechanisms, and the Company takes immediate remedial actions in response to any identified deficiencies.
- III. The Company evaluates the design and operating effectiveness of its internal control system based on the criteria provided in the Regulations Governing the Establishment of Internal Control Systems by Public Companies (herein below, the "Regulations"). The criteria adopted by the Regulations identify five key components of internal managerial control: (1) control environment, (2) risk assessment, (3) control activities, (4) information and communication, and (5) monitoring activities. Each component is also composed of several items. Please refer to the Regulations for the above items.
- IV. The Company has evaluated the design and operating effectiveness of its internal control system according to the aforesaid Regulations.
- V. Based on the findings of such evaluation, the Company believes that, on December 31, 2021, it has maintained, in all material respects, an effective internal control system (that includes the supervision and management of its subsidiaries), to provide reasonable assurance over its operational effectiveness and efficiency, reliability, timeliness, transparency of reporting, and compliance with applicable rulings, laws, and regulations.
- VI. This Statement is an integral part of the Company's annual report and prospectus, and will be made public. Any falsehood, concealment, or other illegality in the content made public will entail legal liability under Articles 20, 32, 171, and 174 of the Securities and Exchange Law.
- VII. This Statement was passed by the Board of Directors in their meeting held on March 24, 2022, with all the 13 directors presenting or presenting by proxy having no dissenting opinions and affirming the content of this Statement.

Chairperson: Chang-shiou WU Signature General Manager: Shi-ning DONG Signature

- 2. If CPA Was Engaged to Conduct a Special Audit of Internal Control System, Provide Its Audit Report: No occurrence, hence not applicable.
- (VIII) Any penalty inflicted by law on the company and its insiders, any penalty inflicted by the company on its insiders having non-compliance with the internal control system, the result of the penalty may have a significant impact on the shareholders' equity or securities price, the content of the penalty, major non-compliance and the improvement thereof as at the most recent fiscal year and the current fiscal year up to the publication date of the annual report: None
- (IX) Major resolutions of Shareholders' Meeting and Board Meetings as at the most recent fiscal year and the current fiscal year up to the publication date of the annual report:

1. Major resolutions of the Shareholders' Meeting

1. Passed the Company's proposal of the 2020 Business Report and Financial Statements. 2. Passed the Company's 2020 Earnings Distribution Proposal. 3. Passed the proposal to revise the Company's Articles of Incorporation. 4. Passed the proposal to amend a portion of the 2020 earnings distribution proposal has been fully executed. 2. Set August 22,	Meeting	Meeting	Major Resolutions	Review of
5. Passed the proposal to amend a portion of the Company's "Rules and Procedures of Shareholders' Meeting." 6. Passed the proposal to revise the Company's Procedures for Acquisition or Disposal of Assets. 7. To elect 13 directors (including 3 independent directors of the 22nd-term Board of Directors. dividend date; completed the distribution of cash dividends on September 3 2021. 3. Completed the	Year	Time	 Passed the Company's proposal of the 2020 Business Report and Financial Statements. Passed the Company's 2020 Earnings Distribution Proposal. Passed the proposal to revise the Company's Articles of Incorporation. Passed the proposal to amend a portion of the Company's Procedures for Election of Directors Passed the proposal to amend a portion of the Company's "Rules and Procedures of Shareholders' Meeting." Passed the proposal to revise the Company's Procedures for Acquisition or Disposal of Assets. To elect 13 directors (including 3 independent directors of the 22nd-term Board of Directors. Passed the proposal to release newly elected 	implementation 1. The 2020 earnings distribution proposal has been fully executed. 2. Set August 22, 2021 as the ex dividend date; completed the distribution of cash dividends on September 3, 2021. 3. Completed the election of 22nd

2. Important resolutions of the Board of Directors for 2021 and the year up to March 24, 2022

Date	Session		Proposal
Date March 25, 2021	Session The 15th meeting of Board of the 21st session	1. 2. 3. 4. 5. 6. 7. 8. 9.	Passed the proposal of employee compensation amount for 2020. Passed the proposal of director remuneration amount for 2020. Passed the proposal to adopt the Company's 2020 Annual Business Report, Financial Statements and Consolidated Financial Statements. Passed the Company's 2020 Earnings Distribution Proposal. Passed the proposal to revise the Company's Articles of Incorporation Passed the proposal to amend a portion of the Company's Procedures for Election of Directors. Passed the proposal to amend a portion of the Company's "Rules and Procedures of Shareholders' Meeting." Passed the proposal to revise the Company's Procedures for Acquisition or Disposal of Assets.
	The 15th	6.	1 1
Morob 25		7	
	0	7.	1 1
	21st session	8.	Passed the proposal to revise the Company's Procedures for Acquisition
		9.	Passed the proposal of "Election of the Members of Board of the 22
			Session of the Company" and listed such proposal on the agenda of the
			2021 Shareholders' Meeting.
		10.	Pass the proposal of the Shareholders' Meeting dissolving the non- competition clause imposed on new directors and their corporate
			representatives.

Date	Session		Proposal
		11.	Approved matters relating to the date, place and subject matters of the 2021 Shareholders' Meeting.
		12.	Approved matters relating to the rights of shareholders with more than 1% shareholding to propose a proposal.
		13.	Approved matters relating to the rights of shareholders with more than 1% shareholding to nominate.
		14.	Approved the nomination of candidates for the 22nd session of directors of the Company.
		15.	Approved the Company's "Statement of Internal Control System" for 2020.
		16.	Approved to obtain the right-of-use assets of properties from the related party Chien Hwei Investment Co., Ltd.
		17.	Passed the proposal to donate NT\$1.80 million to Chien Kuo Foundation For Arts And Culture.
		18.	Passed the proposal to assess the independence and competency of, and to appoint, CPAs certifying the Company's financial statements.
		19.	Passed the proposal to revise the Company's "Rules Governing the Scope of Powers of Independent Directors."
		20.	Passed the proposal to revise the Company's "Audit Committee Charter."
		21.	Passed the proposal to revise the Company's "Endorsement/Guarantee Against the Renewal of Bank Credit Lines for Investee Companies."
		22.	Passed the proposal of the opening of new securities discretionary account
			for domestic securities financial investment.
		1.	Passed the qualification review of the candidates nominated by the Company's directors (including independent directors).
	The 16th	2.	Passed the appointment of chief corporate governance officer of the Company.
May 13,	meeting of	3.	Passed the establishment of the Company's "Regulations Governing the
2021	Board of the		Preparation of Financial Statements".
	21st session	4.	Passed the proposal for capital increase of Golden Canyon II Venture Capital Investment Co., Ltd.
		5.	Passed the measures to handle the impact of the epidemic at the Company's shareholders' meeting.
		1.	Passed the proposal to adjust the date and venue of the Company's 2021 Annual Shareholders' Meeting.
	The 17th	2.	Passed the proposal to liquidate the equity of the China investee of the
July 1, 2021	meeting of Board of the		Company, Chien Ya (Suzhou) Information Technology Consultant Co., Ltd.
	21st session	3.	Passed the proposal of the Company's reinvested subsidiary "Golden
			Canyon II Venture Capital Investment Co., Ltd Procedures for
			Acquisition or Disposal of Assets".
x 1 00	The 22th	1.	Passed the election of the Chairman.
July 22,	meeting of	2.	Passed the election of the Vice Chairman.
2021	Board of the 1st session	3.	Passed the appointment of the General Manager.
	150 50551011	1.	Passed the appointment of the members of the 4th Remuneration
		1.	Committee.
		2.	Passed the proposal of the change of the Company's Accounting Manager:
August 13,	The 22th meeting of	3.	Passed the proposal of the investment in common stock of Jiayi Green Energy Co., Ltd. by the subsidiary Golden Canyon Venture Capital
2021	Board of the		Investment Co., Ltd
	2nd session	4.	Passed the provision of endorsement or guarantee for the invested
			subsidiary, Fast Dragon International Electrical Engineering Co., Ltd., for
		5.	the bank facility credit. Passed the proposal to revise the Company's "Regulations Governing"
L	I	1	1 1

Date	Session	Proposal
		Evaluation of Board Performance." 6. Passed the proposal to revise the Company's "Code of Ethical Conduct."
November 12, 2021	The 3rd meeting of 22nd session of the Board of Directors	 Passed the discussion on the remuneration of the Chairman and General Manager of the Company. Passed the change of the Company's CPA. Passed the proposal of the Company's 2022 Audit Plan. Passed the establishment of the "Risk Management Policy and Procedures".
December 17, 2021	The 22th meeting of Board of the 4th session	 Passed the proposal of the operating standards of year-end performance incentives in 2021. Passed the proposal to increase the amount of incentive bonus by allocating a certain percentage or amount based on operating profit Passed the adjustment to the investment in common stock of Jiayi Green Energy Co., Ltd. by the subsidiary Golden Canyon Venture Capital Investment Co., Ltd Passed the amendment to the Company's "Regulations Governing the Preparation of Financial Statements".
March 24, 2022	The 22th meeting of Board of the 5th session	 Passed the proposal of employee compensation amount for 2021. Passed the proposal of director remuneration amount for 2021. Approved the Company's "Statement of Internal Control System" for 2021. Passed the proposal to adopt the Company's 2021 Annual Business Report, Financial Statements and Consolidated Financial Statements. Passed the Company's 2021 Earnings Distribution Proposal. Passed the proposal to assess the independence and competency of, and to appoint, CPAs certifying the Company's financial statements. Passed the proposal to donate NT\$2 million to Chien Kuo Foundation For Arts And Culture. Passed the proposal to revise the Company's Articles of Incorporation Passed the proposal to amend a portion of the Company's "Rules and Procedures of Shareholders' Meeting." Passed the proposal to revise the Company's Procedures for Acquisition or Disposal of Assets. Approved matters relating to the date, place and subject matters of the 2022 Shareholders' Meeting. Approved matters relating to the rights of shareholders with more than 1% shareholding to propose a proposal. Passed the amendment to the Company's Corporate Social Responsibility Best Practice Principles into the Sustainable Development Best Practice Principles.

- (X) Major contents of any dissenting opinions on record or stated in a written statement made by Directors or Supervisors against major resolutions of the Directors' Meeting in the most recent fiscal year and the current fiscal year up to the publication date of the annual report: None.
- (XI) Summary of the resignation and dismissal of the Company personnel including chairman, general manager, accounting managers, finance managers, internal auditing managers, chief corporate governance officer, and R&D managers in the most recent fiscal year and the current fiscal year up to the publication date of the annual report:.

Title Name Date Date Reason for Commenced Dismissed Resignation or

				Dismissal
Accounting	Shu-Feng	November 13,	August 13,	Position
Manager	Yang	2013	2021	Adjustment

Unit: NT\$ Thousands

supervisory duties salary inspection and review.

rs include advance

payment, typing and printing expenses of NT\$135 thousand, transfer pricing report of

NT\$110 thousand, tax

refund application service fee of NT\$520 thousand, and business tax direct deduction method review

V. CPA Fees

Deloitte

Taiwan

Li-Chun Chang

Wen-chin LIN

Name of Name Non-Audit Remark **CPA** Audit Period Audit Fees Total of CPA Fees Note Firm Note 1. Reason for replacement: Accounting Firm Internal Rotation. Wen-chin LIN 2021.01.01~2021.09.06 Note 2. Human Chun-hung CHEN resources include NT\$50 thousand for non-

3,150

895

4,045

- Note 1. Where this Company replaces the CPA or accounting firm, the auditing periods of the former and successor CPA or firm shall be annotated separately with the reason for replacement noted. The accounting and non-accounting fees paid to the former and successor CPA or firm shall also be disclosed.
- Note 2. Non-audit fees shall be accompanied by a description of the services provided.

2021.09.07~2021.12.31

- (I) When the futures commission merchant changes its accounting firm and the audit fees paid for the financial year in which the change took place are lower than those paid for the financial year immediately preceding the change, the amount of the audit fees before and after the change and the reason shall be disclosed: None.
- (II) When the audit fees paid for the current financial year are lower than those paid for the immediately preceding financial year by 10 percent or more, the amount and percentage of and reason for the reduction in audit fees shall be disclosed: None.

VI. Replacement of CPA:

(I) Former CPA:

Date of Replacement	September 7, 2021						
Cause and details of the	The CPA was replaced from the 3rd quarter of 2021 due to the internal						
replacement		adjustment of the CPAs.					
			arty				
			,				
Explanation on whether it	Conditio	on	CPA	Commissioner			
is the commissioner who	Condition						
terminates or the CPA who	Active to	ermination of the	Not applicable.	Not applicable.			
rejects the commissioning	commiss		11				
	Rejection	n of (continuing)	Not applicable.	Not applicable.			
	commiss		11				
Opinion and reasons for	None						
audit report issued during							
the two past fiscal years							
containing an observation							
other than unqualified ones							
•		G	enerally Accepted Accou	anting Principles (GAAP) or			
			tivities				
		D	isclosure of financial rep	orts			
Any disagreement with the	Yes	Scope or procedure of audits					
issuer			Others				
	None	√					
	Description: Not applicable.						
Other items to be disclosed		ion. Tiot applicat					
(items that shall be	1 10110						
disclosed as prescribed by							
Article 10 Paragraph 6							
Item 1-4 to 1-7)							
(II) T1	CDA						

(II) The successor CPA:

Name of the accounting firm	Deloitte Taiwan
Name of CPA	Li-Chun Chang CPA:Wen-Chin Lin CPA
Date of commissioning	September 7, 2021
Inquiries into Accounting Treatments or Principles for Specific Transactions and Possible Opinions on Financial Statements before Appointment	None
	None

- (III) Former CPA's written reply to article 10, subparagraph 6, item 1 and item 2-3 of the regulations: Not applicable.
- VII. The Company's Chairman, General Manager, or Managers of Finance or Accounting Who Have Worked in the Firm of the CPA(s) or Its Affiliates within the Latest Fiscal Years: None.

VIII. Changes in Transfer or Pledge of Shares Made by Directors, and Managers, and Major Shareholders Holding More Than Ten Percent (10%) of the Company's Shares in 2021 and up to the Issuance Date of the Annual Report:

(I) Changes in Shareholding of Directors, Managers, and the Top 10 Major Shareholders

Title	ges in Shareholding of Di	20.	,	The closure of registrar is on April 23, 2022		
	Name	Net Change in Shareholding	Net Change in Shares Pledged	Net Change in Shareholding	Net Change in Shares Pledged	
Chairman	Chien Hwei Investment Co., Ltd.	0	650,000	0	650,000	
Corporate representative of the Chairman of the Board	Chien Hwei Investment Co., Ltd. Representative: Chang- shiou WU	0	0	0	0	
Vice Chairperson:	Chi-te CHEN	0	1,400,000	0	0	
Director	Pang-yen YANG	0	0	0	0	
Director	Chien Siang Investment Co., Ltd.	0	0	0	0	
Corporate representative of the director	Chien Siang Investment Co., Ltd. Representative: Jui-hsing TSAI	0	0	0	0	
Director	Tzu-chiang YANG	0	0	0	0	
Corporate representative of the director	Chien Hwei Investment Co., Ltd. Representative: Pai-tso SUN	0	0	0	0	
Director	Chung CHENG	0	0	0	0	
Director	Chu-hsin LEE	0	0	0	0	
Director	Chi-hsin CHEN	90,000	0	0	0	
Director	Yu-jui CHNAG	0	0	0	0	
Independent Director	Chin-pao TSAI	0	0	0	0	
Independent Director	Chen-yu FENG	0	0	0	0	
Independent Director	Li-hsing I	0	0	0	0	
General Manager	Shi-ning DONG	0	0	0	0	
Chief Financial Officer	Pai-tso SUN	0	0	0	0	
General Manager of Business Affairs Division	Chia-yu HSUEH	0	0	0	0	
Consultant	Yi-hsin PANG	0	0	0	0	
Vice General Manager	Mao-sheng KAN	0	0	0	0	
Vice General Manager	Jin-hui ZHOU	0	0	0	0	
Vice General Manager	Kuan-chun CHANG	(9,000)	0	(9,000)	0	
Vice General Manager	Wen-yun TIEN	0	0	0	0	

Title	Name	202	21	The closure of registrar is on April 23, 2022		
	Name	Net Change in Shareholding	Net Change in Shares Pledged	Net Change in Shareholding		
Vice General Manager	Kuo-feng LIN	0	0	0	0	
Vice General Manager	Jun-kuang YANG	0	0	0	0	
Vice General Manager	I-cheng LIN	0	0	0	0	
Vice General Manager	Wen-kuei CHIANG	0	0	0	0	
Vice General Manager	Wei-pin WANG	0	0	0	0	
Vice General Manager	Hsi-chun LIU	0	0	0	0	
Vice General Manager	Shih-yung TAI	2,000	0	0	0	
Assistant General Manager	Cheng-te CHOU	0	0	0	0	
Finance Manager	Ssu-chia KUNG	0	0	0	0	
Accounting Manager	Lin-Ju LIN	0	0	0	0	
Assistant General Manager	Yu-Yun Lin	0	0	0	0	
Major Shareholder	Chien Hwei Investment Co., Ltd.	0	650,000	0	650,000	

Note: Newly appointed Vice General Manager in 2021: Hsi-chun LIU, Shih-yung TAI. Newly appointed Assistant General Manager in 2021: Lin-Ju LIN, Yu-Yun Lin. 2022 New General Manager of Business Affairs Division: Chia-yu HSUEH.

- (II) Transfer of equity made by directors, managers, and the top 10 major shareholders with a counter-party who is a related party: None.
- (III) Pledge of equity made by directors, managers, and the top 10 major shareholders with a counter-party who is a related party: None.

IX. Relationship Between the Top 10 Major Shareholders

Date of Book Closure: April 23, 2022

Name (Note 1)	Personal Shareholding		Spouse & Minor Shareholding		Combined Shareholding by Nominee Arrangement		Name and Relationship Between the Company's Top Ten Shareholders, or Spouses or Relatives Within the Second Degree of Kinship (Note 3)		Remark Note
	Shares	Shareholding Ratio	Shares	Shareholding Ratio	Shares	Shareholding Ratio	Title (or name)	Relationship	
Chien Hwei Investment Co., Ltd. Chairperson: Chi-te CHEN	46,011,532	17.87%	0	0.00%	0	0.00%	Stone Publishing, Deqing Investment, Jui Huei Trading	Chairman is the same person.	-
Chi-te CHEN	18,844,139	7.32% 2,101,67	2,101,672	0.82%	0	0.00%	Daughter Chen-ching CHEN, spouse Shen-yu PANG Taiwan Cement	Relatives within second degree of kinship Director of the	-
							Corporation	Company	
Chen-ching CHEN	13,632,515	5.30%	0	0.00%	0	0 0.00%	Chi-te CHEN, Shen-yu PANG	Relatives within second degree of kinship	-
							Deqing Investment	Supervisor of the Company	
Rock Publishing Intl. Chairperson: Chi-te CHEN	8,824,783	3.43%	0	0.00%	0	0.00%	Chien Hui Investment, Deqing Investment, Jui Huei Trading	Chairman is the same person.	-
Taiwan Cement Corporation Chairperson: An-ping CHANG	7,522,235	2.92%	0	0.00%	0	0.00%	Chi-te CHEN	Chi-te Chen is the representative of the corporate director of the company.	-
Deqing Investment Co., Ltd. Chairperson: Chi-te CHEN	5,760,000 2.24%	2.24%	2.24% 0	0.00%	0	0 0.00%	Chien Hui Investment, Rock Publishing Intl., Jui Huei Trading	Chairman is the same person.	-
							Chen-ching CHEN	Supervisor of the Company	
Feng-chum, CHOU	5,615,000	2.18%	0	0.00%	0	0.00%	None	None	-

Name (Note 1)	Personal S	Shareholding		oouse & hareholding	Shar N	ombined eholding by Jominee rangement	Name and Rela Between the Compa Shareholders, or Spous Within the Second De (Note 3	ny's Top Ten ses or Relatives gree of Kinship	Remark Note
	Shares	Shareholding Ratio	Shares	Shareholding Ratio	Shares	Shareholding Ratio	Title (or name)	Relationship	
Mei-chen He	2,720,638	1.06%	0	0.00%	0	0.00%	None	None	-
Jui Huei Trading Co., Ltd. Chairman: Chi-te CHEN	2,118,629	0.82%	0	0.00%	0	0.00%	Chien Hui Investment, Deqing Investment, Rock Publishing Intl.	Chairman is the same person.	-
Shen-yu PANG	2,101,672	0.82%	18,844,139	7.32%	0	0.00%	Daughter Chen-ching CHEN, spouse Chi-te CHEN	Relatives within second degree of kinship	-

Note 1. Please separately identify the names of the top 10 shareholders and, where the shareholder is a corporation, separately list the names of the corporate shareholder and its representative.

Note 2. The calculation of shareholding ratio should separately indicate the percentage of shares held under the person's own identity, under spouse, minor children, and by nominee arrangement.

Note 3. The relationships between the shareholders listed above, including juristic persons and natural persons, shall be disclosed in accordance with the Regulations Governing the Preparation of Financial Reports by Securities Issuers.

Note 4. Shares calculated up to April 23, the book closure date.

X. Number of Shares Held and Combined Shareholding Ratio on the Same Investee by the Company, Directors, and Managers of the Company, and the Entity Directly or Indirectly Controlled by the Company

December 31, 2021 Unit: share;%

Reinvestment (Note 1)	Investment of	of the Company	Dir manage or indire	estments of vectors and ers and directly ectly controlled usinesses	Portfolio investment	
	Shares	Shareholding Ratio (%)	Shares	Shareholding Ratio (%)	Shares	Shareholding Ratio (%)
Silver Shadow Holdings Limited	21,606,157	100%	0	0%	21,606,157	100%
Golden Canyon Limited	5,881,271	100%	0	0%	5,881,271	100%
Chien Kuo Building Co., Ltd.	10,000,000	100%	0	0%	10,000,000	100%
Fast Dragon International Electrical Engineering Co., Ltd.	7,000,000	100%	0	0%	7,000,000	100%
Golden Canyon Venture Capital Investment Co., Ltd. (Note 2)	40,100,000	100%	0	0%	40,100,000	100%
Golden Canyon II Venture Capital Investment Co., Ltd. (Note 3)	20,000,000	100%	0	0%	20,000,000	100%

Note 1. Investments accounted for using the equity method

Note 2. On December 24, 2020, Golden Canyon Venture Capital Investment Co., Ltd. completed its capital increase and obtained a change of registration letter from the Taipei City Government for issuing new shares on January 12, 2021.

Note 3. Golden Canyon II Venture Capital Investment Co., Ltd. obtained a change of registration letter from the Taipei City Government for issuing new shares on July 14, 2021.

Chapter 4. Funding Status

I. Capital and Shares (I) Capitalization

Unit: NT\$

		Authorize	Authorized Capital		Capital	F	Remark Note	
Month/Year	Issue Price	Shares	Amount	Shares	Amount	Capitalization	Capital Increase by Assets Other than Cash	Others
1960.11	1,000	4,500	4,500,000	4,500	4,500,000	Establishment	None	None
1972.10	1,000	6,000	6,000,000	6,000	6,000,000	Cash increase by cash in the amount of NT\$1,500,000	None	None
1974.08	1,000	7,500	7,500,000	7,500	7,500,000	Cash increase by cash in the amount of NT\$1,500,000	None	None
1976.07	1,000	10,000	10,000,000	10,000	10,000,000	Cash increase by cash in the amount of NT\$2,500,000	None	None
1990.12	1,000	29,000	29,000,000	28,240	28,240,000	Cash increase by cash in the amount of NT\$18,240,000	None	None
1991.09	10	4,900,000	49,000,000	4,900,000	49,000,000	Cash increase by cash in the amount of NT\$20,760,000	None	None
1991.11	10	13,230,000	132,300,000	13,230,000	132,300,000	Capitalization of capital reserves in the amount of NT\$83,300,000	None	None
1992.08	10	19,183,500	191,835,000	19,183,500	191,835,000	Capitalization of earnings in the amount of NT\$59,535,000	None	None
1993.08	18.5	31,000,000	310,000,000	31,000,000	310,000,000	Capitalization of earnings in the amount of NT\$40,285,350 Capitalization of capital reserves in the amount of NT\$17,265,150 Cash increase by cash in the amount of NT\$60,614,500	None	Order Ref. No. (82) Taiwan- Finance-Securities - (1) - 30907
1995.06	10	37,000,000	370,000,000	37,000,000	370,000,000	Capitalization of earnings in the amount of NT\$46,500,000 Capitalization of capital reserves in the amount of NT\$13,500,000	None	Order Ref. No. (84) Taiwan- Finance-Securities - (1) - 37631
1997.08	12.5	81,000,000	810,000,000	48,000,000	480,000,000	Capitalization of earnings in the amount of NT\$25,900,000	None	Order Ref. No. (86) Taiwan- Finance-Securities - (1) - 52236

		Authorize	d Capital	Paid-in	Capital	R	Remark Note	
Month/Year	Issue Price	Shares	Amount	Shares	Amount	Capitalization	Capital Increase by Assets Other than Cash	Others
						Capitalization of capital reserves in the amount of NT\$37,000,000 Cash increase by cash in the amount of NT\$47,100,000		
1998.04	10	81,000,000	810,000,000	54,000,000	540,000,000	Capitalization of earnings in the amount of NT\$48,000,000 Capitalization of capital reserves in the amount of NT\$12,000,000	None	Order Ref. No. (87) Taiwan- Finance-Securities - (1) - 29218
1999.06	10	81,000,000	810,000,000	60,000,000	600,000,000	Capitalization of earnings in the amount of NT\$54,600,000 Capitalization of capital reserves in the amount of NT\$5,400,000	None	Order Ref. No. (88) Taiwan- Finance-Securities - (1) - 55260
2000.06	10	81,000,000	810,000,000	68,360,000	683,600,000	Capitalization of earnings in the amount of NT\$77,600,000 Capitalization of capital reserves in the amount of NT\$6,000,000	None	Order Ref. No. (89) Taiwan- Finance-Securities - (1) - 49386
2002.07	10	81,000,000	810,000,000	76,700,000	767,000,000	Capitalization of earnings in the amount of NT\$83,400,000	None	Order Ref. No. Taiwan-Finance-Securities - (1) - 0910137023
2003.07 2003.08	14.5	130,000,000	1,300,000,000	112,000,000	1,120,000,000	Cash increase by cash in the amount of NT\$220,000,000 Capitalization of earnings in the amount of NT\$133,000,000	None	Order Ref. No. Taiwan-Finance- Securities - (1) - 0920134781 Order Ref. No. Taiwan-Finance- Securities - (1) - 0920130288
2004.09	10	168,000,000	1,680,000,000	128,800,000	1,288,000,000	Capitalization of earnings in the amount of NT\$168,000,000	None	Order Ref. No. Financial- Supervisory-Securities - (1) - 0930132035
2005.08	10	200,000,000	2,000,000,000	136,000,000	1,360,000,000	Capitalization of earnings in the amount of NT\$72,000,000	None	Order Ref. No. Financial- Supervisory-Securities - (1) - 0940127524
2006.08	10	200,000,000	2,000,000,000	150,500,000	1,505,000,000	Capitalization of earnings in the amount of NT\$145,000,000	None	Order Ref. No. Financial- Supervisory-Securities - (1) - 0950128621

		Authorize	d Capital	Paid-in	Capital	F	Remark Note	
Month/Year	Issue Price	Shares	Amount	Shares	Amount	Capitalization	Capital Increase by Assets Other than Cash	Others
2007.08	10	200,000,000	2,000,000,000	172,800,000	1,728,000,000	Capitalization of earnings in the amount of NT\$223,000,000	None	Order Ref. No. Financial- Supervisory-Securities - (1) - 0960034768
2008.07	10	300,000,000	3,000,000,000	203,500,000	2,035,000,000	Capitalization of earnings in the amount of NT\$263,800,000 Capitalization of capital reserves in the amount of NT\$43,200,000	None	Order Ref. No. Financial- Supervisory-Securities - (1) - 0970032766
2009.07	10	300,000,000	3,000,000,000	232,782,114	2,327,821,140	Capitalization of earnings in the amount of NT\$292,821,140	None	Order Ref. No. Financial- Supervisory-Securities- Corporate-0980032911
2009.07	13	500,000,000	5,000,000,000	292,782,114	2,927,821,140	Cash increase by cash in the amount of NT\$600,000,000	None	Order Ref. No. Financial- Supervisory-Securities- Corporate-0980034517
2010.07	10	500,000,000	5,000,000,000	334,994,540	3,349,945,400	Capitalization of earnings in the amount of NT\$363,567,830 Capitalization of capital reserves in the amount of NT\$58,556,430	None	Order Ref. No. Financial- Supervisory-Securities- Corporate-0990034545
2011.06	10	500,000,000	5,000,000,000	360,119,131	3,601,191,310	Capitalization of earnings in the amount of NT\$251,245,910	None	Order Ref. No. Financial- Supervisory-Securities- Corporate-1000030069
2015.02	10	500,000,000	5,000,000,000	355,119,131	3,551,191,310	Capital reduction by means of retirement of treasury shares in the amount of NT\$50,000,000	None	Order Ref. No. Taiwan-Stock- Exchange - List Company - (1) - 10400022651
2015.05	10	500,000,000	5,000,000,000	345,119,131	3,451,191,310	Capital reduction by means of retirement of treasury shares in the amount of NT\$100,000,000	None	Order Ref. No. Financial- Supervisory-Securities-Trading- 1040021134
2015.08	10	500,000,000	5,000,000,000	338,900,131	3,389,001,310	Capital reduction by means of retirement of treasury shares in the amount of NT\$62,190,000	None	Order Ref. No. Financial- Supervisory-Securities-Trading- 1040031645
2015.11	10	500,000,000	5,000,000,000	337,900,131	3,379,001,310	Capital reduction by means of retirement of treasury shares in the amount of NT\$10,000,000.	None	Order Ref. No. Financial- Supervisory-Securities-Trading- 1040045983

		Authorize	ed Capital	Paid-in	Capital	F	Remark Note	
Month/Year	Issue Price	Shares	Amount	Shares	Amount	Capitalization	Capital Increase by Assets	Others
					-	Other than Cash		
2018.10	10	500,000,000	5,000,000,000	334,300,131	3,343,001,310	Capital reduction by means of retirement of treasury shares in the amount of NT\$36,000,000	None	Order Ref. No. Financial- Supervisory-Securities-Trading- 1040041729
2019.09	10	500,000,000	5,000,000,000	267,440,105	2,674,401,050	Capital reduction by cash in the amount of NT\$668,600,260	None	Order Ref. No. Financial- Supervisory-Securities- Corporate-1080329485
2020.08	10	500,000,000	5,000,000,000	257,440,105		Capital reduction by means of retirement of treasury shares in the amount of NT\$100,000,000	None	Order Ref. No. Financial- Supervisory-Securities- Corporate-1090343632

Unit: Share

Type of shares	Autho	Note		
Type of shares	Issued Shares	Un-issued Shares	Total	Note
Listed Common Shares	257,440,105	242,559,895	500,000,000	-

Note: The Company did not offer and issue securities by shelf registration.

(II) Composition of Shareholders

Date of Book Closure: April 23, 2022

Composition of Shareholders		Financial Institutions	Other Institutional Shareholders	Individual	Foreign Institutions and Natural Persons	Total
Number of Shareholders	0	0	177	17,097	99	17,373
Number of Shares Held	0	0	79,596,021	162,367,681	15,476,403	257,440,105
Shareholding Ratio (%)	0.00%	0.00%	30.92%	63.07%	6.01%	100.00%

(III)Shareholding Dispersion

Date of Book Closure: April 23, 2022

Range of Shares	Number of Shareholders	Number of Shares Held	Shareholding Ratio (%)
1 ~ 999	8,501	1,456,355	0.57%
1,000 ~ 5,000	5,490	13,019,449	5.06%
5,001 ~ 10,000	1,465	11,469,704	4.46%
10,001 ~ 15,000	474	5,979,802	2.32%
15,001 ~ 20,000	447	8,047,483	3.13%
20,001 ~ 30,000	315	7,948,964	3.09%
30,001 ~ 40,000	141	4,984,656	1.94%
40,001 ~ 50,000	103	4,727,613	1.84%
50,001 ~ 100,000	225	15,966,145	6.20%
100,001 ~ 200,000	102	14,548,622	5.65%
200,001 ~ 400,000	44	12,236,380	4.75%
400,001 ~ 600,000	25	11,719,721	4.55%
600,001 ~ 800,000	10	6,818,556	2.65%
800,001 ~ 1,000,000	6	5,364,764	2.08%
1,000,001 and over	25	133,151,891	51.71%
Total	17,373	257,440,105	100.00%

Note: The Company does not issue any preferred shares.

(IV)List of Major Shareholders

Date of Book Closure: April 23, 2022

		Dute of Book Closure. April 23, 2022
Shareholding Shareholder's name	Number of Shares Held	Shareholding Ratio (%)
Chien Hwei Investment Co., Ltd.	46,011,532	17.87%
Chi-te CHEN	18,844,139	7.32%
Chen-ching CHEN	13,632,515	5.30%
Rock Publishing Intl.	8,824,783	3.43%
Taiwan Cement Corporation	7,522,235	2.92%
Deqing Investment Co., Ltd.	5,760,000	2.24%
Feng-chum, CHOU	5,615,000	2.18%
Mei-chen He	2,720,638	1.06%
Jui Huei Trading Co., Ltd.	2,118,629	0.82%
Shen-yu PANG	2,101,672	0.82%

(V) Market Price, Net Worth, Earnings, and Dividends per Share and Relevant Information for the Most Recent Two Years

Item		Year	2020	2021	Current year up to March 31, 2022 (Note 8)
Market	Highest		13.65	16.4	14.30
Price per	Lowest		7.02	11.75	13.35
Share	Average		10.96	13.59	13.88
Net Worth	Before distri	bution	17.2	18.27	-
per Share	After distrib	ution (Note 2)	16.4	17.27	-
Earnings	Weighted Av	erage Shares	260,603 (thousand	257,440 (thousand	
per Share			shares)	shares)	-
per snare	Earnings per	Share (Note 1)	1.43	1.57	=
	Cash divider	nds (Note 2)	0.8	1	-
Dividends	Stock Dividends from Retained Earnings		-	-	-
per Share		Dividends from Capital Reverses	-	-	-
	Accumulated Dividends	d Undistributed	-	-	-
Datum or	Price / Earni	ngs Ratio (Note 5)	7.66	8.66	-
Return on	Price / Device	dend Ratio (Note 6)	13.7	13.59	-
Investment	Cash Divide	nd Yield Rate (Note 7)	7.3%	7.36%	-

- * If shares are distributed in connection with capitalization of earnings or capital surplus, disclose additionally information on market prices and cash dividends retroactively adjusted based on the number of shares after distribution.
 - Note 1. The highest and lowest market prices of common stock for each year are listed, and the average market price for each year is calculated based on the value and volume of transactions for each year.
 - Note 2. Please use the number of shares outstanding at the end of the year as the basis for the allocation resolved by the Board of Directors or the following annual shareholders' meeting.
 - Note 3. If there are any retroactive adjustments needed due to stock grants, earnings per share before and after the adjustment should be listed.
 - Note 4. If the conditions of issuance of equity securities provide that unpaid dividends for the current year shall be accumulated and paid in the year of earnings, the dividends accumulated and unpaid as of the current year shall be disclosed separately.
 - Note 5. P/E Ratio = Average closing price for each share for the year/earnings per share
 - Note 6. P/D Ratio = Average closing price for each share for the year/cash dividend per share
 - Note 7. Cash dividend yield = cash dividend per share/average closing price per share for the year
 - Note 8. For net worth per share and net earnings per share, data from the latest quarter that has been audited (reviewed) by a CPA up to the date of publication of the annual report should be filled. For all other columns, the Company should fill the year's information up to the date of publication of the annual report.

(VI) Dividend Policy and Implementations

- In the event that there are any earnings after the annual final accounting, such earnings shall be utilized in the first place to pay for all taxes and duties as required by law and to make up for deficits of prior years. The remaining amount, if any, shall be appropriated in the following order:
 - (1) Provide legal reserve pursuant to laws and regulations.
 - (2) Provide (or reverse) special reserves pursuant to laws and regulations or where operation requires.
 - (3) The remaining balance, along with undistributed earnings of prior years, shall be proposed by the Board of Directors for earnings distribution, which shall then be resolved by the Shareholders' Meeting.

 The Company's dividend policy shall take into account the environment and growth of the industry, long-term financial plans and optimization of shareholders' equity. Cash dividends to be appropriated shall not be less than 10% of the total dividends to be appropriated for the year.
- 2. The Company's dividend policy is determined by the Board of Directors based on its operating conditions, capital requirements, capital expenditure budget, internal and external environmental changes, and the interests of shareholders. The Company's dividend policy pursues a stable dividend distribution. Since 2015, dividends have all been distributed in cash at NT\$0.5 per share every year. On the precondition that no special circumstances exist, the Company's dividend policy will be on the principle of distributing no less than 50% of its current distributable earnings.
- 3. Proposal of dividend distribution awaiting the resolution of the Shareholders' Meeting in the current year

 The 2021 Earnings Distribution Proposal, which was determined as the following table at the Board Meeting held on March 24, 2022, will be conducted in accordance with relevant regulations after it has been approved by the Shareholders' Meeting to be held on June 21, 2022.

Chien Kuo Construction Co., Ltd. 2021 Earnings Distribution Table

Unit: NT\$

Item	Amount		
Undistributed earnings - beginning		760,675,296	
Net income	405,149,563		
Reverse from Special Capital Reserve arising from the initial	11,475,967		
adoption of TIFRS			
Remeasurement of defined benefit plans recognized under	1,854,261		
retained earnings			
Disposal of investments in equity instruments measured at fair			
value through other comprehensive income, with the cumulative	2,384,154		
gain or loss transferred directly to retained earnings			
Amount of net profit after tax for the period plus items other than net			
profit after tax for the period included in the undistributed earnings of		420,863,945	
the year			
Provision of legal reserve (10%)		(42,086,395)	
Special reserves mandatorily provided		34,565,985	
Distributable earnings - ending		1,174,018,831	
Distribution items			
Cash dividends to shareholders at NT\$1 per share		(257,440,105)	
Undistributed earnings - ending		916,578,726	

(VII) The Impact of Stock Dividend Issuance on Business Performance and Earnings per Share: Not applicable.

(VIII) Remuneration for employees and directors

- 1. Stated percentage and scope of remuneration paid to employees and directors in the Articles of Incorporation:
 - With the net income before tax (before netting off employees' compensation and directors' remuneration), the Company shall appropriate 0.1% to 3% of such amount as employees' compensation and no greater than 3% of such amount as directors' remuneration. However, in the case that the Company still has cumulative losses, a portion of the net income shall be retained in the first place to offset such losses.
 - Employees' compensation mentioned in the preceding paragraph shall be distributed in stocks or in cash to employees of subsidiaries who meet certain criteria and control, which are stipulated by the Board of Directors being authorized to do so.
- 2. The accounting treatment for the discrepancy between the actual distributed amount and the estimated amount of remuneration to directors and supervisors and compensation to employees, or of the compensation to employees paid in shares. In case a discrepancy exists between the actual distributed amount and the estimated distribution amount, such a discrepancy is accounted for as a change in accounting estimates and will be adjusted to the financial statements for the following year.
- 3. Compensation or remuneration approved by the Board of Directors:
 - (1) Compensation or remuneration paid to employees and directors in the forms of cash or shares. Where the amount differs from the estimated amount in the year of recognition, disclose the differential amount, and reasons and responses therefor. The Board of Directors of the Company resolved to distribute its pre-tax income (before netting off compensation to employees and remuneration to directors) for 2021 as follows: (a) 3% as compensation to employees in the amount of NT\$15,563 thousand; (b) 3% as remuneration to directors in the amount of NT\$15,563 thousand. The distributed amounts are identical to the estimated amounts for 2021.
 - (2) The amount of any employee compensation distributed in stocks, and the size of that amount as a percentage of the sum of the after-tax net income stated in the parent company only financial reports or individual financial reports for the current period and total employee compensation. Not applicable.
- 4. The actual distribution of employee and director compensation for the previous fiscal year (with an indication of the number of shares, monetary amount, and stock price, of the shares distributed), and, if there is any discrepancy between the actual distribution and the recognized employee or director compensation, additionally the discrepancy, cause, and how it is treated:
 - (1) The Company distributed NT\$13,686 thousand as employee compensation and NT\$13,686 thousand as remuneration to directors and supervisors for 2020.
 - (2) If there is any discrepancy between that amount and the estimated figure for the fiscal year these expenses are recognized, the discrepancy, its cause, and the status of treatment shall be disclosed. No Deviation.

- (IX) Repurchase of Shares by the Company: None.
- II. Issuance of Corporate Bonds: None.
- III. Issuance of Preferred Shares: None.
- IV. Issuance of Depository Receipts: None.
- V. Issuance of Employee Stock Options:
 - (I) The annual report shall disclose unexpired employee stock options issued by the company in existence as of the date of publication of the annual report, and shall explain the effect of such options upon shareholders' equity: None.
 - (II) The annual report shall disclose the names of top-level company executives holding employee stock options and the cumulative number of such options exercised by said executives as of the date of publication of the annual report. The annual report shall also disclose the names of the top 10 employees holding employee stock options with a subscripable amount reaching NT\$30 million, along with the cumulative number of options exercised by these ten employees, as of the date of publication of the annual report: None.
- VI. Employee Restricted Stock Awards (RSA)
 - (I) For all new RSA for which the vesting conditions have not yet been met for the full number of shares, the annual report shall disclose the status up to the date of publication of the annual report and the effect on shareholders' equity: None.
 - (II) Names and acquisition status of managerial officers who have acquired new RSA and of employees who rank among the top ten in the number of new RSA acquired, cumulative to the date of publication of the annual report: None.
- VII. Status of New Share Issuance in Connection with Mergers and Acquisitions:
 - (I) Where, during the most recent fiscal year or during the current fiscal year up to the date of publication of the annual report, the company has completed any issuance of new shares in connection with a merger or acquisition or with acquisition of shares of any other company: None.
 - (II) Where the Board of Directors has, during the most recent fiscal year or during the current fiscal year up to the date of publication of the annual report, adopted a resolution approving any issuance of shares in connection with a merger or acquisition or with acquisition of shares of any other company: None.
- VIII. Implementation of the Capital Utilization Plan: None.

Chapter 5. Operational Highlights

I. Business Contents

- (I) Business Scope
 - 1. The Company mainly engages in:
 - (1) Engineering service

A. Residential building construction

The Company is deeply engaged in the market of exquisite construction projects. We will continue to strengthen our project management to provide our customers with excellent quality, perfect and high-quality services, and to create long-term relationships of mutual trust and benefit with our customers as our ultimate goal.

B. Factory and Office Buildings

To increase the diversity of the company and to flexibly adjust to the market trend, and to increase the proportion of business acquisition in the commercial and factory office market, in order to avoid the shortage of business source due to the change of the residential market, Kin Kwok will actively pursue the business of factory office and commercial office building in 2021. In addition to the Phase IV construction for TSMC's Fab 18 in Southern Taiwan Science Park. Fox Automation Technology Plant Construction and Fubon Changchun Duplex Office Building, the Company will expand its business in the factory and commercial office markets in 2022. Subsequently, by always adhering to the quality and good service, the Company will actively deepen its engagement in the target market, and expand the construction business toward the various areas, including green energy technology plants, plant-office buildings, cloud technology rooms, logistics warehouses, etc.

C. Public Facility Construction

The Company's involvement in the construction of large-scale public facilities has a long history, from the early phase of construction of incinerators, TRA New Zuoying Station, and the auxiliary buildings of highspeed railway stations, to the construction of the main structure, internal utility and airconditioning projects of National Kaohsiung Center for the Arts (Weiwuying).

D. Mechanical and Electrical Engineering

In line with the Company's business and project management, the electrical and mechanical projects are mainly carried out by the Electrical and Mechanical Division of Chien Kuo Construction Co., Ltd. Under the above integration principle, the E&M Division continues to strengthen its E&M design and planning, system integration, and integrated construction capabilities to enhance Chien Kuo Construction's overall competitive advantage. The Company continued to deepen the usage of BIM to review, design, and output construction drawings, integrates various types of professional construction, either horizontally or vertically, during the course of construction, reduces construction interface conflicts

and specifies responsibilities, so as to ensure the quality of the project, to achieve the objectives of the owners and users.

E. Construction on a Turnkey Basis

With years of experience in contracting private housing projects, we have been in the government housing subcontracting market for many years, and our completed public housing projects, Taoyuan Chung lu No. 2 and Ruiguang Public House in Taipei, have both received the Golden Quality Award for Public Works and the Golden Security Award. The turnkey business utilizes the technology derived from the construction of Weiwuying, e.g., patented technologies such as curving rooftop, acoustics, and includes its self-developed patents, e.g., BIM automatic modeling, customized FM system, point cloud drones and camera drones, into the feedback items of turnkey business creativity, so as to extrude its differentiation and improve the competitivity in the turnkey business market. In addition to the current residential subcontracting market, the Company will increase the number of commercial and public construction subcontracting projects in 2022 to increase the diversity of subcontracting experience and to better meet the market demand.

(2) Investment Business

The Company has developed short-, medium- and long-term investment plans to improve the efficiency of capital utilization and to pursue income and enhance asset appreciation potential in a more prudent manner.

2. Planned New Products (Services)

(1) Engineering service

The Company aims the individual projects at customers who are business groups, for which the Company will provide budget assessment and construction planning, and with which the Company will establish long-term partnerships. For public construction, we have strengthened our turnkey projects (including commercial office) and have been involved in the integration since the preliminary planning stage, and have increased the number of factory and commercial office clients, offering reduced schedules and value engineering to create the most advantageous products for our clients.

(2) Mechanical and Electrical Business

Continue to recruit professional talents to enhance value differentiation, provide integrated value-added services for the whole building system, and extend the life cycle of the building to maintain perfect facility management. To widen the gap of differentiation in the industry and enhance the added value of the overall construction business and to expand to new markets, we continue to increase the business area of service technology factory this year.

(3) Construction Business

In line with urban renewal and redevelopment policies, we are actively selecting excellent residential locations for joint development, and expanding our diversification into commercial real estate.

(II)Industry Overview

1. Industry Status

(1) In the real estate market, the labor and material problems that have continued for 5 years have gradually appeared in the fourth quarter of 2021 and 2022, causing a significant increase in the cost of metal materials, masonry labor, steel formwork labor, concrete materials, etc. As a result, most of the products planned for 2020 and even public construction projects are seriously under budgeted at that time, resulting in a wave of aborted bids or stopping development. The original assessment of the construction project strategy reshuffled, and then there is a concentration of development or tender time in the second quarter to third quarter of 2022, so the construction plant energy distribution is uneven, unable to undertake too many cases at the same time. In 2022, the development and construction phase is expected to come to a halt in response to unpredictable increases in raw materials and labor.

(2) Plant Market and Commercial Office Building Market

In the factory and commercial office market, due to the impact of the global epidemic, most of the development market is based on domestic demand, and the market has shifted to the in-home economy as the main axis. In response to the in-home economy, the logistics factory or domestic-type business travel products are significantly upgraded, but still subject to fluctuations in raw material prices, resulting in stagnant development.

(3) Public construction market

Looking at the overall political and economic development in Taiwan, in addition to the existing public housing projects, the demand for public welfare construction and the development of commercial office buildings along the MRT lines has increased. However, public construction budgets are more inflexible than private construction, and it is often half a year or a year after the budget is approved by the legislature or the central government. In response to the rapid price fluctuations at this stage, prices often rise again after the budget is adjusted, resulting in repeatedly missing bids for public construction projects.

2. Industry characteristics

(1) Influenced by the government's financial policy and major public construction programs

Whenever the government changes its financial policy or reveals plans to launch major public construction, the development and the gross profits of the construction industry immediately have significant growth, fully reflecting its influence on the construction industry.

(2) High risk due to price fluctuations

During the course of construction, it is susceptible to factors such as market prospects, commodity prices and inflation. In recent years, the construction industry has been affected by the increase in commodity prices and wages, causing cost fluctuations that are difficult to manage. Risk is high under the contractual terms and costs that require the construction be completed on time.

(3) Regional and labor-intensive industries

Since most of the construction process of the construction project relies on manpower to complete, the construction industry is a labor-intensive industry. The labor of the construction industry is engaged in manual labor on a daily basis, hence the turnover rate of personnel is high and difficult to control. In addition, it is often necessary to cooperate with local subcontractors to seek local personnel, equipment and materials support. Therefore, regionality will affect costs.

(4) A wide variety of technicians

Completion of construction requires participation of a wide variety of technicians, such as: Rebar workers, formworkers, welders, and electricians and plumbers. There is a wide variety of technicians and the management interface is complex. In addition, BIM technology has been introduced in recent years. As a digital integral technology tool for civil engineering, construction, and electromechanical systems, BIM relies on personnel with professional knowledge in construction and information to solve various problems encountered in the whole life cycle.

(5) Strong relevance between industries

The construction industry is highly correlated with industries such as cement, steel, machinery, transportation and consultancy companies. Market fluctuations in various industries will also directly impact the construction industry.

(6) Poor working environment

The construction process is more dangerous than that in general workplaces. Work is affected by the climate, and the probability of occurrence of on-site occupational incidents that endanger personal safety is high.

3. Relevance between the upstream, midstream and downstream

s. The Company is in the construction industry and the downstream (user) construction industry complement each other. The upstream of the supply chain mainly consists of raw materials such as steel, gravel, earth, cement, aluminum, and crude oil. Except for sand and gravel, Taiwan has to rely on imports, so the impact will be influenced by the fluctuation of the international situation. Since 2020, ready-mixed concrete has been affected by sand and crude oil, and the price has increased one after another, resulting in an increase of more than 30% in the past three years, which has also hit the cost of the construction and building industry.

In the midstream chain, the raw materials are mainly processed to provide the construction industry with finished products for construction or assembly, and the cost impact is mainly on raw materials and manpower. Although the cost of manpower is not raw materials, the construction industry is one of the industries that cannot be assembled by fully automatic machines and cannot rely on machinery to replace manpower. At most, systematic formwork and steel reinforcement are used to reduce the use of manpower, but they cannot be completely replaced. Therefore, labor shortage will seriously affect the midstream and downstream related industries.

In the downstream chain, there are government agencies, private enterprises, construction companies, and consumers who commission the construction. However, the construction industry is part of the midstream and downstream chain and still relies on the professional division of labor, including building planning and design, construction, construction manufacturers, and the construction of building materials, decoration, materials, electrical and mechanical, and sanitary equipment required for interior decoration after the completion of the building structure

4. Development trend

(1) Develops towards large, exquisite, and smart

In recent years, under the requirements of large-scale projects, high complexity of design, high housing prices, high technical standards and exquisite decoration requirements, large-scale builders are more qualified to participate, hence BIM (Building Information Model) is introduced. As an integrated construction interface, BIM has the professional competitive advantage of improving construction technology, and can meet customer needs. In addition, the Company will strengthen cost control and establish early warning and risk assessment mechanism, to step into another trend in the construction market. Having the fastest and latest smart management or R&D system will create a brand advantage in the market.

(2) The government bidding model is shifting towards adopting the most advantageous tender, turnkey or BOT model.

In recent years, the government has continued to actively promote major public construction, of which the bidding has been encouraged to adopt the most advantageous tender to avoid the sacrifice of construction quality due to bidding. Therefore, public construction has become the battleground for large-scale construction companies. In order to avoid the phased outsourcing, in which the project quality can not be connected, more and more turnkey cases have appeared, even in the BOT case where the construction extends to the operation period. The government hopes to integrate all the teams through a single contact window, and to activate government's assets throughout the life of the building.

- (3) Adjust the construction business model in line with environmental changes Land, the material for the construction industry, has become rare. Therefore, the scale of business, human capital allocation and capital utilization need to be adjusted in line with the changes in the environment, for the purpose of steady development. This year, we will develop the regional land with future potential, track redevelopment zones with major construction themes, proper position plans, and develop and construct the development projects and special projects that have clear land ownership.
- (4) Strategic cooperation between the upstream and downstream

Construction management greatly values interface integration. In order to facilitate the progress of construction, most construction companies have long-term partnerships with their professional coordinating suppliers. In preparing a tender, it works with the professional coordinating suppliers to improve the chance of winning the bid; after winning the bid, the project will be handed over to the professional coordinating suppliers who have assisted in the preparation of the tender, thereby shortening the running-in period of the two parties. To make the project on schedule with high quality.

(5) Develop the international markets

In the face of a domestic competitive environment, a number of construction companies have recently extended to overseas markets. They left their international footprints in China, Southeast Asia, such as Vietnam, Singapore, India and other regions, actively deploying around the international market.

(6) The government actively promotes the introduction of BIM technology to major public construction

In recent years, in addition to the governments of Taipei City and New Taipei City who have recognized the trend of BIM technology, Taoyuan, Taichung, and even life insurance consortium have also begun to plan to introduce BIM to major public construction, and explicitly request that delivery standards and related matters may be specified on the tender documents at the same time. At present, BIM system has become one of the necessary tools in all public construction, which further demands that BIM can not be conducted in an outsourced manner but by a construction company having BIM capability, and that BIM be introduced to all phases (design, construction, warranty, and property management).

(7) Highly volatile prices, unable to grasp price risk, trending toward price index adjustment

Since 2020, labor shortage and the impact of sand and gravel have led to significant increases in bulk materials such as steel reinforcement, formwork, and ready-mixed concrete. From 2021 onwards, we will face a sharp rise in international metal prices, which will cause not only the structural prices to continue to rise, but also masonry labor, aluminum, stainless steel, etc. in the construction process, and the rate of increase will be even greater, causing the operating costs to be completely unaffordable. To maintain the project, the owner will gradually offer price index adjustment measures or change to a cost-plus model in order to increase the willingness of construction companies to invest in construction.

5. Competition situation

The number of domestic construction companies registered was about 18,000, about 90% of them belonged to small and medium-sized enterprises, lacking a stable financial structure and sufficient engineering staff. The Company was established in 1931. So far, with its abundant technicians and professional team, it has accumulated rich construction experience and its mastery of the project progress and quality has been recognized by the owners. The Company is a competitive supplier in the industry. We expect to develop the aluminum molding business in the factory office market to meet the needs of existing competitors and to address the needs of owners in terms of schedule and cost.

(III) Technology and R&D Overview

1. Engineering service

(1) Acoustic technology application

Based on the acoustic construction technology acquired during the construction of the National Kaohsiung Center for the Arts (Weiwuying), the Company applied for related patents, and combined the important functions of other buildings, such as fireproof, vibration isolation, etc., which will be introduced into general construction. The Company enhances the quality of its indoor sound environment according to the usage of different buildings, and establishes its image as a professional acoustic technology provider.

(2) Special curved surface application

Based on the special modeling construction technology acquired during the construction of the National Kaohsiung Center for the Arts (Weiwuying), the Company applies for related patents. By combining CAD/CAM/BIM analysis technology, the Company improves the applicability of metal

materials in the outer shell or as a special decorative object. It also considers to integrate the energy-saving design with the sunshade design of a building.

(3) MIS application

Introduced BI systems, made good use of technology tools for project management, established a common data presentation and exchange platform, reduced errors in the data transfer process, and improved the immediacy of information to accelerate the decision-making process.

(4) Construction automation application

Develop automated programs to assist BIM operations to improve the number of operations and reduce human errors. For example, the program replaces manual work to quickly convert 2D drawings into 3D models, or the program automatically finds and places floor and wall decoration materials in the model.

(5) Introduction of point cloud technology application

BIM technology in the future is bound to be closely related to construction automation. The feedback of digital information after construction must be obtained through the point cloud technology. The Company has commenced the application of this technology, for instance, scanning the sample house and the physical pipeline in the basement. Subsequent applications will continue to be developed.

(6) Introduction of aerial photography technology

In response to the needs of the turnkey project, the Company began to introduce the application of aerial photography for model-building in the design stage, so as to ensure the integration of the architectural design content with the local surroundings, and use this technology to understand the status of the existing site and the neighboring houses. It is expected that the next phase of application will focus on inspecting construction quality and occupational safety and health.

(7) New Techniques Development

With the advancement of engineering materials and consumers' demand for better quality of life, the development of new techniques will help improve the Company's image and increase its competitiveness in the market. Since 2020, we have acquired three new techniques, SD550, CK soundproof foam (5mm) floor insulation system and CK soundproof foam (8mm) floor insulation system, of which the SD550 method, which boasts high strength steel and high strength concrete, has been authorized for use in two projects.

2. R&D Results

(1) R&D project results and application status of projects in progress

The research and development direction is divided into three main axes, including construction technology refinement, construction management automation and customer service refinement. The following table shows the results for 2021.

Table 2021 R&D Project Results

_		&D Project Results
Item	Explanation	Category
CK soundproof foam	The maximum thickness of concrete floor slab is 12cm	Construction
(5mm) floor insulation	or more, or the maximum thickness of reinforced	technology
system new technique	concrete floor slab is 16cm or more. CK soundproof	refinement
	foam (5mm) of polyethylene composition is laid in 2	
	layers as soundproof material, which can reduce the	
	amount of impact sound on the surface of the floor slab	
CW 1 CC	by more than 20 dB.	C + +:
CK soundproof foam	The maximum thickness of concrete floor slab is 15cm	Construction
(8mm) floor insulation	or more, or the maximum thickness of reinforced	technology
system new technique	concrete floor slab is 19cm or more. CK soundproof	refinement
	foam (8mm) of EVA composition is laid as soundproof	
	material, which can reduce the amount of impact sound	
	on the surface of the floor slab by more than 17 dB.	
Innovative beam	To improve the efficiency of beam vibration resistant	Construction
vibration resistant	steel construction, we developed various innovative	technology
steel development	hoop designs, such as three-dimensional and one-piece	refinement
steer development		Termement
	hoop designs, and commissioned the National Center	
	for Research on Earthquake Engineering to produce test	
	bodies and conduct various vibration resistance tests.	
Precise measurement	To improve the accuracy of construction and reduce the	Construction
methods and devices	amount of stone drilling, the measurement technology	Management
	was developed to check the placement line, the accuracy	Automation
	of exterior wall formwork, the location of electrical and	
	mechanical openings and the location of reserved parts,	
	and was implemented in all ongoing projects. The	
	development is divided into two parts, the method of	
	measurement during construction and the measurement	
	~	
	support system, of which the method of measurement	
	during construction is under application for a Taiwan	
	invention patent and the measurement support system	
	has obtained a Taiwan new type patent.	
BIM Automation of	Develop automatic modeling of fire sprinkler lines and	Construction
Mechanical and	automatic modeling of water supply lines, and convert	Management
Electrical Lines	2D design drawings into 3D models for review use to	Automation
	greatly improve efficiency.	
Systems for quality	With the self-examining map as the core and the	Customer
	C 1	Service
assurance, and safety	purpose of automatically generating self-inspection	
and health APP	reports, we develop a self-inspection app for product	Refinement
	safety and security to help engineers complete key self-	
	inspection items for specific projects. The self-	
	examining map is similar to google map in that it can	
	mark the missing location and show the improvement	
	status, and further link to related photos. Currently, we	
	have developed reinforcement and formwork projects,	
	and will expand to include light partitioning,	
	waterproofing, and electrical and mechanical projects.	

Item	Explanation	Category
Smart Construction	With the advancement of AI technology, there are more	Customer
Site	successful cases of robots replacing human resources.	Service
	This project is an industry-academic project of the	Refinement
	Ministry of Science and Technology, in collaboration	
	with Professor Shang-hsien HSIEH's team at National	
	Taiwan University, to develop smart construction site	
	applications using smart imaging technology. Current	
	results include recognition of humanoid entry into	
	guarded areas; recognition of site openings and	
3D.G	construction racks.	G .
3D Construction	The BIM model is used as the basis for	Customer
Record	developing the construction record, and	Service
	users can click on structural or	Refinement
	equipment components in the 3D	
	model to obtain material information or	
construction quality assurance		
	information. The results of the project	
	were first released to the public in the	
	2020 Rui Guang Public Housing, and the	
	content was limited to residential units	
	only. The new version was expanded to	
	public areas and intended to help	
	Tucheng Youth Housing to win the	
	Golden Quality Award.	

(2) Patent

As of today, the Company has accumulated 25 domestic and foreign patents, and the year, name and country of the patent announcement are listed below.

Table Announcement of Patent

Announcement Year	Patent Title	Country
	Metal roof structure	Republic of China
	Metal roof structure	China
5 patents in 2016		Republic of China
	Composite door panel and soundproof door employing such panel	China
	Soundproof door	Republic of China
	Soundproof door	China
3 patents in 2017	Calling atmostrate	Republic of China
	Ceiling structure	China
	Steel and reinforced concrete structure	Republic of China
	Steer and remitorced concrete structure	China
6 motomto in 2019	Confined Structure	Republic of China
6 patents in 2018	Confined Structure	China
	Water guiding system under stone floor	Republic of China
	Water filtration air system	Republic of China
	Water guiding system under stone floor	China
	Water filtration air system	China
5 patents in 2019	Molding support system	Republic of China
	Dehazina Cristom	Republic of China
	Dehazing System	China
1 patent in 2020	Construction frame system	Republic of China
	Construction frame system	China
4 patents in 2021	Construction Material Delivery Methods	Republic of China
	Structural end reinforcement system	

Announcement Year Patent Title		Country
	Graphical representation of transcoding methods and devices	Republic of China
1 patent in 2022	Measurement support system	Republic of China

(IV)Short and Long Term Business Development Plans

- (1) Short-term plan- Implementation of Quality Assurance
 - A. Improve accuracy and actively secure customers who are real estate developers

The core of the construction industry is to ensure that every project in building construction undergoes rigorous construction management, that correct and rationalized construction techniques are implemented, and that consistent standards are required in every professional environment of the project. One of the most important and basic missions is to provide a safe and hygienic working environment for all employees, and ultimately to deliver the expected quality of results. Since 2015, the Company has been progressively implementing a series of quality and safety and health promotion activities, establishing a reward and punishment system, linking with employee performance awards, and strictly requiring quality and safety and health management of engineering works, thus building a solid foundation for safety and health and quality, and in recent years, the Company has repeatedly won various quality and safety and health awards, showing remarkable results.

- a. Improve business accuracy and strengthen brand image
- b. Refined service to become a strategic partner with excellent real estate developers
- c. Strengthen customer service mechanisms
- d. Exploit profession integration capabilities
- e. Optimization of procurement costs maintenance and repair operations and improvement in supplier's service quality and capabilities
- f. Strengthen capabilities regarding project management and labor occupational safety and health
- B. Deeply cultivate large-scale enterprise customers and establish long-term mutual trust and cooperation.
- C. Exploit professional design and construction integration capabilities, so as to actively develop turnkey projects and expand the scope of the Company's business.
- D. Deepen the application of BIM technology and intelligentization in construction management to expand the scope of contracting projects.
 - a. Enhance the experience of on-site practical application which leads to an added value for customers
 - b. Increase market exposure and strengthen brand image
 - c. In-depth and exquisite customization service
 - d. Provide total solution service of BIM technology integration
 - e. Establish and strengthen internal management mechanisms
- (2) Medium and Long-term plans
 - A. Continue to develop differentiated technologies of the Company and maintain long-term competitiveness

In addition to continuing to deepen BIM technology and applying patents for metal casing and acoustics products, in the future, we will gradually introduce various differentiated technologies, such as FM system embedded with BIM, point cloud combined with a model for online house visiting, BIM rapid modeling, and camera drone inspection, etc., and introduce them into the general construction business, and apply them in the construction and development, thereby creating the advantage of the Company different from other construction companies.

B. Improve the Company's intelligent technology

Combine BIM technology with FM technology for subsequent property management; possess, develop and deepen a rapid integration system capable of performing equipment maintenance, inspection, and review of the completion drawing; in addition to the existing point cloud system for electronic processing of existing pipelines and scanning of sample house to provide for property management in the future, use a camera drone to collect existing information for modeling to serve as a reference for the architects in designing, and thereby developing the architecture that suits the local surroundings the most.

C. Enhancement of the cost technology of the construction period After ensuring the high standard of project quality and safety and hygiene, the Company promotes the mastery of the key technology of project duration and cost, and does the basic work of service provider to build up the competitiveness of the Company in the market. The first priority of cost control is to ensure that the schedule is kept under control, from the support of the company's back-office departments to the on-site work of the construction site, which has an interlocking effect on the schedule. We also develop aluminum mold business to increase the efficiency of formwork construction and effectively reduce the work rate of masonry finishing to reduce the required construction time.

The Company has established a fixed mechanism to regularly review the operational processes of the Company's back-office departments to improve back-office operation time; fully utilize the web platform to accelerate communication timeliness and operational efficiency; utilize system tools to help analyze the reasonableness of the schedule and propose improvement or alternative solutions for key items; and implement value engineering assessments to achieve the goal of shortening the work schedule. To ensure that the project progress can be completed on time, the Company continues to introduce cost control, review and reduce unnecessary transaction costs, utilize alternative work methods, introduce new technologies, reduce material losses and change the logistic procurement mode, so that costs can be reasonably controlled.

D. Introduce green construction and create corporate ESG

The environment is suffering from the effects of global warming and air pollution. In response to the friendly construction industry, we will introduce "energy-saving" and "carbon-reducing" methods in the construction. For example, in terms of energy-saving, we will introduce energy-saving building design in the turnkey projects as much as possible, such as green building label, solar power recycling, rainwater recycling, elevator power regeneration and other design concepts and equipment application; in terms of carbon-reducing, we will make good use of the system aluminum formwork to replace traditional formwork, which can effectively reduce the use of wood and can be recycled multiple times to effectively achieve green-friendly construction management. For this purpose, we have established the Aluminum Mold Division to carry out the systematic use of aluminum molds, and to centralize and integrate the

work schedule of each site for deployment, so that aluminum molds can be used efficiently and economically. For example, the bid for the Kaohsiung Zuoying public housing project in 2021 was awarded at a time when raw materials were soaring, so the system was switched to aluminum moldings to cope with the price spike of formwork. After the integration of the construction schedule, we were able to bid for the Tucheng Ding Fu An Jue turnkey project and succeed the aluminum mold used in Zuoying, so that the fluctuation of the moldboard wages would have less impact in this two cases, and even increase the surplus and reduce the loss of wood through effective recycling.

E. Improve the feasibility of turnkey operations and develop exquisite turnkey operations

Apply the integrated design capability currently provided for public constructions in building development case for private enterprise, so as to provide efficient and suitable design solutions so that the owner can save the cumbersome procedures of design and construction subcontracting and obtain the most advantageous design.

(V) Intellectual Property

1. Strategies and Targets of Intellectual Property

With the development of the times, the knowledge-based economy has replaced the labor-intensive economy as the mainstream of today's generation. Taiwan has Patent Act gives the inventor a period of time to protect the rights and interests of innovative research and development technologies, and the right to restrict others from using, selling or manufacturing them during the period. The Company has patent approval since 2016 and has accumulated 25 patents passed in the recent years. The objectives of the patent application stage are described as follows.

(1) Short term goals - to enhance the advanced image of the company and limit the use of competitors

Become a new generation construction team that is technology-based, social-cared, and humanistic-aesthetics-oriented. The Company's vision is to have a certain number of patents, which is a means to create an image of technology. The government is actively promoting the upgrading of the construction industry with reference to Industry 4.0, and the public sector is paying more attention to the technology of construction plants year by year. In order to win the owner's favor when bidding, it is necessary to continuously reveal new technologies. However, the disclosure of new technologies will inevitably lead to imitation or copying by competitors. In order to prevent competitors from freely using our ideas, the most effective way is to protect innovative technologies with patents. The company is currently in this stage, and the purpose of patent application is to maintain the company's image and restrict competitors, and the cost of patent maintenance is still low.

(2) Medium-term goal - to increase the threshold for entry into the industry The government project bids reveal patents and new technologies, and have another far-reaching purpose of "raising industry standards" in addition to gaining the favor of owners. It is expected that the public sector will be informed of the technological advancement of the industry, and new ideas and technologies will be introduced into new cases in the future, so as to gradually raise the industry standard, and at the same time increase the entry barrier for the industry. To achieve this goal, we need

to accumulate patents and then use them to encircle specific targets to achieve manufacturing barriers. At this stage, the cost of patent maintenance will gradually increase, and we may consider selective patent maintenance to save costs.

(3) Long-term goal - to create new business models

In addition to restricting the industry, a good patent can also create profits by means of technology transfer. To be profitable, the patent itself must be industry-critical and unique, and the inventor usually has a leading position in the industry. The only way to get closer to this goal is to continue to innovate and accumulate patents, and to actively interact with leading academics and industries.

2. Intelligent Property Management Model

- (1) Innovations and Development
 - A. Incentives to encourage innovative ideas.
 - B. Through industry-academia collaboration, we explore the feasibility of R&D, and those with good results will be further converted into patents.
- (2) Patent Implementation Method
 - A. The Technology Development Department receives innovative ideas from company personnel.
 - B. Evaluate whether to apply for a patent at a technology development meeting.
 - C. Appoint a patent company to conduct patent search and application.
 - D. The Technology Development Department is responsible for the annual patent maintenance.

In principle, a patent for a new type shall be maintained for at least six years and a patent for an invention shall be maintained for at least nine years, and the maintenance period may be extended as appropriate for patents with derivative interests.

(3) Intellectual Property Risk Response

The intellectual property dispute is a kind of highly professional litigation. After receiving the external information, the company staff should inform the corporate affairs staff as soon as possible, and the legal director and the R&D director should form a task force and invite the patent law firm to discuss the countermeasures together.

(4) Others

The Company currently has three new methods, SD550 method, CK soundproof system (5mm) and CK soundproof foam insulation system (8mm). The SD550 method emphasizes high-strength steel and high-strength concrete, which is attractive to consumers and in line with the trend of carbon reduction, and has been favored by the industry and authorized for use in two cases. The two CK soundproof foam floor insulation systems have a price advantage over similar products in the market and have the potential to be licensed. In the future, we will continue to develop new methods and applications for the development of innovative beam vibration-resistant steel reinforcement, and strive for more smart material.

3. Patent infringement response strategies

As patent litigation is common in the technology industry, technology companies will train their reverse engineering staff to devote manpower and time to decipher whether they are being infringed. Fortunately, there are few patent lawsuits in the

domestic manufacturing industry, and it can be seen that the domestic industry adopts a roundabout policy rather than rash use of patent barriers, or the patent layout is not tight enough to achieve the effect of containment. At this stage, we need to promote our patents in public to reduce the chance of misuse by our peers, and then we need to listen to the development direction of other companies to evaluate the possibility of infringement when we communicate with the public.

II. Market, Production and Sales

(I) Market analysis

(1) Geographic areas where main products (services) are sold (provided): Projects undertaken by the Company mainly locate in northern and southern Taiwan.

(2) Market share

The domestic construction market is huge, but the market share of each construction company is very low. The Company possesses an integrated construction team, rich construction experience, excellent construction quality, BIM technology pioneer, and technology research and development abilities. We will integrate the application of the patented smart technology with the construction or turnkey business and introduce corporate ESG in the future. These favorable competitive conditions will help in the Company winning construction contracts and thereby gaining further market share.

Unit: NT\$100 million

Year	Total turnover of the construction industry	The total turnover of the Company's construction services	Market share
2017	21,465	38	0.17%
2018	23,301	40	0.17%
2019	24,806	47	0.18%
2020	26,829	67	0.25%
2021	30,732	53	0.17%

Data source: Ministry of Finance - Financial Statistics Database (number of profit-making businesses and sales).

(3) Future supply and demand situation and growth

A. Supply side

Concerning the "Project to Expand Investment in Public Works and Revitalize the Economy" proposed by the government, the government will gradually opt for the most advantageous tender and a turnkey model, and will incorporate all aspects of conditions of a construction company into the scope of contractor selection, which no longer gives priority to low costs in consideration. Therefore, the market advantage for large-scale construction companies, which have been operating steadily, is increasing. On the private construction side, large consortium, the life insurance industry and factory office business will account for a considerable portion. As the builders are restricted by government policy, a sluggish housing market and impact of raw materials, the profits of developers are significantly squeezed. Also, small-to-medium construction companies had entered the competition for construction outsourcing, leading to more intense competition. The trend will be competition in terms of

consideration and technologies. In 2022, the market will lead the trend of construction market development by raw material market movement, while the labor market will remain lacking and the planning mode of system method will be increased; when the material continues to soar, the development will be delayed until 2023, and 2022 will become a dry period for construction.

B. Demand side

- a. Looking at Taiwan's overall political and economic climate, the government will actively promote the country's major construction projects. Contributed by the facts that epidemic continues to impact, and that builders de-stocking their inventory, the supply will be higher than demand in the real-estate market in the short run.
- b. Major construction projects under planning for outsourcing include public housing projects in Taipei City, New Taipei City and Taichung City, the circled MRT system around the Taipei Metropolitan Area, cultural and creative industries, social housing, urban landscape reconstruction, and airport activation projects.
- c. The logistics factory office to respond to the epidemic brought about by the residential economy, will promote the construction of plant-office complex building to cope with the China-US trade deadlock has activated the market. Subsequently, the scientific parks and large industrial parks in various places are expected to see increasing demands for construction of plants.
- d. BOT projects, where private capital is encouraged to participate in the public construction, gradually enter the construction phase after execution of several agreements. However, whether the capital can be raised for subsequent BOT projects depends on whether the preferential policy offered by the government is able to arouse investors' confidence.
- C. According to survey statistics, the application of BIM technology is growing rapidly:
 - a. Following the New Taipei City Government, the Taipei City Government has also requested the introduction of BIM technology to public construction projects exceeding a certain amount, and will share with the New Taipei City Government the relevant BIM review platform, which will advance further to become a Taipei Consensus. In addition, Taoyuan and Taichung are catching up. For instance, they demanded BIM technology and property management system be considered in bidding for public construction projects. It can be expected that the various counties and cities will gradually demand the introduction of BIM as a necessary bidding condition.
 - b. In addition to Taipei City and New Taipei City, Taoyuan City and other counties and cities have also required that the introduction of BIM be stipulated on the tender for public construction projects in specific experimental area, or for a designated building types (such as public housing). Some institutions (such as Taipower, TRA, light railway and other competent authorities) hope to improve the quality of their projects by introducing such

technology. It's expected that there will an emerging market in this regard for the construction industry.

D. Systematic method will replace traditional method trend:
In the trend of aging population, labor replacement methods will be the future trend, the market has started to use system formwork to reduce the need for formworkers, modular steel lacing will also improve the efficiency of workers, the future will gradually lead to modular building design, so that the structure and even bathroom equipment using precast modules to reduce the need for on-site construction.

(4) Competitive niche

A. Experienced and excellent construction quality

The Company has a long history of establishment and has accumulated a considerable amount of technical capabilities and professional experience. From the early construction of reservoirs, tunnels and roads, to participation in exquisite residences, high-tech plants, hospital buildings and public construction projects such as large-scale arts and cultural centers in recent years, the Company has been highly regarded. The Company aims to compete in the markets of high-end residential buildings, commercial buildings, and public construction works.

B. Corporate image

The Company, which has been established for long, has acquired ISO certifications, as well as TOSHMS certification for its dedication to implementing environmental protection and occupational safety and health at the construction site. Such certifications help in customers' recognition of the Company's corporate image. In recent years, the Company has enhanced its corporate brand image by dedicating to developing innovative technology and improving the intelligent and technological process. In recent years, we have introduced corporate ESG to advance the path of corporate sustainability.

C. Financial ability

The construction industry is greatly affected by changes in the economy and public construction projects, hence the fluctuation in business sales and performance is inevitable. However, the Company has a steady financial structure that frees us from the effects of the sluggish economy.

- D. Construction management system informationization Informationization of systems of the construction industry is generally insufficient, whereas that of the Company regarding administrative affairs and construction affairs is mature, which is a relatively competitive niche compared with other construction companies. The Company has completed its 7-1 process control, smart management of safety and health, and technological innovation of construction drawings, etc., with the system of integrated planning and the system of construction process still advancing.
- E. A construction company mastering multiple construction technology Integrate by means of cultivating and inducing talents and with a strategy of Taiwan-based, civil engineering as major, and mechanical and electrical engineering as supplementary. Exploit funding advantage and forge a market segmentation by means of

professionalization and centralization, so as to improve competitivity and create higher added value.

(5) Favorable factors and unfavorable factors for future development and corresponding measures

A. Favorable factor

- a. Due to the customer's gradual emphasis on construction quality and construction technology, it favors a comprehensive construction company that specializes in construction engineering technology and has a corporate image and performance.
- b. The government continues to compile a large number of public construction budgets to support the construction market.
- c. In recent years, the Greater Taipei area has been promoting urban construction, contributing to development and utilization of urban land and the development of domestic real estate.
- d. Concerning the application of BIM in both the demassification market respecting general residence and in the construction phase respecting construction management and planning, the Company has no direct or comparable competitors. Moreover, The Company is experienced in executing complex projects, pioneers the execution of BIM in public construction, capable of developing customized service for owners, has the ability to implement fully, and has model-building capability of higher quality, which together constitutes a favorable factor for BIM development.

B. Unfavorable factors

- a. Judging from the fierce competition in the construction contracting market, the uncertainty of the fluctuations in the prices of raw materials and building materials and the shortage of professional contractor and human resources, profit margins for construction contractors will not significantly recover.
- b. The housing market has returned to fundamentals. The high purchase burden and low transaction volume will suppress the growth of the housing market.
- c. In view of the reduction in the private construction market, it is expected that the construction companies within the industry will most probably compete with low rate.
- d. BIM currently has no clear market regulatory mechanism. Those that provide BIM technical services in the market are of uneven quality. Although the Company is confident in surpassing its rivals in quality, the customers who are seeking BIM services for the first time still have no ability to distinguish the quality of the suppliers.

C. Countermeasures

a. Target market strategy

In the face of fierce competition in the construction industry, the Company is aiming at the customers sitting within its target markets, e.g., the selection of listed high-quality builders and consortium customers, or builders who possess the criteria necessary for large and difficult government public buildings and for development of luxurious buildings, and contracts for their exquisite residence projects; upgrade the existing technical level

and introduce new technical talents; enter existing markets respecting new aspects, new products and new regions; strive for urban renewal, joint construction, vibration isolation, green energy, green buildings, smart buildings, hospitals, and commercial real estate. And strengthen customer service with professionalism and quality to establish a stable source and customer base.

- b. Establish good construction quality and reputation
 Adhere to the Company's core values of "integrity" and establish
 a good construction quality and reputation. The Company, which
 has a long stood as a listed company, will make good use of
 financial advantages and build customer confidence in the
 Company.
- c. Strengthen the accumulation of professional and technical experience
- d. Through diversified construction projects, accumulate various construction experiences, establish core competitiveness of long-term operation, upgrade the technical capabilities to improve the past or existing complex construction methods, such as the development of aluminum mold business and innovative work methods, and introduce new technical talents, so as to achieve the goal of technological optimization and technological expansion to reduce costs and improve competitiveness. Increase cost competitiveness

Strengthen organizational effectiveness and strengthen cost control to reduce costs and maintain profit margins. Enhance added value and open up new markets through brand management.

e. Strategic alliance

Obtain the following advantages through a strategic alliance, either an industry alliance or a horizontal alliance:

- (a) Professional combination: Strive for and complete the target market performance.
- (b) Knowledge transfer process: In addition to improving professional integration capabilities, strengthen self-management ability.
- (c) Risk sharing: Share risks such as costs under the uncertainty of the business environment,

(II) Usage and Manufacturing Processes for the Company's Main Products

Product item	Important use	Production process
Residential projects, technology plants, public buildings, medical buildings, commercial buildings, and turnkey cases.	Satisfy construction needs for residence and business operation	Construction: Product production process 1. Ordinary contracted construction Business Development → Estimation Work → Submit a Tender (Bargaining) → Win a Bid and Sign an Agreement → Construction Budget → Construction Plan → Purchase of Materials, Machine Tools, Manpower Arrangement → Construction Management → Completion Process → Review after Completion. 2. Construction on a Turnkey Basis Business Development → Evaluation Work→Preliminary Design→ Estimation Work→ Submit a Tender (Competition) → Win a Bid and Sign an Agreement→ Basic design and detail design→ Construction Budget → Construction Plan → Purchase of Materials, Machine Tools, Manpower Arrangement → Construction Management → Completion Process → Review after Completion.

(III) The Supply Status of the Major Raw Materials:

The main raw materials for construction work are steel (structure), concrete, cement, sand and gravel, metal materials, and professional contracting work. Recently, the price fluctuations of international metals are very high, so we will use the contract mode of price index adjustment or cost plus compensation to the owner.

(IV)List of principal suppliers and clients in the last two years

1. Customers and suppliers who have accounted for more than 10% of the total amount of purchase and sales in the last two years

Unit: NT\$ Thousands

	Unit. N15 Thousa					1 ψ 1 Housanus		
		20		2	2021			
			Ratio to net annual	Relationships			Ratio to	Relationships
Item	Name	Amount	sales [%]	with the	Name	Amount	net annual	with the
				issuer			sales [%]	issuer
1	Customer	800,879	11.84%	None	Customer	987,901	18.55%	None
	A				A			
2	Customer	735,555	10.88%	None	Customer	832,239	15.62%	None
	В				В			
3	Customer	585,888	8.66%	None	Customer	725,916	13.63%	None
	C				C			
4	Customer	629,681	9.31%	None	Customer	684,094	12.84%	None
	D				D			
5	Customer	862,406	12.75%	None	Customer	503,409	9.45%	None
	E				Е			
6	Customer	1,300,628	19.23%	None	Customer	215,864	4.05%	None
	F				F			
7	Customer	1,117,447	16.52%	None	Customer	155,726	2.92%	None
	G				G			
	Others	730,334	10.80%	None	Others	1,221,282	22.93%	None
	Net sales	6,762,818	100.00%		Net sales	5,326,431	100.00%	

Note 1. Reason for increase or decrease: The Company is mainly a construction services industry and thus not applicable.

Note 2. Until the date of publication of the annual report, a company whose stock is listed on the stock exchange or traded over the counter, shall disclose the most recent financial statement audited or attested by the CPA, if any.

2. List of principal suppliers (including subcontractors) and clients in the last two years

Purchase from suppliers does not exceed 10% of the total purchase over the past two years.

(V) Production Volume and Value of the Last Two Years

Unit: NT\$ Thousands

Year	2020			2021		
Production volume and production value Main Product		Production volume	Production Value	Production capacity	Production volume	Production Value
Construction services (including electromechanical service)	-	-	6,250,214	-	-	4,701,962
Others	-	-	90			95
Total	-	-	6,250,304	-	-	4,702,057

Note: Since there is no specific unit of measurement, its production capacity and output cannot be clearly attributed, and thus is not listed.

(VI) Sales volume and value in the last two years

Unit: NT\$ Thousands

				11100 1 (1 ¢ 1 110 000 0011 000	
Year	2	020	2021		
Sales volume	Ta	iwan	Taiwan		
and sales value					
varue	Volume	Value	Volume	Value	
Main products					
Construction services (including electromechanical service)	-	6,762,457	-	5,326,133	
Others	-	361	-	298	
Total	-	6,762,818	-	5,326,431	

Note: Since there is no specific unit of measurement, its sales volume cannot be clearly attributed, and thus is not listed.

III. Number of Employees Employed for the Two Most Recent Fiscal Years and the Current Fiscal Year Up to the Date of Publication of the Annual Report

	Tibeat feat of to the Bate of Laoneation of the Limitar Report						
Year		2020	2021	Current year up to March 31, 2022			
NI	- C	Direct labor	296	276	277		
Number		Indirect labor	161	170	172		
Employe	ees	Total	457	446	449		
Average ag	Average age		41.92	42.71	42.33		
Average se	rvice	years	4.9	5.37	5.26		
A 1 .	Doctor		1.09%	1.12%	1.11%		
Academic distribution ratio	Mas	ter	20.35%	22.42%	21.38%		
	Coll	ege	63.46%	59.42%	60.8%		
TatlO	Seni	ior high school	6.78%	6.05%	6.24%		

Year	2020	2021	Current year up to March 31, 2022
Lower than Senior high school	8.32%	10.99%	10.47%

Note: The annual data shall be updated as of the publication date of this annual report.

IV. Environmental Expenditure

(I) Total damages due to environmental pollution in the most recent fiscal year and as of March 31, 2022:

Unit: NT\$ Thousands

Date	Official Letter No.	Violation of provisions	Violation of regulations contents	Amount
2020.05.20	Order Ref. No. Kao- Hsiung-Evironmenta- Inspection-Water-30-109- 10013	Water Pollution Control Act	Waste water flowing into the gutter	52.5
2020.09.17	Order Ref. No. New- Taipei-Environment- Inspection-41-109- 121981	Violated Article 27, the Waste Disposal Act	September 17, 2020: Vehicle from the external construction contaminated the public road	1.2
2020.11.09	Order Ref. No. Waste-40- 109-121	Article 27, Waste Disposal Act	Residual soil and rock contaminated the public road	3.6
2021.05.01	Order Ref. No. Noise-22- 110-070030	Violated Article 8 of Noise Control	Prohibition of the use of motorized machinery on holidays	3
2021.05.01	Order Ref. No. Noise-22- 110-070031	Violated Article 8 of Noise Control	Prohibition of the use of motorized machinery on holidays	3
2021.05.29	Order Ref. No. Noise-22- 110-070035	Violated Article 8 of Noise Control	Prohibition of the use of motorized machinery on holidays	3
2021.09.07	Order Ref. No. New- Taipei-Environment-Air- 1101756759	Violations of air pollution in construction projects totaled 38 points	Without setting up a spill-proof seat, without covering the dust cloth, without setting up a car wash table and without cleaning the car path	48
2021.09.25	Order Ref. No. Noise-22- 110-100014	Violated Article 9 of Noise Control	Crushing operation noise prevention	72
2021.09.30	Order Ref. No. Noise-22- 110-100089	Violated Article 9 of Noise Control	Crushing operation noise prevention	126
2021.10.30	Order Ref. No. New- Taipei-Environment- Inspection-22-110- 120051	Violated Article 8 of Noise Control	Prohibition of the use of motorized machinery on holidays	3
2021.11.27	Order Ref. No. Noise-22- 111-010122	Violated Article 8 of Noise Control	Prohibition of the use of motorized machinery on holidays	3
Total				318.3

(II) Countermeasures taken and possible expenditures:

1. Noise:

Countermeasure: A portion of the projects (e.g., diaphragm wall construction, concrete grouting works) required continued operation, which lasted till the night and resulted in the penalties. In addition to maintaining good relationships with neighbors, it is necessary to control the progress of the project and reduce nighttime construction.

Possible expenses: No materially additional expenses.

2. Environmental pollution (road):

Countermeasure: Set up a car wash station at the entrance and exit. Vehicles may leave the site only after cleaning the tires and the car body at the car wash station; the entrance and exit of the gate is designated to be the responsibility

area for the security personnel; Strengthen the inspection of access control and cleaning operation of the vehicles at the gate; and improve the cleanness of the road by spreading water thereon.

Possible expenses: No materially additional expenses.

3. Runoff wastewater discharge:

Countermeasure: Set a settling basin at the appropriate location in the site to intercept unnecessary impurities in the runoff wastewater, and require the site to manage the use of oil to avoid contaminating the soil and water.

Possible expenses: No materially additional expenses.

V. Labor Relations

- (I) List any employee benefit plans, continuing education, training, retirement systems, and the status of their implementation, and the status of labor-management agreements and measures for preserving employees' rights and interests;
 - 1. Employee benefit plans

The Company has an Employee Welfare Committee to implement various welfare measures. In addition to implementing labor insurance and health insurance according to government regulations, the Company also provides group insurance for employees, as well as travel gifts or subsidies, child education subsidies, birthday gifts, marriage allowance, and funeral allowance, employee education and training, and employee stock-sharing and bonussharing. In the concrete business in China, in addition to paying social insurance funds and provident funds in accordance with government regulations, the Company also insured employers' liability insurance for employees, and provides them with holiday gifts, birthday gifts, wedding and funeral allowances, and employee education and training.

2. Employee continuing education and its implementation In order to improve the quality of work and provide opportunities for employees to pursue continuous training, the Company has established employee training regulations, encouraged employees to continue their

education, and provided training subsidies for continuous education.

3. Employee training and implementation status

In order to encourage employees to continue to learn and grow, the Company arranges internal training and external training for employees, so that the knowledge and experience of employees are more solid and refined due to continuous learning and training. The implementation situation is as follows:

The results of the 2021 training are as follows:

The results of the 2021 training are as follows.				
Total hours	Expense			
3,032 hours of internal				
training	NT\$935 Thousands			
536 hours of external	, , , , ,			
training				

4. Pension system and implementation situation

The Company has established a "Supervisory Committee of Workers' Retirement Fund" to provide for the contribution, payment and management of labor retirement reserves. It has also established Employee Retirement Plans in accordance with the Labor Standards Law to protect employees' rights and interests. The Company makes a monthly contribution equal to 2% of the monthly salary of employees who have opted for the old pension system to the retirement reserves, deposited in a designated account with the Trust Department of Bank of Taiwan. Employees who qualify for the criteria may

apply to the Supervisory Committee of Workers' Retirement Fund in accordance with relevant regulations.

From July 1, 2005 onwards, the Company also makes a monthly contribution equal to 6% of the monthly salary of employees who have opted for the new pension system to the individual retirement account of employees in accordance with the Labor Pension Act.

5. Labor-management cooperation

The Company attaches great importance to the opinions of employees, and has an employee discussion area to encourage them to participate in the provision of suggestions, so as to understand their opinions on the management system and the welfare system, which may be rendered as a reference for future improvement. Consequently, the relationship between employers and employees has been harmonious so far.

6. Secure employees rights and interests

In order to protect the rights and interests of employees, improve the lives of employees, and improve the channels for labor-management communication, the Company has established the Labor-management Committee according to law, which is responsible for coordinating matters concerning employment, improvement in labor conditions, and welfares.

In addition, to protect the health of our employees and in response to COVID-19 epidemic, Chien Kuo Construction set up an epidemic prevention and response team at the beginning of the epidemic to activate the epidemic prevention mechanism. During Alert Level 3, the following measures were enhanced: (1) Introduce face recognition card clocking equipment and integrate body temperature measurement function to reduce the risk of exposure to infection; (2) Implement off-site office and work triage for employees, and provide paid vaccination leave and vaccination care leave for employees as needed; (3) Purchase quick screening reagents for employees to conduct screening when necessary; (4) Provide employees with "special compensation during prevention of epidemic" and additional "statutory infectious disease health insurance" to stabilize employees' lives.

(II) List any loss sustained as a result of labor disputes in the most recent fiscal year, and during the current fiscal year up to the date of publication of the annual report, disclose an estimate of losses incurred to date or likely to be incurred in the future, and indicate mitigation measures being or to be taken:

As at 2021 and the current year up to the publication date of the annual report, the Company did not suffer any losses arising from material labor disputes, and maintained a good relationship with employees.

VI. Information Security Management

- (I) The Company's Information Security Policy is available on the Corporate Governance section of the Company's website.

 The Company's current information security risk management framework is as follows:
 - 1. The Information Technology Department is responsible for information security, which is responsible for "planning, promotion, auditing, education and promotion" and is responsible for the implementation of information security prevention, crisis notification and crisis handling mechanisms, as well as the maintenance, management and version control of information security regulations, and holds regular monthly meetings to review and track important work matters.
 - 2. The Audit Office is the supervisory unit for information security monitoring and is responsible for "supervision", formulating relevant audit plans and operating procedures, conducting internal audits, compiling audit reports and recommendations, and following up on the implementation of corrective and preventive measures.
 - 3. In the part of information security policy promotion and information security measures introduction, the organization operation mode PDCA cycle management is adopted to ensure the achievement of information security objectives and continuous improvement.

The specific management plan currently adopted for information security is as follows:

Type	Information	Explanation	Related Operations	
	security			
	features			
Authority	Confidentiality	Personnel account	1. Personnel account	
Management		and management	privilege management	
		measures of	audit	
		authority	2. Periodic check of	
		management	personnel account	
			permissions	
Access	Confidentiality	Control measures for	3. Internal and external	
control		personnel access to	access control measures	
		internal and external	4. Operation behavior track	
		systems	record analysis	
External	Availability	Computer virus	1. Virus protection and	
threats	Completeness	protection measures	malware detection	
			2. Emails hide computer	
			virus propaganda	
			3. Replace the old firewall	
			and mail filtering system	
System	Availability	Disposal measures in	1. Data backup measures, on	
availability	Completeness	case of system	and off-site backup and	
		service interruption	offline backup	
			mechanism	
			2. Regular disaster recovery	
			drills	

(II) As of the publication date of the annual report for 2021, the Company had no material information security incidents.

VII. Important Contracts

The contracting parties, major content, restrictive clauses, and the commencement dates and expiration dates of supply/distribution contracts, technical cooperation contracts, engineering/construction contracts, long-term loan contracts, and other contracts that would affect shareholders' equity, where said contracts were either still effective as of the date of publication of the annual report, or expired in the most recent fiscal year

Type of contracts	Party	Commencement Date or construction period	Main contents	Restrictions:
Medium- long-term loans	Land Bank of Taiwan, Xinzhuang Branch	July 13, 2017 ~ July 12, 2022	As land acquisition funds	According to the credit contract
Construction contract	Department of Urban Development, Taipei City Government	March 2019 to January 2023	New Construction of Social Housing in Wanhua District, Taipei	None
Construction contract	Office of Housing Development, Taoyuan	October 2019 to January 2023	New Construction of Social Housing in Yangmei District and Ping Township, Taoyuan City	None
Construction contract	Cathay Real Estate Development Co., Ltd.	November 2019 to October 2023	New Construction of Assembled Residence in Beitou District, Taipei	None
Construction contract	Fox Automation Technology Inc.	October 2020~September 2022	New Plant Construction in Zhunan Township, Miaoli County	None
Construction contract	National Center for Housing and Urban Renewal	April 2021~February 2025	New Construction of Social Housing in Zuoying District, Kaohsiung City	None
Construction contract	Cathay Real Estate Development Co., Ltd.	October 2021~April 2025	New Construction of Assembled Residence in Nangang District, Taipei	None
Construction contract	National Center for Housing and Urban Renewal	November 2021~September 2026	New Construction of Social Housing in Tucheng District, New Taipei City	None

Chapter 6. Financial Highlights

- I. Condensed Balance Sheet and Income Statement for the Last Five Fiscal Years
 - (I) Condensed Balance Sheet and Condensed Statement of Comprehensive Income (Consolidated)

Condensed Balance Sheets

	Year		Most Recen	t 5-Year Financial I	nformation	,
Item		2017	2018	2019	2020	2021
Current as	sets	8,372,425	8,111,422	7,647,907	8,074,911	7,514,014
Property, p		232,151	191,066	126,042	33,577	33,847
Intangible		0	0	0	0	0
Other asse	ts	1,344,046	1,110,975	769,480	673,364	797,209
Total asset	S	9,948,622	9,413,463	8,543,429	8,781,852	8,345,070
Current	Before distribution	3,713,689	2,996,300	2,606,006	3,284,836	3,073,753
liabilities	After Distribution (Note 3)	3,880,839	3,163,450	2,739,726	3,490,788	3,331,193
Non-curre	nt liabilities	1,329,361	1,455,898	1,581,671	1,068,365	568,739
T 4 1	Before distribution	5,043,050	4,452,198	4,187,677	4,353,201	3,642,492
Total Liabilities	After Distribution (Note 3)	5,210,200	4,619,348	4,321,397	4,559,153	3,899,932
Equity attr shareholde parent con		4,895,217	4,949,473	4,348,740	4,428,651	4,702,578
Capital	•	3,379,001	3,343,001	2,674,401	2,574,401	2,574,401
Additional capital	paid-in	200,462	201,627	201,627	204,852	204,852
Retained	Before distribution	1,417,768	1,462,023	1,476,801	1,707,664	1,911,101
Earnings	After distribution (Note 3)	1,250,618	1,294,873	1,343,081	1,501,712	1,653,661
Others		(67,179)	(57,178)	(4,089)	(58,266)	12,224
Treasury S		(34,835)	0	0	0	0
Non-control interests		10,355	11,792	7,012	0	0
Total	Before distribution	4,905,572	4,961,265	4,355,752	4,428,651	4,702,578
Total Equity	After distribution (Note 3)	4,738,422	4,794,115	4,222,032	4,222,699	4,445,138
	2021 11	. 10 11.4	41. 4	('C' 11 CDA	·	

Note 1. The 2021 consolidated financial statements were audited and certified by CPAs.

Note 2. As of the printing date of the annual report, there is no financial statements for the 1st quarter of 2022 that have been reviewed by a CPA.

Note 3. The earnings appropriation for 2021 has been resolved by the Board of Directors on March 24, 2022 and has not yet been resolved by the shareholders at the annual shareholders' meeting.

Consolidated Statements of Comprehensive Income

				Omt. 141	ψ Thousanus			
Year	Most Recent 5-Year Financial Information							
Item	2017	2018	2019	2020	2021			
Operating revenue	5,733,908	6,824,128	4,773,012	6,762,818	5,326,431			
Gross profit	545,628	741,759	341,133	512,514	624,374			
Operating profit or loss	216,327	360,280	71,003	221,871	286,020			
Non-operating income and expenses	44,156	14,843	45,549	161,941	259,686			
Profit before tax of continuing operations	260,483	375,123	116,552	383,812	545,706			
Net income (loss) of continuing operations	172,173	207,708	51,336	301,975	405,150			
Loss of discontinuing operation	0	0	128,228	72,769	0			
Net Income (Loss)	172,173	207,708	179,564	374,744	405,150			
Other comprehensive income (net value after tax) for the period	(121,706)	16,707	55,382	(63,499)	74,729			
Total comprehensive income	50,467	224,415	234,946	311,245	479,879			
Net income (loss) attributable to shareholders of the parent company	171,178	205,671	179,635	373,905	405,150			
Net income (loss) attributable to non- controlling interest	995	2,037	(71)	839	0			
Total comprehensive income attributable to shareholders of the parent company	49,472	222,378	235,017	310,406	479,879			
Total comprehensive income attributable to non-controlling interests	995	2,037	(71)	839	0			
Earnings per Share	0.51	0.62	0.57	1.43	1.57			

Note 1. The 2021 consolidated financial statements were audited and certified by CPAs .

Note 2.As of the printing date of the annual report, there is no financial statements for the 1st quarter of 2022 that have been reviewed by a CPA .

(II) Condensed Balance Sheet and Condensed Statement of Comprehensive Income (Standalone)

Condensed Balance Sheets

	Year		Most Recent	5-Year Financial		T THOUSANGS
Item		2017	2018	2019	2020	2021
Current asset	s	2,764,914	2,423,641	2,885,300	3,820,458	3,598,960
Property, plant, and equipment		37,132	33,526	33,053	31,262	32,357
Intangible assets		0	0	0	0	0
Other assets		5,973,406	5,781,607	4,994,786	4,430,514	4,725,978
Total assets		8,775,452	8,238,774	7,913,139	8,282,234	8,357,295
Current liabilities	Before distribution	2,550,936	1,837,272	1,999,590	2,793,237	3,090,219
	After distribution (Note 2)	2,718,086	2,004,422	2,133,310	2,999,189	3,347,659
Non-current	liabilities	1,329,299	1,452,029	1,564,809	1,060,346	564,498
Total Liabilities	Before distribution	3,880,235	3,289,301	3,564,399	3,853,583	3,654,717
	After distribution (Note 2)	4,047,385	3,456,451	3,698,119	4,059,535	3,912,157
Equity attribushareholders company		4,895,217	4,949,473	4,348,740	4,428,651	4,702,578
Capital		3,379,001	3,343,001	2,674,401	2,574,401	2,574,401
Additional pa	aid-in capital	200,462	201,627	201,627	204,852	204,852
Retained	Before distribution	1,417,768	1,462,023	1,476,801	1,707,664	1,911,101
Earnings	After distribution (Note 2)	1,250,618	1,294,873	1,343,081	1,501,712	1,653,661
Others		(67,179)	(57,178)	(4,089)	(58,266)	12,224
Treasury Stoo	ck	(34,835)	0	0	0	0
Non-controll:	ing interests	0	0	0	0	0
	Before distribution	4,895,217	4,949,473	4,348,740	4,428,651	4,702,578
Total Equity	After distribution (Note 2)	4,728,067	4,782,323	4,215,020	4,222,699	4,445,138

Note 1. As of the printing date of the annual report, there is no financial statements for the 1st quarter of 2022 that have been reviewed by a CPA.

Note 2. The earnings appropriation for 2021 has been resolved by the Board of Directors on March 24, 2022 and has not yet been resolved by the shareholders at the annual shareholders' meeting.

Consolidated Statements of Comprehensive Income

Unit: NT\$ Thousands

Year		Most Recent 5-Year Financial Information						
Item	2017	2018	2019	2020	2021			
Operating revenue	3,778,110	3,932,756	4,756,126	6,753,748	5,318,630			
Gross profit	296,108	300,682	315,254	453,465	570,176			
Operating profit or loss	90,864	60,151	72,349	180,689	270,692			
Non-operating income and expenses	110,222	230,261	172,614	248,169	216,979			
Net income (loss) before tax of continuing operations	201,086	290,412	244,963	428,858	487,671			
Net income (loss) of continuing operations	171,178	205,671	179,635	373,905	405,150			
Loss of discontinuing operation	0	0	0	0	0			
Net Income (Loss)	171,178	205,671	179,635	373,905	405,150			
Other comprehensive income (loss) in this period	(121,706)	16,707	55,382	(63,499)	74,729			
(net value after tax)	49,472	222,378	235,017	310,406	479,879			
Total comprehensive income	0.51	0.62	0.57	1.43	1.57			

Note 1. As of the printing date of the annual report, there is no financial statements for the 1st quarter of 2022 that have been reviewed by a CPA.

(III) CPA Names and Audit Opinions

Year of Certification	Name of Accounting Firm:	Name of CPA	Auditors' Opinions	Remark Note
2017	Deloitte & Touche Taiwan Accounting Firm	I-wen WANG Yu-wei FAN	Consolidated: Unqualified opinion Standalone: Unqualified opinion	-
2018	Deloitte & Touche Taiwan Accounting Firm	I-wen WANG Yu-wei FAN	Consolidated: Unqualified opinion Standalone: Unqualified opinion	1
2019	Deloitte & Touche Taiwan Accounting Firm	I-wen WANG Wen-chin LIN	Consolidated: Unqualified opinion Standalone: Unqualified opinion	1
2020	Deloitte & Touche Taiwan Accounting Firm		Consolidated: Unqualified opinion Standalone: Unqualified opinion	-
2021	Deloitte Taiwan	Li-Chun Chang Wen-chin LIN	Consolidated: Unqualified opinion Standalone: Unqualified opinion	-

II. Financial Analysis for the Last Five Fiscal Years (I)Financial Analysis - International Financial Reporting Standards

Financial Analysis - Consolidated

	Year	Financial Analysis for the Last Five Fiscal Years						
Items (Note	2)	2017	2018	2019	2020	2021		
1101115 (1 + 0 10 1	Debt to asset ratio	50.69	47.30	49.02	49.57	43.65		
Financial structure (%)	Ratio of long-term capital to property, plants and equipment	2,685.72	3,358.61	4,710.67	16,371.37	15,573.96		
	Current ratio	225.45	270.71	293.47	245.82	244.46		
Solvency (%)		195.18	232.51	286.99	229.81	225.04		
,	Interest coverage ratio	9.38	15.23	8.09	33.50	60.19		
	Average receivables turnover ratio (times)	2.30	2.55	1.89	4.50	11.22		
	Average collection days	159	143	193	81	33		
	Inventory turnover rate (times)	Not applicable.	Not applicable.	Not applicable.	Not applicable.	Not applicable.		
Management	Average payables turnover ratio (times)	2.92	2.83	2.25	3.40	2.68		
ability	Average inventory turnover days	Not applicable.	Not applicable.	Not applicable.	Not applicable.	Not applicable.		
	Property, plant, and equipment (PP&E) turnover ratio (times)	22.07	32.25	30.1	84.74	158.00		
	Total asset turnover ratio (times)	0.61	0.70	0.53	0.78	0.62		
	Return on assets (%)	2.10	2.36	2.15	4.44	4.82		
	Return on equity (%)	3.47	4.21	3.85	8.53	8.87		
Profitability	Ratio of income before tax to paid-in capital (%)	7.71	11.22	4.36	14.91	21.20		
	Net income to sales (%)	3.00	3.04	2.84	5.54	7.61		
	Earnings per Share	0.51	0.62	0.57	1.43	1.57		
	Cash flow ratio (%)	(12.04)	6.54	29.07	39.23	18.75		
Cash Flow	Cash flow adequacy ratio (%)	12.24	8.33	111.45	172.63	159.41		
	Cash flow reinvestment ratio (%)	(10.22)	0.46	9.83	21.26	7.10		
T arrana aa	Operating leverage	26.51	18.94	67.22	30.48	18.62		
Leverage	Financial leverage	1.17	1.08	1.30	1.06	1.03		

- I. Reasons for any changes in financial ratios up to 20% in the past two years:
 - 1. Profit growth and increase in non-operating income/interest coverage ratio/net income ratio/earnings per share/operating leverage ratio in 2021.
 - 2. The disposal of the concrete subsidiary in 2020 resulted in an average decrease in plant and equipment/increase in turnover of property and plant equipment.
 - 3. From 2021 onwards, the increase was mainly due to the shorter collection days for the plant and housing cases/increase in receivable turnover rate/payable turnover rate/property, plant and equipment turnover rate/cash flow ratio.
 - 4. Net cash provided by operating activities decreased, resulting in lower cash flow ratio.

Note 2. The financial ratio calculation formula is as follows:

II.

Note 1. As of the printing date of the annual report, there is no financial statements for the 1st quarter of 2022 that have been reviewed by a CPA.

- 1. Financial structure
 - (1) Debt to asset ratio = total debts / total assets.
 - (2) Ratio of Long-term capital to property, plant and equipment = (total equity + non-current liabilities) / net property, plant and equipment.
- 2. Liquidity (%)
 - (1) Current ratio = Current assets / Current liabilities.
 - (2) Quick ratio = (Current asset inventories) / Current liabilities
 - (3) Interest coverage ratio = Earnings before interests and taxes (EBIT) / Interest expenses over this period
- 3. Management ability
 - (1) Receivables turnover ratio (including accounts receivables and notes receivables resulting from business operations) = Net sales / Average accounts receivable in various periods (including accounts receivables and notes receivables resulting from business operations).
 - (2) Average collection days = 365 / Receivables turnover ratio.
 - (3) Inventory turnover ratio = Cost to sales / Average inventory value
 - (4) Payables turnover ratio (including accounts payables and notes payables resulting from business operations) = Costs to sales / Average accounts payables in various periods (including accounts payables and notes payables resulting from business operations).
 - (5) Average inventory turnover days = 365 / Inventory turnover ratio.
 - (6) Property, plant, and equipment (PP&E) turnover ratio = Net sales / Average value of PP&E
 - (7) Total asset turnover ratio = net sales / average total assets.
- 4. Profitability
 - (1) Return on assets (ROA) = [Post-tax profit or loss + Interest expenses x (1 interest rates)] / Average total asset value.
 - (2) Return on Equity (ROE) = Post-tax profit or loss / Average total equity value.
 - (3) Net income to sales ratio = Post-tax profit and loss / Net sales.
 - (4) Earnings per share = (Income or loss attributable to owners of parent company Dividends on preferred shares) / Weighted average number of issued shares.
- 5. Cash Flow
 - (1) Cash flow ratio = net operating cash flow / current liabilities.
 - (2) Net cash flow adequacy ratio = Net operating cash flow in the most recent five years / (Capital expenditures + Inventory increase + Cash dividend) in the most recent five years.
 - (3) Cash re-investment ratio = (Net operating cash flow cash dividend) / (gross property, plant and equipment + long-term investment + other non-current assets + working capital).
- 6. Leverage:
 - (1) (A) Operating leverage = (Net operating income Changes in operating costs and expenses)/Operating income.
 - (2) Financial leverage = Operating income / (Operating income Interest expenses).

Financial Analysis - Standalone

	Year	Fina	ncial Analysi	s for the Last	Five Fiscal	Years
Items (No	te 2)	2017	2018	2019	2020	2021
E 1	Debt to asset ratio	44.22	39.92	45.04	46.53	43.73
Financial structure (%)	Ratio of long-term capital to property, plants and equipment	16,763.21	19,094.14	17,891.11	17,558.05	16,278.01
C - 1	Current ratio	108.39	131.92	144.29	136.78	116.46
Solvency	Quick ratio	92.24	102.11	132.27	117.54	96.82
(%)	Interest coverage ratio	7.47	12.02	16.86	39.70	54.66
	Average receivables turnover ratio (times)	6.47	9.13	10.82	13.67	15.92
	Average collection days	56	40	34	27	23
	Inventory turnover rate	Not	Not	Not	Not	Not
	(times)	applicable.	applicable.	applicable.	applicable.	applicable.
Management	Average payables turnover ratio (times)	3.03	2.97	3.27	3.58	2.57
ability	Average inventory turnover	Not	Not	Not	Not	Not
	days	applicable.	applicable.	applicable.	applicable.	applicable.
	Property, plant, and equipment (PP&E) turnover ratio (times)	134.89	111.32	142.87	210.02	167.20
	Total asset turnover ratio (times)	0.44	0.46	0.59	0.83	0.64
	Return on assets (%)	2.31	2.67	2.38	4.73	4.96
	Return on equity (%)	3.46	4.18	3.86	8.52	8.87
Profitability	Ratio of income before tax to paid-in capital (%)	5.95	8.69	9.16	16.66	18.94
	Net income to sales (%)	4.53	5.23	3.78	5.54	7.62
	Earnings per Share	0.51	0.62	0.57	1.43	1.57
	Cash flow ratio (%)	(18.24)	(16.14)	17.49	11.82	8.02
Cash Flow	Cash flow adequacy ratio (%)	(29.45)	(55.19)	(3.74)	45.58	11.90
Casii Fiow	Cash flow reinvestment ratio (%)	(10.97)	(7.34)	3.11	3.62	0.80
I avama aa	Operating leverage	41.58	65.38	65.74	37.38	19.65
Leverage	Financial leverage	1.52	1.78	1.27	1.07	1.03

Reasons for any changes in financial ratios up to 20% in the past two years:

^{1.} The growth of earnings in 2021 resulted in an increase in the interest coverage ratio and profitability flow ratio.

^{2.} The decrease in revenue in 2021 resulted in a decrease in property, plant and equipment turnover, cash flow and operating leverage.

Note 1. As of the printing date of the annual report, there is no financial statements for the 1st quarter of 2022 that have been reviewed by a CPA.

Note 2. The financial ratio calculation formula is as follows:

- 1. Financial structure
 - (1) Debt to asset ratio = total debts / total assets.
 - (2) Ratio of Long-term capital to property, plant and equipment = (total equity + non-current liabilities) / net property, plant and equipment.
- 2. Liquidity (%)
 - (1) Current ratio = Current assets / Current liabilities.
 - (2) Quick ratio = (Current asset inventories) / Current liabilities
 - (3) Interest coverage ratio = Earnings before interests and taxes (EBIT) / Interest expenses over this period

3. Management ability

- (1) Receivables turnover ratio (including accounts receivables and notes receivables resulting from business operations) = Net sales / Average accounts receivable in various periods (including accounts receivables and notes receivables resulting from business operations).
- (2) Average collection days = 365 / Receivables turnover ratio.
- (3) Inventory turnover ratio = Cost to sales / Average inventory value
- (4) Payables turnover ratio (including accounts payables and notes payables resulting from business operations) = Costs to sales / Average accounts payables in various periods (including accounts payables and notes payables resulting from business operations).
- (5) Average inventory turnover days = 365 / Inventory turnover ratio.
- (6) Property, plant, and equipment (PP&E) turnover ratio = Net sales / Average value of PP&E
- (7) Total asset turnover ratio = net sales / average total assets.

4. Profitability

- (1) Return on assets (ROA) = [Post-tax profit or loss + Interest expenses x (1 interest rates)] / Average total asset value.
- (2) Return on Equity (ROE) = Post-tax profit or loss / Average total equity value.
- (3) Net income to sales ratio = Post-tax profit and loss / Net sales.
- (4) Earnings per share = (Income or loss attributable to owners of parent company Dividends on preferred shares) / Weighted average number of issued shares.

5. Cash Flow

- (1) Cash flow ratio = net operating cash flow / current liabilities.
- (2) Net cash flow adequacy ratio = Net operating cash flow in the most recent five years / (Capital expenditures + Inventory increase + Cash dividend) in the most recent five years.
- (3) Cash re-investment ratio = (Net operating cash flow cash dividend) / (gross property, plant and equipment + long-term investment + other non-current assets + working capital).

6. Leverage:

- (1) (A) Operating leverage = (Net operating income Changes in operating costs and expenses)/Operating income.
- (2) Financial leverage = Operating income / (Operating income Interest expenses).

III. The Audit Committee's Review Report for the Most Recent Fiscal Year

Chien Kuo Construction Co., Ltd.

Audit Committee Review Report

Both the 2021 Consolidated Financial Statements and the 2021 Standalone Financial Statements prepared and submitted by the Board of Directors have been audited by CPA Li-Chun Chang and CPA Wen-Chin LIN of Deloitte & Touche Taiwan. Such two Financial Statements, the Business Report, and the Earnings Distribution Proposals have been reviewed by the Audit Committee, who, after the review, does not believe that there are any non conformities. Therefore, pursuant to relevant requirements of the Securities and Exchange Act and the Company Act, we hereby submit this report.

To The 2022 Annual Shareholders' Meeting of the Company

Convener of the Audit Committee: Chin-Pao Tsai

March 24, 2022

- IV. The most recent annual financial report Please refer to Appendix A.
- V. Standalone Financial Statements for the Most Recent Fiscal Year That Were Audited and Certified by a CPA
 - Please refer to Appendix B.
- VI. Financial Difficulties Suffered by the Company and Subsidiaries in The Most Recent Fiscal Year and the Current Fiscal Year Up to the Publication Date of the Annual Report, and the Effects on the Company's Financial Position: None.

Chapter 7. Review, Analysis, and Risks of Financial Status and Performance

I. Financial Position

Unit: NT\$ Thousands

Year			Differe	ence	Analysis
Item	2021	2020	Amount	%	and description of changes
Current assets	7,514,014	8,074,911	(560,897)	(6.95)	
Property, plant, and equipment	33,847	33,577	270	0.80	
Other assets	797,209	673,364	123,845	18.39	
Total assets	8,345,070	8,781,852	(436,782)	(4.97)	
Current liabilities	3,073,753	3,284,836	(211,083)	(6.43)	
Non-current liabilities	568,739	1,068,365	(499,626)	(46.77)	1
Total Liabilities	3,642,492	4,353,201	(710,709)	(16.33)	
Capital	2,574,401	2,574,401	0	0.00	
Additional paid-in capital	204,852	204,852	0	0.00	
Retained Earnings	1,911,101	1,707,664	203,437	11.91	
Shareholders' Equity	4,702,578	4,428,651	273,927	6.19	

The changes exceed 20% and the amount of change reaches NT\$10 million:

1. Decrease in current liabilities: Mainly due to the lower demand for capital for the 2021 plant construction project nearing the end of the year, the long-term borrowings were reduced.

II. Financial Performance

Year				Difference		
Item	2021	2020	Amount	%	and description of changes	
Net operating revenue	5,326,431	6,762,818	(1,436,387)	(21.24)	1	
Operating costs	4,702,057	6,250,304	(1,548,247)	(24.77)	1	
Gross profit	624,374	512,514	111,860	21.83	2	
Operating expenses	338,354	290,643	47,711	16.42		
Operating income	286,020	221,871	64,149	28.91	2	
Non-operating income and expenses	259,686	161,941	97,745	60.36	3	
Profit before tax of continuing operations	545,706	383,812	161,894	42.18	1 . 2	
Income tax expense	140,556	81,837	58,719	71.75	3	
Gain (Loss) from Discontinued Operations	0	72,769	(72,769)	(100.00)	4	
Profit	405,150	374,744	30,406	8.11		

- (I) The changes exceed 20% and the amount of change reaches NT\$10 million:
 - 1. The decrease in revenue and cost in 2021 compared to 2020 was mainly due to the stage of mass construction in fiscal 2020.
 - 2. The increase in gross profit and net operating income was mainly due to the impact of price adjustments in certain turnkey cases.
 - 3. Increase in non-operating income and expense and income tax expense: Mainly due to the interests of the subsidiaries and their related tax liabilities.

- 4. Gain (loss) on discontinued operations: Mainly due to the sale of equity interest in concrete subsidiaries and related operations are classified as gain or loss on discontinued operations in 2020.
- (II) Forecast of Sales Volume in the Following Year, Basis for Such Forecast, the Possible Impact from Such Forecast on the Company's Future Finance and Business, and the Response Plan: None.

III. Cash Flow

(I) Analysis of Cash Flow Changes for the Most Recent Year

Unit: NT\$ Thousands

Cash amount - beginning of the year (December 31, 2020)	Net cash inflow resulting from operating activities throughout 2021	Net cash outflows from investing and financing activities throughout 2021	Effect of exchange rate changes on cash and cash equivalents	Amount of remaining cash (December 31, 2021)	Remedial a for expectinaded Investment plan	ted cash uacy
2,618,337	576,389	(725,443)	(15,990)	2,453,293	ı	ı

- 1. Operating activities: The cash inflow of NT\$576,389 thousand was mainly due to the cash inflow generated by the current profit.
- 2. Financing activities: The cash outflow in the amount of NT\$(218,314) thousand was mainly due to the acquisition of financial assets during the year.
- 3. Financing activities: The cash outflow in the amount of NT\$(507,129) thousand was mainly due to the repayment of bank loans, and the distribution of cash dividends during the year.
- (II) Improvement plan for insufficient liquidity and cash flow analysis for the next year

Cash amount - beginning of the year (December 31, 2021)	Net cash outflow from operating activities throughout 2022	Net cash outflow from investing and financing activities throughout 2022	Amount of remaining cash	Remedial r for expec- inadeq Investment plan	ted cash uacy
2,453,293	196,531	(196,250)	2,453,574	-	-

- 1. Analysis of changes in cash flows in 2022:
 - (1) Operating activities: Cash inflows of NT\$196,531 thousands are mainly cash inflows from operating activities during the year.
 - (2) Investing and financing activities: The cash outflow in the amount of NT\$(196,250) thousand was mainly due to distribution of cash dividends during the year.
- 2. Remedial measures and liquidity analysis for expected cash inadequacy: There was no cash inadequacy in 2022.

- IV. Major Capital Expenditures in the Most Recent Fiscal Year and Their Effects on the Company's Finance and Business
 - (I) Material capital expenditures and sources of funds

Unit: NT\$ Thousands

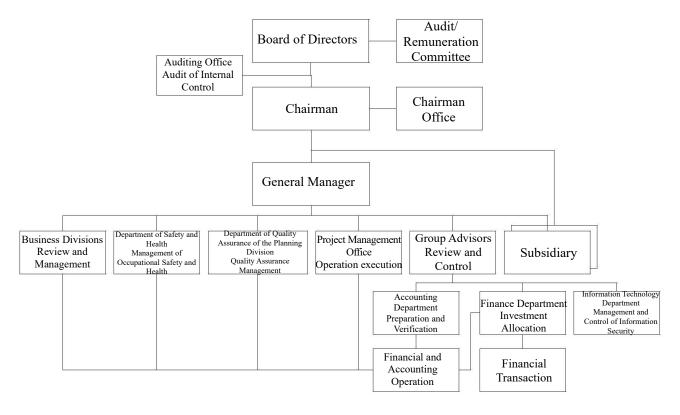
Planned item	Actual or expected	1	Total funds		Actual or	scheduled us	se of funds	
	source of funds	completion date	required	2018	2019	2020	2021	2022
Land development	Own funds	2022	30,000	-	-	-	-	30,000

- (II) Expected probable benefits: This fund is used to obtain land for investment in the construction of residential buildings and commercial office buildings for sale in order to obtain appropriate profits and to increase corporate value.
- V. Reinvestment Policy for the Most Recent Fiscal Year, the Main Reasons for the Profits/Losses Generated Thereby, the Plan for Improving Reinvestment Profitability, and Investment Plans for the Coming Fiscal Year

					ιι. Τν Τψ Thousands
Corporation Name	Recognition of investment gains and losses in 2021	Investment policy	Main reason for such profit or loss	Improvement plan	Investment plan for the coming year
Golden Canyon		In addition to the	Operating profits	Focus on the steady	Allocate and adjust
Limited		investment income	from the invested	operation of the	in line with the
	66,895	from the upstream	companies.	current business, and	
	,	and downstream	o in pullios.	at the same time,	utilization and
		subsidiaries, the		carry out industrial	investment plan of
		Company's		transformation	the Group at home
		reinvestment		planning.	and abroad
		strategy is to		F8	
		gradually exit the			
		mainland market and			
		actively dispose of			
		its equity in the			
Silver Shadow		mainland			
Holdings	49,644	reinvestment			
Limited	42,044	business, as well as			
Lillited		to start the financial			
		market investment			
		and industrial			
		venture investment			
		business in 2020 in			
		order to increase the			
		capital utilization			
		income.			

VI. Analysis and Assessment of Risk Matters for the Most Recent Fiscal Year and the Current Fiscal Year Up to the Publication Date of the Annual Report

- (I) Management organization structure and function
 - 1. Organization



2. Risk management function

(1)Internal Control System

In accordance with the "Guidelines for Establishing Internal Control Systems for Public Companies" of the Taiwan Financial Supervisory Commission, the Company's internal control system was designed and approved by the Board of Directors based on the corporate organization structure and the actual operation and control mechanism of the field operation projects. All department heads and responsible employees are responsible for the implementation of internal and external regulations in accordance with their areas of responsibility and operational processes to implement the company's internal control mechanism and to efficiently strengthen business operations.

The Audit Office is an independent unit directly under the Board of Directors, and is staffed with professional auditors to perform program audits. The Audit Office conducts audits in accordance with the regulations of the law, internal control practices and the annual approved audit plan, and tracks its deficient improvement measures until completion to ensure the compliance and execution of internal control practices. In addition to reporting regularly and irregularly to the Chairman and the Audit Committee, it also reports regularly to the Board of Directors.

(2)Identification of Risks

Potential risks are identified and managed by each departmental unit through regular operations management meetings, cross-departmental

and contractor coordination meetings, occasional meetings to resolve unforeseen situations, and ongoing management and tracking until identified risks are reduced to an acceptable level. Regarding occupational safety and health risks, the Safety and Health Department will request employees and contractors to implement them through onsite inspections and audits. For quality assurance risk management, the Quality Assurance Department will perform quality assurance audits of relevant work items according to the progress of each project, and at the same time regularly report relevant work deficiencies and item scores to senior managers for reference, and will continue to follow up until the deficiencies are improved. Through the annual internal control system self-assessment operation of each department unit, the responsible personnel of each department can review and discover the process operation risks and problems faced in practice, and eliminate and reduce the risk issues in the operation process through communication and adjustment of the control mechanism.

(3) The division of responsibilities

The Board of Directors sets the annual operational targets for each department and construction site based on the budget approved by the Board of Directors each year. The responsible directors regularly review the performance results, areas for improvement and irregularities through routine departmental and interdepartmental operational management meetings, and communicate and coordinate with each other to monitor the progress of irregularities and unlisted risk items.

The Legal Department will assist in reviewing the contractual terms and conditions of contracting and construction work for questionable and high-risk projects, and will propose suggestions or improvement measures in favor of our company and submit them for approval by the Chairman of the Board of Directors before approving the final version of the contract. The Safety and Health Department conducts regular audits on the implementation of occupational safety and health codes of practice at construction sites according to the actual progress of the project and tracks down the deficiencies for improvement. The Quality Assurance Department regularly conducts construction quality audits and irregular inspections of on-site construction projects according to the progress of the project, and continuously tracks the defects for improvement. The Project Management Department regularly analyzes and reviews the progress and cost control of each construction site, and follows up and improves the progress and cost discrepancies of the construction sites. The Accounting Department prepares summons and reconciles accounts according to the construction site's evaluation and pricing documents. The Finance Department reviews the financial accounting operations and capital flow deployment operations, audits financial transactions and investment management, and makes professional recommendations to the supervisor.

The Audit Office's annual audit plan is approved by the Board of Directors, and its scope includes auditing operations such as audit of various cycle operations and routine financial accounting operations, subsidiary monitoring operations, occasional project audits, and annual internal control self-assessment operations

- (II) Implementation of risk policies and assessment criteria:
 - 1. Risk policy:

The Company establishes different risk management mechanisms and response strategies according to the type of contract and the stage of implementation, and tracks and manages the known potential risks with the list of budget preparation so that the risk appetite and the predetermined gross margin are not exceeded as much as possible within the controllable range to ensure the achievement of the Company's operational goals. The risk management policy, risk management mechanism and related regulations established by each business of the Company are followed, and the responsibilities and operation mechanism of the regulatory management mechanism are clearly defined to effectively reduce risks. In accordance with the policies and internal control regulations, the management staff performs operational risk monitoring, evaluation and reporting, and implements risk control in the operations of each duty, such as occupational safety and health, quality assurance, business contracting, operation collection, project management, investment and credit.

2. Risk management operations:

The Company has effectively incorporated laws and regulations, internal control systems and internal standard operating procedures into its internal workflow. The supervisors of each business unit implement internal control management and preventive improvement operations through regular departmental meetings, operational management meetings, management reports and cross-departmental coordination and communication meetings to identify operational risks in operations and workflow.

After the audit plan is approved by the Audit Committee and the Board of Directors, the Audit Office conducts audits of circular operations and routine financial operations in accordance with the annual audit plan, and conducts irregular project audits in accordance with the instructions, and reports the audit findings and operational risks in the audit report as scheduled, and requests the responsible supervisor to propose and complete improvement measures as scheduled, and continuously follows up until the projects are completed, and reports and announces them as scheduled in accordance with the regulations.

(III) Analysis and Assessment of Risk Matters

- 1. Impact on the Company's profit and loss due to changes in interest rates, exchange rates, and inflation, and the future countermeasures:
 - (1) Impact: Exchange rate changes have a significant impact.

Unit: NT\$ Thousands

Factors	Financial	2020		2021	
raciois	Statements Item	Amount	%	Amount	%
Interest Rate	Interest revenue	44,231	0.65%	66,232	1.24%
Interest Rate	Interest expenditure	11,811	0.17%	9,219	0.17%
Changes in exchange rate	Exchange gains and losses	(18,815)	(0.28%)	(5,192)	(0.10%)
Revenue	Operating revenue	6,762,818	100.00%	5,326,431	100.00%

The capital allocation of each of the Group's subsidiaries is subject to changes in the exchange rates of the U.S. dollar to the New Taiwan dollar and the U.S. dollar to the Renminbi in the most recent year, which affects the Company's profit or loss.

Countermeasures: The allocation of funds for each subsidiary has been lowered to minimize the impact of exchange rate changes.

- (2) Impact: The significant fluctuation in the price of raw materials and building materials will reduce operating margins.
 - Countermeasures: The Company relies on strengthening its clout in procurement and outsourcing, supplemented by improving the estimation ability to submit a tender, so as to carry out the pre-purchase for primary building materials once confirmed our successful bid to fix the risk of price fluctuation, in the hope to acquire favorable material procurement and business contracts.
- 2. The policies to engage in high-risk, high-leverage investments, lending funds to others, endorsements and guarantees, and the transactions of derivative products, the main reasons for profits and losses, and the future countermeasures:

Impact: None. The Company does not engage in high-risk, highly leveraged investments. The policy on loaning funds to others and making endorsement/guarantee is in line with the Company's Operational Procedures for Loaning of Funds and Making of Endorsements/Guarantees, and has not incurred any material profit or loss. The derivative transactions were handled in accordance with the relevant regulations and controls in the Company's "Procedures for Acquisition and Disposal of Assets" and the related controls, and the resulting gain or loss did not have a material impact on the Company's financial operations.

Countermeasures: Not applicable.

3. Future research and development plans and projected R&D investment expense:

In 2015, the Company proposed a new-generation construction strategy, of which the purpose is to become more technological, electronic, automatic, and different, and to improve the core construction competitiveness. In 2017, the preparatory work was conducted, and in 2018, the Department of Technology was officially established. It focuses on application of information and telecommunication technology, the development of professional information software and tools, and the development of new construction techniques. R&D budget is prepared on a yearly basis, and dedicated R&D talents are recruited. Personnel will be added into in the future in accordance with the operating status of the Company, in the hope to have a stable development, and edge towards Construction 4.0 of smart construction.

Table: Annual Budget of the Department of Technology for the Recent Three Years

		<u></u>	
Year	2020	2021	2022
R&D expense	\$11,300,000	\$8,870,000	\$7,840,000
R&D manpower	8 People	7 People	7 People

- 4. The impact of changes of important domestic and foreign policies and laws on the Company's finance and business, and the countermeasures:

 No significant impact.
- 5. The impact of changes in technologies and industries (including information security) on the Company's finance and business, and the countermeasures: Impact: No significant impact.

Countermeasures against information security risk: Establish an information security incident response team to assign tasks and conduct drills as planned. In the event of an incident, a security professional is appointed to assist in controlling the disaster. After confirming the exclusion of the incident, we start the information system restoration.

6. The impacts of changes of corporate image on the company's crisis management and the countermeasures:

Impact: Since the establishment, the Company has adhered to the principle of ethical management as the basis of business management, and established a good corporate image. We have maintained good partnerships with employees, customers and suppliers. Therefore, there is no impact on corporate crisis management due to changes in corporate image.

Countermeasures: We will continue to implement the value of "Integrity, Optimization, Well-being and Harmony" and operate steadily.

7. Anticipated benefits of mergers and acquisition, possible risks, and countermeasure:

Impact: None.

8. Expected benefits and potential risks of any plant expansion and response measures

Impact: The Company's main business is construction contracting service, and hence there is no need to expand the plant.

Countermeasures: Not applicable.

9. Risks and countermeasures for the concentration of purchase and sales Impact: The Company's main business is construction contracting, and there is no concentration in purchase (purchasing materials and construction subcontracting) and sales (clients of the projects contracted for).

Countermeasures: Not applicable.

10. The impact on the Company, and risks arising from major exchange or transfer of shares by directors, supervisors or major shareholders with over 10% of shareholdings, and the countermeasures:

Impact: None.

Countermeasures: Not applicable.

11. The impact on the Company, and risk due to changes in managerial authority, and the countermeasures:

Impact: None.

Countermeasures: Not applicable.

- 12.Litigation or non-litigation incidents:
 - (1) Whereas, Shing Tzung Development Co., Ltd ("Shing Tzung" hereinafter) and its responsible person, Lu, Kuo-Feng, were building a commercialresidential hybrid complex that has 5 floors below ground and 26 floors above ground located at Land No. 537, Zhangzhou Section, Kaohsiung City when the diaphragm wall construction, due to poor construction, damaged the neighbors' houses on July 20, 2014. Such incident ("Incident" hereinafter) had caused the houses located at 187th lane, Ziqiang 3rd Road, Kaohsiung City to tilt largely, to sink, and to depict cracked walls. Due to the Company's active participation in the repair work, a total of 25 house owners transferred a certain amount of their creditors' rights to the Company, by which the Company had petitioned the court for a provisional attachment against Shing Tzung and its responsible person, and for a claim of NT\$25 million plus the statutory delay interest accrued thereon from them. The initial verdict in 2018 held that Shing Tzung had also paid related expenses for such an incident and thus agreed to that the expense contended to be paid by Shing Tzung should be offset against the credit rights to which the Company might be entitled. Therefore, the plaintiff's case was rejected. The Company has recognized the total amount of NT\$25 million that was previously presented under "payment on behalf of another party" as a loss based on the verdict. In addition,

Shing Tzung claimed that it had suffered loss from the Incident, in which case it shall have demanded compensation from the subcontractor responsible for constructing the diaphragm wall. To the contrary, in the face of the insufficient capital stock of the subcontractor, Shing Tzung turned to the Company for compensation for the Incident. The Company had also suffered loss from such Incident. Consequently, the Company filed a claim against Shing Tzung for compensation (including expenses incurred by the Company's participation in the repair work) and demanded that Shing Tzung return the promissory notes of performance guarantee to the Company. Regarding the two lawsuits, the Kaohsiung Qiaotou District Court ruled that the Company shall pay Shing Tzung NT\$10,477 thousand plus interest calculated at 5% per annum from July 8, 2015 to the settlement date and that Shing Tzung shall pay the Company NT\$27,382 thousand plus interest calculated at 5% per annum from October 30, 2015 to the settlement date. Both parties appealed to the Kaohsiung Branch of the Taiwan High Court during the legal period, and the first hearing was held on January 4, 2021. The attorney for the head office indicated that the change of attorney required more time to prepare the relevant pleadings. The court scheduled a second oral argument on April 22, 2021, and the judge instructed that the disputed items of Shing Tzung should be sent to supplementary appraisal. The appraisal unit held a preliminary appraisal meeting on initial inspection on September 1, 2021, and the appraisal report is currently pending so that the outcome of the judgment cannot be assessed..

- (2) Whereas, the construction of the National Kaohsiung Center for the Arts (Weiwuying) (hereinafter referred to as "the Project") undertaken by the Company was completed on December 16, 2016, and the Ministry of Culture of the Republic of China (hereinafter referred to as "the Ministry") began the initial acceptance inspection on February 20, 2017. During the acceptance process, the Company delivered the completed work in a gradual manner for users' utilization as per the instruction of the Ministry when other interface projects were still undergoing construction using the space. The Ministry even opened some facilities for public use without turning on related equipment to maintain appropriate temperature and humidity, resulting in the Project having unexpected damage and nonconformities. The Ministry 93 required the Company to repair the damaged part, which caused the Project's failure to conform to the acceptance procedures within the time limit. The Ministry even proposed to impose a penalty fine for delay on the Company. The Company believes such application of law wrong and in violation of the principles of fairness and reasonableness. Therefore, it filed a request for mediation to Complaint Review Board for Government Procurement under the Public Construction Commission of Executive Yuan (hereinafter referred to as "the Commission") on October 9, 2018. Since no consensus was reached during the mediation of the Commission, the Company submitted a request for arbitration on August 6, 2020. According to the arbitration result on September 15, 2021, the remaining project payment and the refund of the paid default penalty due by the Ministry to the Company amounted to NT\$80,726 thousand, and the amount was booked by the Company.
- (3) On March 15, 2013, the Company and Kingland Property Corporation Ltd. (formerly known as DSG Technology Inc., hereinafter referred to as

"Kingland") signed a construction contract, under which two parties covenanted to contract the Group for the construction project named "Fuyi River Residential Construction Project" on Land No. 440, Zhuangjing Section, Xindian District, New Taipei City. The Company had completed the various stages of work as defined by the contract and, together with Kingland, completed the acceptance of the residential units and inspection of communal facilities. Due to a large portion of the residential units being unsold and thus the condominium management committee failed to be established, Kingland, by putting up various excuses, refused to make progress with any follow-up inspections or acceptance, nor the remaining contract payments and additional payments due to the Group. The Company then filed an arbitration on October 22, 2019, demanding Fuyi Company to pay the remaining balance and the amount for additional works by the Company NT\$57,370 thousand. The arbitration conference ended on March 5, 2021, and the arbitration judgment was received in April 1, 2021. After the two parties settled based on the arbitration judgment, the Fuyi Company should pay the Company approximately NT\$45,000 thousand for the remaining balance of construction contracts, and the Company has booked the settlement according to the arbitration result

13. Other material risks and countermeasures:

(1) Information risk management

To demonstrate our commitment to information security, we ensure the accuracy and integrity of our internal information management, the reliability and security of our hardware, software, and peripheral operating environment, maintain information security, reduce information security risks, and meet the needs of our continued normal operations. Since 2014, the Company referred to the CNS17799 Information Security Management System Verification Standard, and formulated its Cyber Security Management Regulations and related management items to ensure the confidentiality (system privilege control), integrity (protecting the integrity and accuracy of the information) and availability of the information assets (for use by authorized persons as needed). The current information security management structure adopted is as follows:

A.Enhanced external protection and filtering - updated next generation firewall and mail filtering system

B.Enhanced endpoint protection and quarantine protection - Installed anti-virus software on each server and client side

C.Established a complete backup mechanism - performed 3 types of backups - local automatic, offsite and offline

D.Conducted user-side information security audits - once every six months, up to 120 in 2020 and 2021

E.Enhanced awareness and concepts of information security - occasional emails to promote related concepts

The information security management measures implemented by the Company are listed as follows:

Туре	Information security features	Explanation	Related Operations	
Authority	Confidentiality	Personnel account and	1. Personnel account privilege	

Туре	Information security features	Explanation		Related Operations
Management		management measures of authority management	2.	management audit Periodic check of personnel
		authority management	2.	account permissions
Access	Confidentiality	Control measures for	1.	Internal and external access
control		personnel access to		control measures
		internal and external	2.	Operation behavior track
		systems		record analysis
External	Availability	Computer virus protection	1.	Virus protection and malware
threats		measures		detection
			2.	Emails hide computer virus
				propaganda
			3.	Replace the old firewall and
				mail filtering system
System	Completeness	Disposal measures in case	1.	Data backup measures, on and
availability		of system service		off-site backup and offline
		interruption		backup mechanism
			2.	Regular disaster recovery
				drills

In addition to revealing the information security policy in the corporate governance section of the company's website, the information security risk management structure has the Information Technology Department as the authority responsible for information security, which is responsible for "planning, promotion, auditing, education and promotion" and is responsible for the implementation of information security prevention, crisis notification and crisis handling mechanisms, as well as the maintenance, management and version control of information security regulations. The Audit Office is the supervisory unit for information security monitoring and is responsible for "supervision", following up on the implementation of corrective and preventive measures. In addition to the establishment of an information room with a modern environmental control system, implement the access control to the information room, set a double-layer firewall and other necessary measures in network management Disaster recovery exercise for material systems and unscheduled information security communication and audit are carried out each year to strengthen the information security literacy of employees. In 2020 and 2021, the number of user-side information security audits reached 120, and in 2022, a basic information security education training course is planned to be implemented.

(2) Climate change risk assessment

Climate change has become a thorny issue that countries around the world are competing to invest a lot of resources to explore. In recent years, the average temperature around the world has continued to increase rapidly, resulting in more dramatic weather changes around the world that have reached new highs and are less predictable, and the frequency of natural disasters has increased significantly. In recent years, Taiwan's regulations and users have gradually raised the standards of green building and energy saving requirements for buildings, and newer concepts such as healthy building, green building and intelligent building have also been gradually emphasized.

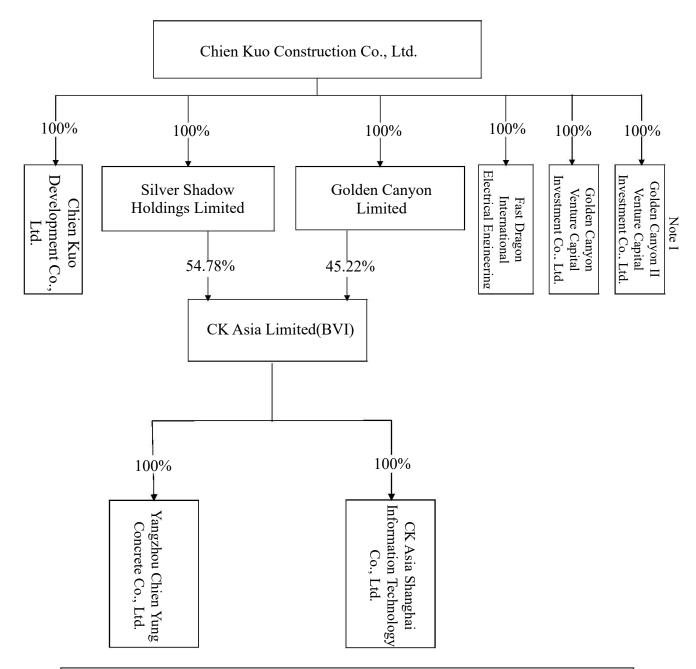
Our technical unit also actively addresses climate and environmental change issues and assists in evaluation and decision making, and continues to invest in research and development of green building technologies to assist different types of customers in upgrading their green buildings to reduce the impact of climate change while reducing its negative impact and increasing its positive effect. The Company incorporates green energy analysis in the design phase of turnkey projects and uses environmentally friendly design and materials during construction to help customers implement energy-saving and carbonreduction policies, and work with government and industry partners to maintain environmental protection and corporate social responsibility. The Company has invited external experts to discuss the trend and application of circular economy in the construction industry, and has planned education and training on building physical environment simulation and analysis, including courses on building environment simulation and analysis, building physical environment analysis, wind environment analysis, lighting and energy analysis, etc., and has incorporated them into employee education and training courses.

The Company has applied for the steel SD550 method to be incorporated into the design of the Tucheng House, which uses high-strength reinforcement with high-strength concrete, effectively reducing the cost of reinforcement materials and reinforcement tying costs, resulting in a reduction in the use of main reinforcement in columns and beams. It is expected to be used on the ground floor and first floor of the building, where the stress is the greatest, to reduce the amount of main reinforcement in a single floor by 24% with no change in structural strength, thus indirectly reducing carbon emissions. Together with the government and our industry partners, the Company will contribute to environmental protection and fulfill our corporate social responsibility.

VII. Other Important Issues: None.

Chapter 8. Special items

- I. Information on Associates
 - (I) Consolidated Business Report of Associates
 - 1. Organizational Chart of Associates



Note 1: Established Golden Canyon II Venture Capital Investment Co., Ltd. which completed its incorporation on June 3, 2021. The change of business registration was completed on July 14, 2021.

2. Basic information of each associate

Unit: In thousands of New Taiwan Dollars

Company name	Date of incorporation	Address	Paid-in Capital	Main business or production items
Chien Kuo Building Co., Ltd. (Note 1)	1990.04.19	20F, No. 69, Sec. 2, Dunhua S. Rd., Da'an District, Taipei City	NTD100,000	Commission construction companies to build residential buildings and commercial buildings for lease and sale
Fast Dragon International Electrical Engineering Co., Ltd.	2001.10.09	20F, No. 69, Sec. 2, Dunhua S. Rd., Da'an District, Taipei City	NTD50,000	Planning, design and installation of air-conditioning, fire protection, power distribution and other projects
Golden Canyon Venture Capital Investment Co., Ltd.	2020.08.17	20F, No. 69, Sec. 2, Dunhua S. Rd., Da'an District, Taipei City	NTD401,000	Venture capital business
Golden Canyon II Venture Capital Investment Co., Ltd. (Note 2)	2021.06.03	20F, No. 69, Sec. 2, Dunhua S. Rd., Da'an District, Taipei City	NTD 200,000	Venture capital business
Silver Shadow Holding Limited	1995.02.24	Vistra Corporate Services Centre, Wickhams Cay II, Road Town, Tortola, VG1110, B.V.I	USD 21,606	Overseas Short and Long Term Investment
Golden Canyon Limited	1996.06.21	Vistra Corporate Services Centre, Wickhams Cay II, Road Town, Tortola, VG1110, B.V.I	USD 5,881	Overseas Short and Long Term Reinvestment
Chien Kuo Asia Co., Ltd.	2003.05.29	OMC Chambers, Wickhams Cay 1, Road Town, Tortola, British Virgin Islands.	USD4	China reinvestment
CK Asia (Shanghai) Information Technology Co., Ltd.	1996.03.27	Room 607, Building 1, No.55 Ao Na Lu, Shanghai Pilot Free Trade Zone	USD 4,314	Computer software technology development and consultation
Yangzhou Chien Yung Concrete Co., Ltd.	2004.02.26	Qiuzhuang Formation, Wangjia Village, Shiqiao Town, Yangzhou Development Zone	USD 2,000	Production and sales of commercial concrete, concrete products and concrete additives

Note 1. The exchange rate of foreign currency for the New Taiwan dollar is as follows:

Description of exchange rate	USD	HKD	RMB	
Exchange rate as at December 31, 2021	27.68	3.549	4.3415	

- Note 2. Golden Canyon II Venture Capital Investment Co., Ltd. completed its business establishment registration on June 3, 2021 and completed the registration process on July 14, 2021.
 - 3. The industries covered by the all associates and their division of labor:
 - (1) The industries covered by all associates include construction, mechanical and electrical engineering, corporate management consulting, investment and venture capital business.
 - (2) The division of labor of each associate is as follows:
 Golden Canyon Limited, Silver Shadow Holdings Limited, and Chien Kuo Asia Co., Ltd. are a holding company. The rest associates engage in their respective businesses.
 - 4. Information on the same shareholders of companies that are presumed to have a controlling and subordinate relation: None.

5. Information on directors, supervisors and general managers of associates

Unit: In thousand shares

			Shareholdi	ng (Note 1)
Company name	Title	Name or representative	Shares	Shareholding Ratio (%)
Chien Kuo Building Co., Ltd.	Chairman General Manager	Chi-te CHEN (Chien Kuo Construction) Pai-tso SUN	10,000	100%
Fast Dragon International Electrical Engineering Co., Ltd.	Chairman Director Director Supervisor General Manager	Chang-shiou WU (Chien Kuo Construction) Chi-te CHEN (Chien Kuo Construction) Pai-tso SUN (Chien Kuo Construction) Kua-teng SU Shi-ning DONG	7,000	100%
Golden Canyon Venture Capital Investment Co., Ltd.	Chairman Director Director Supervisor General Manager	Chi-te CHEN (Chien Kuo Construction) Chang-shiou WU (Chien Kuo Construction) Pai-tso SUN (Chien Kuo Construction) Ssu-chia KUNG (Chien Kuo Construction) Tien-hsiang LI	40,100	100%
Golden Canyon II Venture Capital Investment Co., Ltd. (Note 2)	Chairman Director Director Supervisor General Manager	Chi-te CHEN (Chien Kuo Construction) Chang-shiou WU (Chien Kuo Construction) Pai-tso SUN (Chien Kuo Construction) Ssu-chia KUNG (Chien Kuo Construction) Tien-hsiang LI	20,000	100%
Silver Shadow Holdings Limited	Director Director Director	Chi-te CHEN Chang-shiou WU Pai-tso SUN	21,606	100%
Golden Canyon Limited	Director Director Director	Chi-te CHEN Chang-shiou WU Pai-tso SUN	5,881	100%
Chien Kuo Asia Co., Ltd.	Director Director Director	Chi-te CHEN Chang-shiou WU Pai-tso SUN	413	100%
CK Asia (Shanghai) Information Technology Co., Ltd.	Chairman Director Director Supervisor General Manager	Kuo-feng TING Pai-tso SUN Ssu-chia KUNG Shu-fen YANG Kuo-feng TING	Not applicable.	100%
Yangzhou Chien Yung Concrete Co., Ltd.	Chairman Director Director Supervisor General Manager	Kuo-feng TING Chang-shiou WU I-ching LI Ssu-chia KUNG Kuo-feng TING	Not applicable.	100%

Note 1. Information related to such an associate is the information on the latest year up to December 31, 2021.

Note 2. Golden Canyon II Venture Capital Investment Co., Ltd. completed its business establishment registration on June 3, 2021 and completed the registration process on July 14, 2021.

6. Operating status of each associate

Company name	Capital	Total assets	Total Liabilities	net worth	Operating revenue	Profit or loss	Earnings per Share (after tax)
Chien Kuo Building Co., Ltd.	100,000	110,512	418	110,094	298	9,758	-
Fast Dragon International Electrical Engineering Co., Ltd.	50,000	324,707	241,884	82,823	512,567	27,685	-
Golden Canyon Venture Capital Investment Co., Ltd.	401,000	399,491	1,138	398,353	0	(1,978)	-
Golden Canyon II Venture Capital Investment Co., Ltd.	200,000	199,887	100	199,787	0	(213)	
Golden Canyon Limited	162,794	1,447,816	0	1,447,816	0	66,895	-
Silver Shadow Holdings Limited	598,058	1,779,332	0	1,779,332	0	49,644	-
Chien Kuo Asia Co., Ltd.	114	240,851	0	240,851	0	63,563	-
Chien Ya (Shanghai) Information Technology Co., Ltd.	119,421	138,638	16,307	122,331	0	(52,847)	Note 1
Yangzhou Chien Yung Concrete Co., Ltd.	55,360	104,593	13,211	91,382	0	(10,126)	Note 1

Note 1. Since the company type is a limited company, it has no shares.

- (II) Combined Financial Statements: (Please refer to Appendix A).
- (III) Consolidated Business Report of Associates: Not applicable.
- II. Private Placement of Marketable Securities in the Most Recent Fiscal Year and the Current Fiscal Year Up to the Publication Date of the Annual Report None.
- III. Holding or Disposal of the Company's Shares by Subsidiaries in the Most Recent Fiscal Year and the Current Fiscal Year Up to the Publication Date of the Annual Report None.
- IV. Other Required Disclosures: None.
- V. Occurrence of Matters Having Material Impact on Shareholders' Equity or the Company's Securities Price as Prescribed in Article 36, Paragraph 2, Subparagraph 2 of the Securities and Exchange Act in the Most Recent Fiscal Year and the Current Fiscal Year up to the Publication Date of the Annual Report None.

Statement Regarding the Consolidated Financial Statements of Affiliated Enterprises

For the year 2021 (from January 1 to December 31, 2021), the Company's entities that are required to be included in the consolidated financial statements of affiliated enterprises under the "Criteria Governing Preparation of Consolidated Business Report of Affiliated Enterprises, Consolidated Financial Statements of Affiliated Enterprises, and Affiliation Reports" are the same as those required to be included in the parent subsidiary consolidated financial statements under the International Financial Reporting Standards 10. Moreover, the related information required to be disclosed for the consolidated financial statements of affiliated enterprises has been fully disclosed in the aforementioned parent subsidiary consolidated financial statements. Consequently, a separate set of consolidated financial statements of affiliated enterprises is not prepared.

Hereby declare by

Company Name: Chien Kuo Construction Co. Ltd.

Responsible person: Chang-Shiou WU

March28, 2022

Independent Auditors' Report

To: The Board of Directors and shareholders of Chien Kuo Construction Co., Ltd.

Audit Opinions

We have audited the Consolidated Balance Sheets of Chien Kuo Construction Co., Ltd. and its subsidiaries as of December 31, 2021 and 2020, the Consolidated Statements of Comprehensive Income, Consolidated Statements of Changes in Equity, Consolidated Statements of Cash Flows, and Notes to the Consolidated Financial Statements (including the Summary of Significant Accounting Policies) for the annual period from January 1 to December 31, 2021 and 2020.

In our opinion, the aforementioned Consolidated Financial Statements present fairly, in all material respects, the consolidated financial position of Chien Kuo Construction Co., Ltd. and its subsidiaries as of December 31,2021 and 2020, and its consolidated financial performance and consolidated cash flows for the annual periods ended December 31, 2021 and 2020 in conformity with the "Regulations Governing the Preparation of Financial Reports by Securities Issuers," as well as International Financial Reporting Standards (IFRS), International Accounting Standards (IAS), IFRIC Interpretations (IFRIC), and SIC Interpretations (SIC) endorsed and effected by the Financial Supervisory Commission.

Basis for Audit Opinion

We conducted our audit of the financial statements in accordance with the "Rules Governing Auditing and Certification of Financial Statements by Certified Public Accountants," and the generally accepted auditing standards. Our responsibility under the above mentioned regulations will be further explained in the section titled "The Accountants' Responsibility in Auditing the Consolidated Financial Statements." We have stayed independent from Chien Kuo Construction Co., Ltd. as required by The Norm of Professional Ethics for Certified Public Accountant of the Republic of China, and we have fulfilled other responsibilities as stipulated by the Norm. We believe that we have obtained sufficient and appropriate audit evidence to serve as a basis for our opinion.

Key Audit Matters

Key audit matters are those matters that, in our professional judgment, were of most significance in our audit of 2021 consolidated financial statements of Chien Kuo Construction Co., Ltd. and its subsidiaries. These matters were addressed in the context of our audit of the financial statements as a whole and in forming our opinion thereon, and we do not provide a separate opinion on these matters.

Key Audit Matters for the consolidated financial statements of Chien Kuo Construction Co., Ltd. and its subsidiaries for 2021 are stated as follows:

Construction contracts

The operating revenue of Chien Kuo Construction Co. Ltd. is primarily derived from construction revenue, which is recognized in cost based input method by the management in accordance with IFRS 15 "Revenue from Contracts with Customers." Since the percentage of completion is calculated as the ratio of costs input to the total estimated contract costs, the total estimated construction contract costs are a key factor in calculating the percentage of cost input. As estimated costs and contractual activities are evaluated and judged by the management based on the nature of the different construction projects, the estimated amount of the contract, the duration of construction, the undertaking of construction and the construction methods, and they are prone to influence from changes in commodity prices, labor prices and construction items due to long duration of construction contracts. Any significant changes in estimates, once occurred, may lead to a revenue recognized in accordance with the percentage of completion method either consisting of errors, or having significant influence on the misstatement of the financial statements. Consequently, the estimates of the total costs of the construction contracts are deemed a key audit matter.

Our major audit procedures executed in response to this key audit matter included understanding the procedures by which the management estimated the total costs of long term construction contracts; examining the construction documents, that the management used as evidence for estimating the total costs of construction contracts, in order to assess comprehensively the completeness and reasonableness of the estimates of total costs of long term construction contracts; and examining whether in the subsequent period the cost of construction contracts were adjusted significantly, and analyzing changes in revenue, costs, and gross profits of each project of construction.

For information about construction contracts, please refer to Note XXII.

Other Matters

Chien Kuo Construction Co., Ltd. has also compiled Financial Statements for 2021 and 2020, and they have also received an unqualified audit opinion from our CPA for your reference.

Responsibility of the Management and the Governing Body for the Consolidated Financial Statements

It is the management's responsibility to fairly present the Consolidated Financial Statements in conformity with the "Regulations Governing the Preparation of Financial Reports by Securities Issuers," as well as International Financial Reporting Standards (IFRS), International Accounting Standards (IAS), IFRIC Interpretations (IFRIC), and SIC Interpretations (SIC) endorsed and issued into effect by the Financial Supervisory Commission, and to maintain internal controls which are necessary for the preparation of the Consolidated Financial Statements so as to avoid material misstatements due to fraud or errors therein.

In preparing the Consolidated Financial Statements, the responsibility of management includes assessing the ability of Chien Kuo Construction Co., Ltd. and its subsidiaries to continue as going concerns, disclosing related matters, as well as adopting the going concern basis of accounting, unless the management intends to liquidate Chien Kuo Construction Co., Ltd. and its subsidiaries or terminate the business, or no practicable measure other than liquidation or termination of the business can be taken.

The governing bodies of Chien Kuo Construction Co., Ltd. and its subsidiaries (including the Audit Committee or the supervisors) have the responsibility to oversee the process by which the financial statements are prepared.

The Accountants' Responsibility in Auditing the Consolidated Financial Statements

Our objectives are to obtain reasonable assurance about whether the consolidated financial statements as a whole are free from material misstatement, whether due to fraud or error, and to issue an auditor's report that includes our opinion. "Reasonable assurance" refers to high level of assurance. Nevertheless, our audit, which was carried out in accordance with the generally accepted auditing standards, does not guarantee that a material misstatement(s) will be detected in the Consolidated Financial Statements. Misstatements may result from fraud or errors. The misstated amounts are material if they could, individually or collectively, be reasonably anticipated to influence the economic decisions of users taken on the basis of the consolidated financial statements.

We have utilized our professional judgment and maintained professional skepticism when exercising auditing work in accordance with the generally accepted auditing standards. We have also:

 Identified and assessed the risks of a material misstatement(s) due to fraud or errors in the Consolidated Financial Statements; designed and carried out appropriate countermeasures against the assessed risks; and obtained sufficient and appropriate audit evidence to provide the basis for audit opinion. As fraud may involve collusion, forgery, deliberate omissions, false statements, or overrides of internal controls, the risk of an undetected material misstatement due to fraud is greater than that due to errors.

- 2. Acquired necessary understanding of internal controls pertaining to the audit in order to develop audit procedures appropriate under the circumstances. Nevertheless, the purpose of such understanding is not to provide any opinion on the effectiveness of the internal controls of Chien Kuo Construction Co., Ltd. and its subsidiaries.
- 3. Assessed the appropriateness of the accounting policies adopted by the management, as well as the reasonableness of their accounting estimates and relevant disclosures.
- 4. Concluded, based on the audit evidence acquired, on the appropriateness of the management's use of the going concern basis of accounting, and determined whether a material uncertainty exists where events or conditions that might cast significant doubt on the ability of Chien Kuo Construction Co., Ltd. and its subsidiaries to continue as going concerns. If we believe there are events or conditions indicating the existence of a material uncertainty, we are required to remind the users of the Consolidated Financial Statements in our audit report of the relevant disclosures therein, or to amend our audit opinion when any inappropriate disclosure was found. Our conclusion is based on the audit evidence acquired as of the date of the audit report. However, future events or conditions may cause Chien Kuo Construction Co., Ltd. and its subsidiaries to cease to continue as a going concern.
- 5. Assessed the overall presentation, structure and content of the Consolidated Financial Statements (including the related notes), and determined whether the Consolidated Financial Statements present fairly the related transactions and events.
- 6. Acquired sufficient and appropriate audit evidence regarding financial information of entities within Chien Kuo Construction Co., Ltd. and its subsidiaries in order to express an opinion on the Consolidated Financial Statements. We are responsible for the direction, supervision and performance of the audit. We remain solely responsible for our audit opinion on Chien Kuo Construction Co., Ltd. and its subsidiaries.

We communicated with those charged with governance regarding, among other matters, the planned scope and timing of the audit and significant audit findings, including any significant deficiencies in internal control that we identified during our audit.

We also provided governing bodies with a declaration that we had complied with the Norm of Professional Ethics for Certified Public Accountant of the Republic of China regarding independence, and communicated with them all relationships and other matters that might possibly be deemed to impair our independence (including relevant preventive measures).

From the matters communicated with those charged with governance, we determined the key audit matters of the consolidated financial statements of Chien Kuo Construction Co., Ltd. and its subsidiaries of 2021. Such matters have been explicitly stated in our audit report, unless laws or regulations prevent their disclosures, or, in extremely rare cases, we decided not to communicate such matters in our audit report in consideration that the adverse impacts of such communication could be reasonably expected to be greater than the public interest it would promote.

Deloitte Taiwan

CPA: Li-Chun CHANG CPA: Wen-Chin LIN

Financial Supervisory Commission Securities and Futures Bureau Approval

Approval Document No.: Document No.:

FSC Approval Document No. 1100356048 Tai-Cai-Zheng-6 No. 0920123784

Chien Kuo Construction Co., Ltd. and Subsidiaries Consolidated Balance Sheets December 31, 2021 and 2020

Unit: NT\$ Thousands

		December 31, 2		December 31, 2	
Code	Assets	Amount	%	Amount	%
	Current assets				
1100	Cash and cash equivalents (Note VI)	\$ 2,453,293	29	\$ 2,607,033	30
1110	Financial assets at fair value through profit or loss (Note VII)	1,830,044	22	1,745,016	20
1120	Financial assets at fair value through other comprehensive income (Note				
	VIII)	23,126	-	24,569	-
1136	Financial assets at amortized cost (Notes IX and XXXII)	573,902	7	292,741	3
1140	Contract assets (Note XXII)	1,622,095	20	1,586,371	18
1150	Notes receivable (Note X)	34,536	-	89,256	1
1170	Accounts receivable (Notes X and XXII)	241,362	3	584,381	7
1200	Other receivables	27,817	-	155,105	2
1220	Current tax assets	110,984	1	110,592	1
1323	Inventories (for construction business) (Notes XI and XXXII)	465,926	6	465,926	5
1410	Prepayments (Note XII)	119,411	2	53,591	1
1460	Non-current assets classified as held for sale (Note XIV)	-	-	353,954	4
1470	Other current assets	11,518		6,376	
11XX	Total current assets	<u>7,514,014</u>	90	8,074,911	<u>92</u>
	N				
1510	Non-current assets	00.042	1	(7.255	4
1510	Financial assets at fair value through profit or loss (Note VII)	88,042	1	67,355	1
1517	Financial assets at fair value through other comprehensive income (Notes	525 552		200.002	_
1.52.5	VIII and XXXII)	525,553	6	398,003	5
1535	Financial assets at amortized cost (Notes IX and XXXII)	-	-	5,696	-
1600	Property, plant and equipment (Note XV)	33,847	1	33,577	-
1755	Right-of-use assets (Note XVI)	23,284	-	25,049	-
1760	Investment properties (Notes XVII and XXXII)	102,487	1	122,643	2
1840	Deferred tax assets (Note XXIV)	25,552	-	30,965	-
1990	Other non-current assets (Note XXXII)	32,291	<u> </u>	23,653	
15XX	Total non-current assets	<u>831,056</u>	<u> </u>	706,941	8
1XXX	Total assets	<u>\$ 8,345,070</u>	<u>100</u>	<u>\$ 8,781,852</u>	<u>100</u>
Code	Liabilities and Equity				
•	Current liabilities				
2100	Short-term loans (Note XVIII)	\$ 200,000	2	\$ 15,000	-
2130	Contract liabilities (Note XXII)	287,695	3	93,909	1
2150	Notes payable	38,137	1	10,120	-
2170	Accounts payable (Note XIX)	1,649,752	20	1,810,129	21
2200	Other payables	281,237	3	242,799	3
2230	Current tax liabilities	52,091	1	29,520	-
2260	Liabilities related to non-current assets classified as held for sale (Note				
	XIV)	-	-	30,274	1
2310	Advanced received due to disposal of investments (XIV)	-	-	531,083	6
2320	Current portion of long-term loans (Notes XVIII and XXXII)	499,862	6	449,292	5
2399	Other current liabilities (Note XVI)	64,979	1	72,710	1
21XX	Total current liabilities	3,073,753	<u>37</u>	3,284,836	38
2-10	Non-current liabilities			400.050	_
2540	Long-term loans (Notes XVIII and XXXII)	40.6.200	-	499,850	6
2570	Deferred tax Liabilities (Note XXIV)	486,280	6	457,330	5
2600	Other current liabilities (Note XVI)	82,459		111,185	
25XX	Total non-current liabilities	568,739		1,068,365	<u>12</u>
2XXX	Total liabilities	3,642,492	44	4,353,201	50
	Equity (Note XXI)				
	Capital				
3110	Common stock	2,574,401	31	2,574,401	<u>29</u>
3200	Additional paid-in capital	204,852	2	204,852	2
	Retained Earnings		_		_
3310	Legal reserve	682,772	8	645,464	8
3320	Special reserve	46,790	1	23,412	-
3350	Unappropriated earnings	1,181,539	14	1,038,788	<u>12</u>
3300	Total retained earnings	1,911,101	<u>14</u> <u>23</u>	1,707,664	20
3400	Other equity	12,224	_	(58,266)	(1)
3XXX	Total equity	4,702,578	56	4,428,651	50
	• •				·
	Total liabilities and equity	<u>\$ 8,345,070</u>	<u>100</u>	<u>\$ 8,781,852</u>	<u>100</u>

The accompanying notes are an integral part of the consolidated financial statements.

Chairman: Chang-shiou WU Manager: Shih-ning TUNG Accounting Manager: Lin-Ju LIN

Chien Kuo Construction Co., Ltd. and Subsidiaries Consolidated Statements of Comprehensive Income

From January 1 to December 31, 2021 and 2020

	Unit: 1	nit: NT\$ Thousands, except for Earnings per share (2021 2020				
Code		Amount	%	Amount	%	
4000	Operating revenue (Note XXII)	\$ 5,326,431	100	\$ 6,762,818	100	
5000	Operating cost (Notes XXIII and XXXI)	4,702,057	88	6,250,304	93	
5900	Gross profit	624,374	12	512,514	7	
6000	Operating expenses (Notes XXIII and XXXI)	338,354	7	290,643	4	
6900	Net operating income	286,020	5	221,871	3	
	Non-operating income and expenses (Notes XXIII and XXXI)					
7010	Other income	142,670	3	69,048	1	
7020	Other gains and losses	126,235	3 2	105,130	2	
7050	Finance costs	(9,219)	-	(11,811)	-	
7060	Shares of profits or loss of associates accounted for using equity method	<u> </u>		(<u>426</u>)	-	
7000	Total non-operating income and expenses	<u>259,686</u>	5	<u>161,941</u>	3	
7900	Income before income tax from continuing operations	545,706	10	383,812	6	
7950	Income tax expense(Note XXIV)	<u>140,556</u>	2	81,837	1	
8000	Net income from continuing operations	405,150	8	301,975	5	
8100	Profits from discontinued operations (Notes XIV and XXIII)		_	72,769	1	

(Continued on next page)

Net income

8200

405,150

8

6

374,744

(Continued from the previous page)

(Continued on next page)

(Contin	itinued from the previous page)		2021			2020			
Code			Amount	%		Amount	%		
8310	Other comprehensive income Items that will not be reclassified subsequently to profit or loss:								
8311	Remeasurement of defined benefit plans	\$	2,318	-	(\$	936)	_		
8316	Unrealized gain (loss) on investments in equity instruments at fair value through other comprehensive		50.050	1	(10.952)			
8349	income Income tax related to items that will not be reclassified subsequently to profit	(50,959	1	(19,852) 187	-		
8360	or loss (Note XXIV) Items that may be reclassified subsequently to profit or loss:	(463)	-		107	-		
8361	Exchange differences on translation of financial statements of foreign operations		27,394	_	(52,321)	(1)		
8368	Gain or loss of hedging instruments (Note XXIV)		27,374	_	(1,042)	_		
8399	Income tax related to items that will be reclassified subsequently to profit		_	-	(1,042)	-		
8300	or loss (Note XXIV) Other comprehensive income or loss (after	(5,479)	_		10,465	-		
	tax)		74,729	1	(63,499)	(1)		
8500	Total comprehensive income	<u>\$</u>	479,879	<u>9</u>	<u>\$</u>	311,245	<u>5</u>		
	Net income (loss) attributable to:								
8610	Owners of the parent	\$	405,150	8	\$	373,905	6		
8620 8600	Non-controlling interests	\$	405,150	<u>-</u> <u>8</u>	\$	839 374,744	<u>-</u> 6		
0710	Comprehensive income attributable to:	Ф	470.070	0	Ф	210 406	<i>-</i>		
8710 8720 8700	Owners of the parent Non-controlling interests	\$ <u>\$</u>	479,879 - 479,879	9 9	\$ <u>\$</u>	310,406 839 311,245	5 <u>5</u>		

(Continued from the previous page)

		2021		2020			
Code	_	Amount	%	Amount	%		
	Earnings per share (Note						
	XXV)						
	From continuing and						
	discontinued						
	operations						
9750	Basic	<u>\$ 1.57</u>		<u>\$ 1.43</u>			
9850	Diluted	\$ 1.57		\$ 1.43			
	From continuing						
	operations						
9710	Basic	\$ 1.57		\$ 1.16			
9810	Diluted	\$ 1.57		\$ 1.15			

The accompanying notes are an integral part of the consolidated financial statements.

Chairman: Chang-shiou WU Manager: Shih-ning TUNG Accounting Manager: Lin-Ju Lin

Unit: NT\$ Thousands, except for Dividends per share (in Dollars)

						E	quity Attributable to	Owners of the Parent						
					Retained Ear	nings		Exchange differences on translation of	Other equity Financial Assets at Fair Value through					
G 1			Additional paid-in	r 1	G : 1		Unappropriated	financial statements of foreign	Other Comprehensive	Gain or loss on	T 1	T . 1	Non-controlling	The state of
Code A1	Balance as of January 1, 2020	Capital \$ 2,674,401	\$ 201,627	Legal reserve \$ 626,554	\$ Special resorts 50,		earnings \$ 800,246	operations (\$ 187,662)	Income \$ 182,531	hedging instrument \$ 1,042	Treasury stock \$ -	Total \$ 4,348,740	\$ 7,012	Total equity \$ 4,355,752
B1 B3 B5	Appropriation and distribution of retained earnings for 2019 Legal reserve Special reserve Cash dividends appropriated to shareholders - NT\$0.50 per share	- - -	- -	18,910 - -	(18,	- (090) - (18,910) 18,090 133,720)	- - -	- - -	- -	- - -	- (133,720)	- -	(133,720)
B17	Reversal of special reserve due to disposal of subsidiaries	-	-	-	(8,	499)	8,499	-	-	-	-	-	-	-
Q1	Disposal of investments in equity instruments measured at fair value through other comprehensive income by associates	-	-	-		- (8,573)	-	8,573	-	-	-	-	-
M5	Acquired part of the equity of subsidiary	-	993	-		-	-	-	-	-	-	993	-	993
L1	Purchase of treasury stock	-	-	-		-	-	-	-	-	(97,768)	(97,768)	-	(97,768)
L3	Retirement of treasury stock	(100,000)	2,232	-		-	-	-	-	-	97,768	-	-	-
D1	Net income for 2020	-	-	-		-	373,905	-	-	-	-	373,905	839	374,744
D3	Other comprehensive income (net of tax) for 2020	-	_			(749)	(41,856)	(19,852)	(1,042_)		(63,499)	-	(63,499)
D5	Total comprehensive income in 2020	-	_			<u>-</u>	373,156	(41,856)	(19,852)	(1,042)		310,406	839	311,245
01	Non-controlling interests	-	_			<u> </u>						-	(7,851_)	(7,851_)
Z 1	Balance as of December 31, 2020	2,574,401	204,852	645,464	23,	412	1,038,788	(229,518)	171,252	-	-	4,428,651	-	4,428,651
B1 B3 B5	Appropriation and distribution of retained earnings for 2020 Provision of legal reserve Provision of special reserve Cash dividends appropriated to shareholders - NT\$0.80 per share	- - -	- - -	37,308 - -	34,	- (854 (37,308) 34,854) 205,952)	- - -	-	- - -	<u>:</u> -	(205,952)	-	(205,952)
B17	Reversal of special reserve due to disposal of subsidiaries	-	-	-	(11,	476)	11,476	-	-	-	-	-	-	-
Q1	Disposal of equity instruments measured at fair value through other comprehensive income by subsidiaries	-	-	-		-	2,384	-	(2,384)	-	-	-	-	-
D1	Net income for 2021	-	-	-		-	405,150	-	-	-	-	405,150	-	405,150
D3	Other comprehensive income (net of tax) for 2021					<u> </u>	1,855	21,915	50,959		=	74,729		74,729
D5	Total comprehensive income in 2021	_					407,005	21,915	50,959			479,879		479,879
Z 1	Balance as of December 31, 2021	<u>\$ 2,574,401</u>	\$ 204,852	\$ 682,772	<u>\$</u> 46,	<u>790</u>	\$ 1,181,539	(\$ 207,603)	\$ 219,827	<u>\$</u>	<u>\$</u>	<u>\$ 4,702,578</u>	<u>\$</u>	\$ 4,702,578

The accompanying notes are an integral part of the consolidated financial statements.

Chairman: Chang-shiou WU Manager: Shih-ning TUNG Accounting Manager: Lin-Ju Lin

Chien Kuo Construction Co., Ltd. and Subsidiaries

Consolidated Statements of Cash Flows

From January 1 to December 31, 2021 and 2020

Code			2021		2020
	Cash flows from operating activities		-		
A00010	Income before income tax from continuing				
	operations	\$	545,706	\$	383,812
A00020	Income before income tax from	4	,	4	
11000	discontinued operations		_		75,289
A10000	Net income before tax		545,706		459,101
A20010	Adjustments to reconcile income (loss):		<u> </u>		,101
A29900	Net gain on disposal of subsidiaries	(145,987)	(99,306)
A21200	Interest income	$\overline{}$	66,232)	$\overline{}$	44,231)
A21300	Dividend income	(70,475)	(23,481)
A22500	Gains on disposal of property, plant	(70,175)	(23,101)
1122300	and equipment	(22)	(67,568)
A20400	Net loss (gain) on financial assets at	(22)	(07,500)
1120400	fair value through profit or loss		7,800	(37,265)
A20100	Depreciation expense		21,184	(24,696
A24100	Foreign exchange gains	(16,165)	(33,664)
A20900	Finance costs	(9,219	(12,413
A20300	Expected credit loss (reversed gain)		8,232	(5,823)
A23200	Gain on disposal of associates		0,232	(3,623)
A23200	accounted for using equity method			(3,510)
A24600	Impairment loss on investment		_	(3,310)
A24000	properties				2 252
A22700	* *		_		2,252
A22700	Loss (gain) on disposal of investment	((2)		1 020
A20200	properties	(62) 295		1,838
A20200 A22300	Amortization expenses Shares of loss of associates accounted		293		1,011
A22300					426
A29900	for using equity method Profit from lease modification		_	(208)
A29900 A30000			_	(200)
A30000	Changes in operating assets and liabilities,				
A31125	net Contract assets	(35,724)	(629,546)
A31123 A31130	Notes receivable	((
A31150 A31150			54,516		91,345
A31180	Accounts receivable		337,188 9,927	(1,198,742 72,918)
	Other receivables		9,941	(
A31200	Inventories		-	(10,288
A31200	Construction in Progress	(- (5 000)	(2,349)
A31230	Prepayments	(65,808)	(361,732
A31240	Other current assets	(5,158)	(3,002)
A32125	Contract liability		193,659	(184,136
A32130	Notes payable	-	28,017	(121,766)
A32150	Accounts payable	(160,506)		249,257
A32180	Other payables	(32,091)	1	6,174
A32230	Other current liabilities	(6,564)	(1,012)
(Continue	ed on next page)				

(Continued from	the previous	page)
-----------------	--------------	-------

Code	a from the previous page)	2021			2020
A32990	Other non-current liabilities		833)	(\$	151)
A32990 A33000	Cash inflow generated from operations	610,		(<u>\$</u>	1,457,611
A33100	Interest received		375		54,302
A33300	Interest received Interest paid		609)	(12,365)
A33500	Income taxes paid		493)	(210,908)
AAAA	Net cash inflow from operating	(+93)	(_	210,908)
AAAA	activities	576,	389	_	1,288,640
		·			
	Cash flows from investment activities				
B00010	Acquisition of financial assets at fair value				
	through other comprehensive income	(79,	795)		-
B00020	Proceeds from disposal of financial assets at				
	fair value through other comprehensive				
	income	4,	597		17,648
B00040	Acquisition of financial assets at amortized				
	cost	(425,	000)	(292,741)
B00050	Disposal of financial assets at amortized cost	149,	535		141,222
B00100	Acquisition of financial assets at fair value				
	through profit or loss	(6,674,	936)	(3,321,445)
B00200	Proceeds from disposal of financial assets at				
	fair value through profit or loss	6,720,	830		1,593,516
B01900	Net cash inflow from disposal of associates		-		12,250
B02200	Net cash outflow from disposal of				
	subsidiaries		-	(6,858)
B02300	Net cash flows from disposal of subsidiaries		504		110,710
B02700	Acquisition of property, plant and equipment	(6,	939)	(16,601)
B02800	Proceeds from disposal of property, plant,				
	and equipment		127		89,447
B03800	Increase in refundable deposits	,	173)	(4,140)
B04500	Acquisition of intangible assets	(1,	600)		-
B05500	Proceeds from disposal of investment				.=
	properties		221		47,618
B07600	Dividend received	63,	315		18,904
B09900	Advance receipts from disposal of				721 002
DDDD	subsidiaries	-		_	531,083
BBBB	Net cash outflows from investing	(210	214	,	1.070.207.)
	activities	(218,	<u>314</u>)	(_	1,079,387)
	Cash flows from financing activities:				
C00100	Increase (decrease) in short-term loans	185,	000	(38,608)
C00500	Increase in short-term bills payable	105,	-	(50,000
C00600	Decrease in short-term bills payable		_	(50,000)
C01700	Repayment of long-term loans	(450	000)	(50,000)
C03000	Increase (decrease) in guarantee deposits	(450,	000)		
203000	received	(22	607)		14,760
C04020	Repayment of lease principal		570)	(11,646)
C04500	Cash dividends distributed		952)	(133,720)
C04900	Purchase of treasury stock	, 200,	<i>-</i>	$\dot{}$	97,768)
CCCC	Net cash outflows from financing	-		(_	<u> </u>
2220	activities	(507.	129)	(266,982)
		(,	\ <u> </u>	<u>===,,, ==</u>)

(Continued on next page)

(Continue Code	ed from the previous page)	2021	2020	
DDDD	Effect of exchange rate changes on cash and cash equivalents	(\$ 15,990)	(\$ 14,099)	
EEEE	Net decrease in cash and cash equivalents	(165,044)	(71,828)	
E00100	Cash and cash equivalents at the beginning of year	2,618,337	2,690,165	
E00200	Cash and cash equivalents at the end of period	<u>\$ 2,453,293</u>	<u>\$ 2,618,337</u>	
Reconciliation of cash and cash equivalents at the beginning of period				
Code		December 31, 2020	December 312019	
E00210	Cash and cash equivalents reported in the balance sheet	\$ 2,607,033	\$ 2,602,762	
E00240	Cash and cash equivalents included in disposal groups classified as held for sale	11,304	<u>87,403</u>	
E00200	Cash and cash equivalents at the beginning of year	<u>\$ 2,618,337</u>	<u>\$ 2,690,165</u>	

The accompanying notes are an integral part of the consolidated financial statements.

Chairman: Chang-shiou WU Manager: Shih-ning TUNG Accounting Manager: Lin-Ju LIN

Chien Kuo Construction Co., Ltd. and Subsidiaries

Notes to Consolidated Financial Statements

From January 1 to December 31, 2021 and 2020

(Amount in Thousands of New Taiwan Dollars, Unless Otherwise Specified)

I. <u>Company History</u>

Chien Kuo Construction Co., Ltd. (Hereinafter "the Company") was founded in November 1960. It mainly engages in business relating to design, supervision of modification, and construction of various construction projects of different sizes, as well as trading of construction materials. The Company's stocks, which had been traded on Taipei Exchange since February 1, 1999, were transferred to be listed on Taiwan Stock Exchange in October 2003.

The consolidated financial statements were expressed in New Taiwan Dollars, the Company's functional currency.

II. Date and Procedures of Authorization of Financial Statements

The consolidated financial statements were approved by the Board of Directors on March 24, 2022.

III. Application of New and Amended Standards and Interpretations

(I) The first-time application of the International Financial Reporting Standards (IFRS), International Accounting Standards (IAS), International Financial Reporting Interpretations Committee (IFRIC), and Standard Interpretations Committee (SIC) (hereinafter referred to as "IFRSs") endorsed and issued into effect by the Financial Supervisory Commission (hereinafter referred to as "FSC") with effective date:

The application of the amended IFRSs endorsed and issued into effect by the FSC did not result in significant changes in the accounting policies of the Group.

(II) FSC-endorsed IFRSs that are applicable from 2022 onward

New/Revised/Amended Standards and Interpretations	Effective Date Issued by IASB
"Annual Improvements to IFRSs 2018-2020"	January 1, 2022 (Note 1)
Amendment to IFRS 3 "References to the Conceptual Framework"	January 1, 2022 (Note 2)
Amendment to IAS 16 "Property, Plant and Equipment - Proceeds before Intended Use"	January 1, 2022 (Note 3)
Amendment to IAS 37 "Onerous Contracts - Cost of Fulfilling a Contract"	January 1, 2022 (Note 4)

Note 1. The amendments to IFRS 9 apply to the exchange of financial liabilities or modification of terms incurred in the annual reporting period beginning on and after January 1, 2022; the amendments to IAS 41 "Agriculture" apply to the fair value measurement in the annual reporting period beginning on and after January 1, 2022; the amendments to IFRS 1 "First-time Adoption of IFRSs" retrospectively apply to the annual reporting period beginning on and after January 1, 2022.

- Note 2. The amendments apply to business combinations whose acquisition date falls within the annual reporting period beginning on and after January 1, 2022.
- Note 3. The amendments apply to plant, property and equipment that meet the locations and conditions required for the management's expected operation on and after January 1, 2021.
- Note 4. This amendment shall apply to contracts for which not all obligations have been fulfilled as of January 1, 2022.

Amendment to IAS 37 "Onerous Contracts - Cost of Fulfilling a Contract"

The amendments provide that in assessing whether a contract is impaired, "cost of fulfilling a contract" should include an incremental cost of fulfilling the contract (e.g., direct labor and raw materials) and an allocation of other costs directly associated with the fulfillment of the contract (e.g., an allocation of depreciation expenses on property, plant and equipment used to fulfill the contract).

Besides the effects mentioned above, as of the date the consolidated financial statements were authorized for issue, the Group accessed that the amendments to other standards and interpretations shall not have significant impact on the financial position and financial performance.

(III) IFRSs issued by the International Accounting Standards Board but not yet endorsed and issued into effect by the FSC

New/Revised/Amended Standards and Interpretations	Effective Date Issued by the IASB (Note 1)
Amendments to IFRS10 and IAS 28 "Sale or Contribution of Assets between an Investor and its Associate or Joint Venture"	To be determined
IFRS17 "Insurance Contracts"	January 1, 2023
Amendment to IFRS 17	January 1, 2023
Amendments to IFRS 17 "Initial Application of IFRS 17 and IFRS 9—Comparative Information"	January 1, 2023
Amendments to IAS1 "Classify Liabilities as Current or Non-current"	January 1, 2023
Amendments to IAS 1 "Disclosure of Accounting Policies"	January 1, 2023 (Note 2)
Amendment to IAS 8 "Definition of Accounting Estimation"	January 1, 2023 (Note 3)
Amendments to IAS 12 "Deferred Tax Related to Assets and Liabilities Arising from a Single Transaction"	January 1, 2023 (Note 4)

- Note 1. Unless otherwise stated, the aforementioned new standards, interpretations and amendments are effective from the reporting fiscal year after their respective effective dates.
- Note 2. These amendments shall be applied prospectively for the annual reporting period beginning on or after January 1, 2023.
- Note 3. This amendment shall be applied to changes in accounting estimation and

changes in accounting policies that occur during the annual reporting period beginning on January 1, 2023.

Note 4. Except for the recognition of deferred income tax on temporary differences between lease and decommissioning obligations on January 1, 2022, this amendment is applicable to transactions that occur on and after January 1, 2022.

1. Amendments to IAS1 "Classify Liabilities as Current or Non-current"

The amendment was made to clarify that when liabilities are classified as non-current, the Group's right for deferred repayment of at least 12 months after the reporting period at the end of the reporting period must be evaluated. If such rights are in existence at the end of the reporting period, the liability is classified as non-current regardless of whether the Group will exercise that right. The amendment also clarifies that, if the right to defer settlement is subject to compliance with specified conditions, the Group must comply with those conditions at the end of the reporting period even if the lender does not test compliance until a later date.

The amendment specifies that to achieve the purpose of debt classification, the aforementioned full repayment refers to the transfer of cash, other economic resources or equity instruments of the Group to the transaction counterparty to eliminate the liabilities. However, if the terms of a liability that could, at the option of the counterparty, result in its settlement by a transfer of the Group's own equity instruments, and if such option is recognized separately as equity in accordance with IAS 32 "Financial Instruments: Presentation", the aforementioned terms would not affect the classification of the liability.

2. Amendments to IAS 1 "Disclosure of Accounting Policies"

The amendments expressly stipulate that the Group should determine the disclosure of significant accounting policy information based on the definition of materiality. Accounting policy information is material if, when considered together with other information included in the Company's financial statements, it can reasonably be expected to influence decisions that the primary users of general purpose financial statements make on the basis of those financial statements. This amendment also clarifies that:

- Accounting policy information that relates to immaterial transactions, other events or conditions is immaterial and need not be disclosed by the Group.
- Accounting policy information may be material because of the nature of the related transactions, other events or conditions, even if the amounts are immaterial.
- · Not all accounting policy information relating to material transactions, other events or conditions is itself material.

In addition, the amendments provide an example of how accounting policy information may be material if it relates to significant transactions, other events, or conditions and if the following circumstances exist:

- (1) Has been changed during the period by the Group, and this change results in a significant change in the information of the financial statements;
- (2) Was chosen properly by the Group from alternatives permitted by IFRS Standards;
- (3) Was developed in accordance with IAS 8 "Accounting Policies, Changes in Accounting Estimates and Errors" in the absence of an IFRS Standard that specifically applies;

- (4) Relates to an area for which the Group is required to make significant judgments and assumptions; or
- (5) Relates to complex accounting practices, and users of the Company's financial statements would otherwise not understand the relating significant transactions, other events or conditions.

3. Amendment to IAS 8 "Definition of Accounting Estimation"

This amendment defines accounting estimates as "monetary amounts in financial statements that are subject to measurement uncertainty". The accounting policy may require items in financial statements to be measured at monetary amounts that cannot be observed directly and must instead be estimated. Therefore, an input or a measurement technique has to be used to develop an accounting estimate to achieve this goal. The changes are considered as changes in accounting estimates while the effects of changes in accounting estimates from changes in an input or a measurement technique do not belong to correction of prior period errors.

Besides the effects mentioned above, as of the date the consolidated financial statements were authorized for issue, the Group is continuously assessing the effects on its financial position and financial performance of amendments to the other standards and interpretations. Any relevant effect will be disclosed when the assessment is completed.

IV. <u>Summary of Significant Accounting Policies</u>

(I) Statement of compliance

The consolidated financial statements have been prepared in conformity with the Regulations Governing the Preparation of Financial Reports by Securities Issuers and IFRSs endorsed and issued into effect by FSC.

(II) Basis of preparation

The consolidated financial statements were prepared on a historical cost basis, except for financial instruments measured at fair value and net defined benefit liabilities recognized at the present value of defined benefit obligations less fair value of plan assets.

The fair value measurement is classified into 3 levels based on the observability and importance of related input:

- 1. Level 1 inputs are quoted prices (unadjusted) in active markets for identical assets or liabilities on the measurement date.
- 2. Level 2 inputs are inputs other than quoted prices included within Level 1 that are observable for the asset or liability, either directly (i.e. as prices) or indirectly (i.e. derived from prices).
- 3. Level 3 inputs are unobservable inputs for the assets or liabilities.

(III) Criteria for Classification of Current and Non-current Assets and Liabilities

Current assets include:

- 1. Assets held primarily for trading purposes;
- 2. Assets that are expected to be realized within 12 months after the balance sheet date; and
- 3. Cash and cash equivalents, excluding those that are restricted for being used to exchange or settle liabilities beyond 12 months after the balance sheet date.

Current liabilities include:

- 1. Liabilities held primarily for trading purposes;
- 2. Liabilities to be settled within 12 months after the balance sheet date; and
- 3. Liabilities with a repayment deadline that cannot be unconditionally deferred for at least 12 months after the balance sheet date.

The Company classifies all other assets or liabilities that are not specified above as non-current.

The Group is engaged in the construction business, which has an operating cycle of over one year. The normal operating cycle applies when considering the classification of current or non-current for the construction related assets and liabilities.

(IV) Basis of consolidation

The consolidated financial statements include the financial reports of the Company and its wholly-owned entities. The consolidated statements of comprehensive income include the operating income/loss of the acquired or disposed subsidiaries from the date of acquisition to the date of disposal in the current period. The financial statements of the subsidiaries have been adjusted to bring their accounting policies in line with those used by the Group. When compiling the consolidated financial statements, all transactions, account balances, income and expenses between the entities were eliminated. A subsidiary's total comprehensive income is attributed to the owners of the Company and non-controlling interests, even if non-controlling interests become having deficit balances in the process.

When a change in the Group's ownership interests in a subsidiary does not cause a loss of control over the subsidiary, it shall be treated as an equity transaction. The carrying amounts of the Group and its non-controlling interests have been adjusted to reflect the relative changes in the interest in the subsidiaries. The difference between the adjustment amount of non-controlling interests and the fair value of consideration paid or collected shall be directly recognized in equity attributable to the owners of the Company.

When the Group loses control over a subsidiary, the gains and losses from disposal is the difference between the following two items: (1) the sum of the fair value of the consideration received and the fair value of the residual investment in such a former subsidiary at the date of loss of control; and (2) the sum of the carrying amount of the assets (including goodwill), liabilities, and non-controlling interests of the former subsidiary at the date of loss of control. The accounting treatment basis on which the Group recognizes the amounts in other comprehensive income in relation to the subsidiary is the same as that, which must be abided by, for the related assets or liabilities directly disposed of by the Group.

The Group takes the fair value of the residual investment in the former subsidiary at the date of loss of control to be the initially investment amount in an associate recognized.

Please refer to Note XIII and Appendixes 7 and 8 for details, shareholding ratios, and operations of subsidiaries.

(V) Foreign Currency

In preparing each individual financial statement, transactions denominated in a currency other than the entity's functional currency (i.e. foreign currency) are translated into the entity's functional currency by using the exchange rate at the date of the transaction before they are recorded by each entity.

Monetary items denominated in foreign currencies are translated at the closing rates on the balance sheet date. Exchange differences arising on the settlement or on translating of monetary items are recognized in profit or loss in the period in which they arise.

Non-monetary items measured at fair value that are denominated in foreign currencies are translated at the exchange rates prevailing at the date when the fair value was determined. The resulting exchange difference is recognized in profit or loss, except for items whose changes in fair value are recognized in other comprehensive income, where the resulting exchange difference is recognized in other comprehensive income.

Non-monetary items measured at historical cost that are denominated in foreign currencies are translated at the exchange rates prevailing on the transaction dates and are not re translated.

In preparing the consolidated financial statements, assets and liabilities of a foreign operation (i.e. a subsidiary or an associate of which the activities are based or conducted in a country or currency other than those of the Company) are translated into New Taiwan Dollars by using the exchange rates at each balance sheet date. Income and expense items are translated using the average exchange rates of the current period, with exchange differences arising therefrom recognized in other comprehensive income and attributed respectively to owners of the Company and to non-controlling interests.

Upon disposal by the Group of its ownership interests in a foreign operation, all cumulative exchange differences that are attributable to owners of the Company and relating to such foreign operation are to be reclassified to profit or loss.

(VI) Property, Plant, and Equipment

Property, Plant and Equipment (PP&E) are stated at cost and subsequently measured at cost less accumulated depreciation and impairment.

The depreciation of PP&E in its useful life is made on a straight line basis for each major part/component separately. The Group reviews the estimated useful lives, residual value and depreciation methods at least once at each financial year end and applies the changes in accounting estimates prospectively.

When derecognizing PP&E, the difference between the net disposal proceeds and the carrying amount of the asset is recognized in loss or profit.

(VII) Investment Property

Investment property is real estate held for rent or capital appreciation or both.

Investment property is initially measured at costs (including transaction costs) and is subsequently measured at costs less accumulated depreciation and accumulated impairment losses. Depreciation is provided on a straight line basis by the Group.

Investment property under construction is recognized at cost less accumulated impairment loss. Costs include professional service fee and borrowing costs that are eligible for capitalization. Depreciation on such asset is recognized when it reaches the condition for expected use.

In the event of derecognition of an investment property, the difference between its net disposal proceeds and carrying amount is recognized in loss or profit.

(VIII) Impairment of assets related to property, plant and equipment and right of use assets

On each balance sheet date, the Group evaluates whether there is any indication that its property, plant and equipment and right of use assets have suffered an impairment loss. If there is an indication that an asset may be impaired, then the Group estimates the recoverable amount of such asset. If it is not possible to estimate the recoverable amount of an individual asset, the Group determines the recoverable amount of the cash generating unit to which the asset belongs.

The recoverable amount is the fair value minus cost of sales or the value in use, whichever is higher. If the carrying amount of an individual asset or a cash generating unit is less than its recoverable amount, the carrying amount is reduced to its recoverable amount, with an impairment loss recognized in profit or loss.

If an impairment loss is reversed subsequently, the carrying amount of the asset or cash generating unit is raised to its recoverable amount, provided that the increased carrying amount shall not exceed the carrying amount that would have been determined had no impairment loss been recognized in prior years. Reversal of impairment loss is recognized in profit or loss.

(IX) Non-current Assets Held for Sale

Non-current assets are classified as held for sale if their carrying amounts are expected to be recovered mainly through sale rather than continuous usage. Non-current assets qualified for such classification must be available for immediate sale in their present condition and its sale must be highly probable. A sale is considered highly probable if management at an appropriate level commits to a plan to sell and such sale is expected to be completed within 12 months after the classification date.

If the sale will result in a loss of control over a subsidiary, all assets and liabilities of such subsidiary are classified as held for sale, regardless of whether the Group will retain a non-controlling interest in the former subsidiary after such sale.

Non-current assets held for sale are measured at the lower of carrying amount and fair value less costs to sell and are not depreciated.

(X) Financial Instruments

Financial assets and liabilities are recognized in the balance sheet when the Group becomes a party to the contract of financial instrument.

Financial assets and liabilities are recognized initially based on fair value plus transaction costs that could be directly attributed to their acquisition or issuance of such financial assets or financial liabilities, if they are not measured at fair value through profit or loss. For financial assets and liabilities that are measured at fair value through profit or loss, such transaction costs are recognized immediately in profit or loss.

1. Financial assets

Regular trading of financial assets is recognized or derecognized in accordance with trade date accounting.

(1) Types of measurement

Financial assets held by the Group comprise financial assets measured at fair value through profit or loss (FVTPL), financial assets at amortized cost, investments in debt instruments measured at fair value through other comprehensive income (FVTOCI), and investments in equity instruments measured at FVTOCI.

A. Financial assets measured at fair value through profit or loss

Financial assets at fair value through profit or loss are financial assets mandatorily measured at fair value through profit or loss. Such assets include investments in equity instruments that are not designated by the Group to be measured at fair value through other comprehensive income and investments in debt instruments that fail to meet the criteria as to be measured at amortized cost or at fair value through other comprehensive income.

Such assets are measured at fair value, of which any dividends and interest accrued are recognized as other revenue and remeasurement gains or losses are recognized in profit or loss. Please refer to Note XXX for the determination of fair value.

B. Financial Assets at Amortized Cost

When the Group's investments in financial assets satisfy the following two conditions simultaneously, they are classified as financial assets measured at amortized cost:

- a. Held under a business model whose purpose of holding such financial assets is to collect the contractual cash flows; and
- b. The contractual terms give rise to cash flows on specified dates that are solely payments of principal and interest on the principal amount outstanding.

Subsequent to initial recognition, such assets (including cash and cash equivalents, bills with repurchase agreement, restricted term deposit, notes receivable, accounts receivable and other receivables that are measured at amortized cost) are measured at the amortized cost equal to the gross carrying amount as determined using the effective interest method less any impairment loss; any foreign exchange gain or loss arising therefrom is recognized in profit or loss.

Except for the following two circumstances, interest revenue is calculated by multiplying effective interest rate by the gross carrying amount of such assets:

- a. In the case of purchased or originated credit impaired financial assets, interest revenue is recognized by applying the credit adjusted effective interest rate to the amortized cost.
- b. In the case of a financial asset that is not a purchased or originated credit impaired financial asset but subsequently has become credit impaired, interest revenue is calculated by applying the effective interest rate to the amortized cost.

Credit impaired financial assets are those where the issuer or debtor has experienced major financial difficulties or defaults, the debtor is likely to claim bankruptcy or other financial restructuring, or disappearance of an active market for the financial asset due to financial difficulties.

Cash equivalents comprise time deposits that will mature within 6 months after the acquisition date, that are highly liquid and readily convertible to known amount of cash, and that are subject to an insignificant risk of changes in value. Cash equivalents are used to satisfy short term cash commitments.

C. Investment in equity instruments measured at fair value through other

comprehensive income (FVTOCI)

The Group may, at initial recognition, make an irrevocable election to designate an equity instrument that is neither held for trading nor contingent consideration arising from a business combination to be measured at FVTOCI.

Investments in an equity instrument measured at FVTOCI are measured at fair value, and any subsequent fair value changes are recognized in other comprehensive income and accumulated in other equity. The cumulative gain or loss will not be reclassified to profit or loss upon their disposal; instead, they will be transferred to retained earnings.

Dividends of investments in equity instruments measured at FVTOCI are recognized in profit or loss when the Group's right to receive payment is established, unless such dividends clearly represent the recovery of a part of the investment cost.

(2) Impairment of financial assets and contract assets

The Group evaluates credit losses based on expected credit loss (ECL) at each balance sheet date for financial assets at amortized cost (including accounts receivable), investments in debt instruments at fair value through other comprehensive income, and impairment losses on contract assets.

Loss allowances are recognized against accounts receivable and contract assets based on the expected credit loss during the term of duration. For all other financial instruments, the Group recognizes their loss allowance at an amount equal to 12 month expected credit losses if their credit risk has not increased significantly since initial recognition, or otherwise their lifetime expected credit losses.

An ECL is a weighted average credit loss with the risks of default as weights. The 12 month ECL on a financial instrument represents the portion of its lifetime ECL that is expected to result from possible default events within 12 months after the reporting date, whereas the lifetime ECL represents the ECL that will result from all possible default events over the expected life of a financial instrument.

Through the loss allowance account, the carrying amount of all financial assets is reduced for the impairment loss, except for the investment in debt instruments measured at FVTOCI for which the impairment loss is recognized in other comprehensive income and does not reduce the carrying amount.

(3) Derecognition of financial assets

The Group derecognizes financial assets when the contractual rights to the cash inflow from the asset expire or when the company transfers all the risks and rewards of ownership of the financial assets to other enterprises substantially.

On derecognition of a financial asset measured at amortized cost in its entirety, the difference between the asset's carrying amount and the sum of the consideration received is recognized in profit or loss. On derecognition of equity instruments measured at fair value through other comprehensive income in its entirety, the accumulated profit or loss is transferred directly to retained earnings and is not reclassified to profit or loss.

2. Equity instruments

Equity instruments issued by the Group are recognized at the acquisition price less direct issue costs.

The repurchase of equity instruments issued by the Company is recognized in equity as a deduction. The purchase, sale, issue or cancellation of the Company's own equity instruments is not recognized in profit or loss.

3. Financial liabilities

All financial liabilities of the Group are subsequently measured at amortized cost using the effective interest method.

When a financial liability is derecognized, the difference between the carrying amount and the consideration paid (including any non-cash asset transferred or liability assumed) is recognized in profit or loss.

4. Derivatives

If derivatives are embedded in the asset host contract within the scope of IFRS 9 "Financial Instruments," the classification of financial assets is determined by the overall agreement. If derivatives are embedded in the asset host contract out of the scope of IFRS 9 (e.g., embedded in the host contract of financial liabilities), and if the embedded derivatives meet the definition of a derivative instrument of which their risks and characteristics are not closely related to those of the host contract, and the hybrid contracts are not measured at fair value through profit or loss, the derivatives are recognized as separate derivatives.

(XI) Hedge Accounting

The Group designates a portion of hedging instruments (including derivatives, embedded derivatives, and non-derivatives for hedging exchange rate risks) as cash flow hedges. Foreign exchange risk of a firm commitment is hedged with cash flow hedges.

Cash Flow Hedges

For a hedging instrument designated as and qualified for a cash flow hedge, the effective portion of fair value changes is recognized in other comprehensive income, whereas the ineffective portion is immediately recognized in profit or loss.

When a hedged item is recognized in profit or loss, the amount previously recognized in other comprehensive income is reclassified to profit or loss for the same period and recognized in the consolidated statements of comprehensive income under items associated with the hedged item. However, in case that a hedge of a forecast transaction will result in recognition of a non-financial asset or non-financial liability, the amount previously recognized in other comprehensive income is transferred from equity to the original cost of such a non-financial asset or non-financial liability.

The Group prospectively suspends hedge accounting only when the hedge relationship ceases to meet the criteria of hedge accounting, i.e., when a hedging instrument is expired, sold, terminated, or executed. Prior to the occurrence of a forecast transaction, the amount that had previously been recognized in other comprehensive income in the period during which the hedge still remained effective is recognized in equity. However, in case the forecast transaction is no longer expected, the amount that had been previously recognized in other comprehensive income is immediately recognized in profit or loss.

(XII) Revenue Recognition

After identifying the performance obligations of contracts with the customers, the Group allocates the transaction price to the performance obligations and recognizes revenue when performance obligations are met.

1. Revenue from the sale of goods

Revenue from the sale of goods comes from sales of concrete. When concrete is delivered to a customer's specified location, the customer has the right to use the product and bears the risk of obsolescence. Therefore, revenue and accounts receivable are recognized at that time.

2. Revenue from construction contracts

For real estate construction contracts, the Group recognizes revenue over the construction period and measures the progress on the basis of costs incurred relative to the total expected costs because costs incurred by the construction works are directly related to the progress in satisfying a performance obligation. A contract asset is recognized during the construction and is reclassified to accounts receivable at the point at which it is invoiced to the customer. If the payment received exceeds the revenue recognized to date, the Group recognizes a contract liability for the difference. Certain payments retained by the customer as specified in the contract is intended to ensure that the Group adequately completes all its contractual obligations. Such retention receivables are recognized as contract assets until the Group satisfies its performance obligations.

If the outcome of the performance obligations cannot be measured reliably, construction revenue is recognized only to the extent of the expenses incurred for satisfaction of performance obligations that are expected to be recovered.

(XIII) Leases

The Group evaluates whether a contract is (or includes) a lease on the contract establishment date.

1. The Group as lessor

Leases in which the lessee assumes substantially all of the risks and rewards of ownership are classified as finance leases. All other leases are classified as operating leases.

Under operating leases, lease payments after deducting lease incentives are recognized as revenue on a straight line basis over the relevant lease term.

2. The Group as lessee

Except that payments for leases of low value assets and short term leases to which exemption is applicable are recognized as expenses on a straight line basis over the lease term, other leases are recognized as right of use assets and lease liabilities on the lease start date.

Right of use assets are initially measured at cost (including the initially measured amount of lease liabilities, the lease payments paid before the lease start date less the lease incentives received, the initial direct cost, and the estimated cost of restoring underlying assets), and subsequently measured at cost less accumulated depreciation and accumulated impairment losses, and the re measurement of the lease liabilities are adjusted accordingly. Right of use assets are separately presented on the consolidated balance sheets.

Right of use assets are depreciated on a straight line basis from the lease start date to the end of the useful life or the expiration of the lease term, whichever is earlier.

A lease liability is initially measured at the present value of lease payments (including fixed payments and in substance fixed payments). When the interest rate implicit in a lease can be readily determined, lease payments are discounted using the interest rate. If the interest rate implicit in a lease cannot be easily determined, lease payments are discounted using the lessee's incremental borrowing rate.

Subsequently, lease liabilities are measured at amortized cost using the effective interest method, and interest expenses are amortized over the lease term. In the case that future lease payments change as a result of a change in the lease term, the Group remeasures the lease liability and correspondingly adjusts the right of use asset, except in the case when the carrying amount of the right of use asset has reduced to zero, in which case any residual remeasured amount shall be recognized in profit or loss. Lease liabilities are separately presented on the consolidated balance sheets.

(XIV) Employee benefits

1. Short-term employee benefits

Related liabilities for short term employee benefits are measured by the nondiscounted amount expected to be paid in exchange for employee services.

2. Post-employment benefits

Payments that should be contributed to defined contribution retirement benefit plans are recognized as an expense when employees have rendered service.

The defined benefit cost under defined benefit retirement plans (including service cost, net interest, and the remeasurement amount) are calculated based on the projected unit credit method. The cost of services (including the cost of services of the current period and the cost of services of the previous period, and profit and loss from repayment) and the net interest of the net defined benefit liability (asset) are recognized as employee benefit expenses as they occur. Remeasurement (comprising actuarial gains and losses, and return on plan assets net of interests) is recognized in other comprehensive income and included in retained earnings, and is not recycled to profit or loss in subsequent periods.

The net defined benefit liabilities (assets) are the shortfall (surplus) of the defined benefit retirement plan. A net defined benefit asset shall not exceed the present value of the contributions to be refunded from the plan, or the reductions in future contributions.

3. Termination benefits

The Group will recognize the termination benefits liability when it is no longer able to revoke the termination benefits offer or when it recognizes the related restructuring costs (whichever is earlier).

(XV) Income Tax

Income tax expenses are the sum of current income tax and deferred income tax.

1. Current-period income tax

An extra tax is levied on the unappropriated earnings pursuant to the Income Tax Act of the Republic of China and is recorded as income tax expense in the year when the shareholders' meeting resolves to appropriate the earnings.

Adjustments to income tax payable from previous years are recognized in the income tax of current period.

2. Deferred income tax

Deferred income tax is calculated based on the temporary difference between the carrying amount of the assets and liabilities and the taxable basis of the taxable income.

Deferred tax liabilities are generally recognized based on all taxable temporary differences. Deferred tax assets are recognized to the extent that it is probable that there is taxable income to be applied to temporary difference reductions or loss credits.

Deferred income tax liabilities are recognized for taxable temporary differences associated with investments in subsidiaries, except where the Group is able to control the reversal of the temporary difference and it is probable that the temporary difference will not reverse in the foreseeable future. For deductible temporary differences associated with such investment and equity, when it is probable that sufficient taxable income will be available to realize such temporary difference, a deferred tax asset is recognized, but only to the extent of the amount that is expected to be reversed in the foreseeable future.

The carrying amount of the deferred income tax assets is re-examined at each balance sheet date and the carrying amount is reduced for assets that are no longer likely to generate sufficient taxable income to recover all or part of the assets. The carrying amount of items that were not previously recognized as a deferred tax asset is also reviewed at each balance sheet date and is raised when it becomes probable that sufficient taxable profit will be available in the future to recover all or part of the asset.

Deferred income tax assets and liabilities are measured at the tax rate of the period of expected realization of assets or settlement of liabilities. The rate is based on the tax rate and tax laws that have been enacted prior to the balance sheet date or have been substantially legislated. Measurement of deferred income tax liabilities and assets is a reflection of the tax consequences resulting from the means by which the Group expects to recover or settle the carrying amount of its assets and liabilities at the balance sheet date.

3. Current and deferred taxes for the year

Current income tax and deferred income tax are recognized in profit or loss, except that for items associated with other comprehensive income, such taxes are recognized in other comprehensive income.

V. <u>The Primary Sources of Uncertainties in Major Accounting Judgments, Estimates, and Assumptions</u>

When the Group adopts accounting policies, the management must make judgments, estimates and assumptions based on historical experience and other critical factors for related information that are not readily available from other sources. Actual results may differ from these estimates.

The Group has taken into consideration the recent development of the COVID-19 pandemic in Taiwan and its possible impact on the economic environment, and has taken into account the significant accounting estimates. The management will continue to review the estimates and basic assumptions. If an amendment of estimates only affects the current period, it shall be recognized in the period of amendment; if an amendment of accounting estimates affects the current year and future periods, it shall be recognized in the period of amendment and future periods.

Construction contracts

Income or loss of construction contracts are recognized separately based on the percentage of completion of contractual activities, and the percentage of completion is measured at the proportion of the contract costs incurred to date to the estimated total contract costs. Changes in incentives and compensations stipulated in the contracts will be included in and recognized as contract revenue only when relevant uncertainties are subsequently eliminated and the probability of reversing the amount of accumulated contract revenue is quite low.

As estimated total costs and contractual activities are evaluated and judged by the management based on the nature of the different construction projects, the estimated amount of the contract, the duration of construction, the undertaking of construction and the construction methods, they may affect the calculation of the percentage of completion and the construction income or loss.

VI. Cash and Cash Equivalents

	December 31, 2021	December 31, 2020
Cash on hand and revolving funds	\$ 2,645	\$ 2,670
Bank checks and demand deposits	1,035,906	1,155,328
Cash equivalents (time deposits with original maturity date within 6 months)		
Bank time deposits	1,414,742	1,449,035
	<u>\$ 2,453,293</u>	\$ 2,607,033

The interest rate intervals of time deposits as of the balance sheet dates are as follows:

	December 31, 2021	December 31, 2020
Time deposits	0.12%~3.40%	0.40%~3.40%

Time deposits that do not meet the definition of cash equivalents have been reclassified under "financial assets carried at amortized cost." Please refer to Note IX.

VII. Financial assets measured at fair value through profit or loss

	December 31, 2021	December 31, 2020
Mandatorily measured at fair val through profit or loss	ue	
<u>Current</u>		
Derivative financial assets		
- Structured note (I)	\$ 391,013	\$ 399,851
Non-derivative financial assets		
- Structured deposits	103,710	465,688
- Domestic listed stocks	305,807	75,770
- Foreign listed stocks	119,415	-
- Fund beneficiary certificates	892,343	803,707
- Bank debentures	<u> 17,756</u>	
	<u>\$ 1,830,044</u>	<u>\$ 1,745,016</u>
Non-current		
- Domestic unlisted stocks	\$ 10,000	\$ -
- Private equity funds	<u>78,042</u>	67,355
	<u>\$ 88,042</u>	<u>\$ 67,355</u>

(I) Structured notes not yet matured as of the balance sheet date are notes linking up with the stock prices of underlying securities which pay a fixed interest before their maturity dates no matter what the stock prices are. If a price trigger was set up and the stock price is higher than the early exercise price, the note will mature earlier, to redeem the principal plus the fixed interest; if the stock price on the maturity date is less than the exercise price, in addition to a fixed interest, the note will be converted into stocks holding the underlying securities at the exercise price. Contracts not yet maturing are as follows:

December 31, 2021

	Amount (NT\$		Interes	
Subject Securities	Thousands)	Maturity Date	t Rate	Exercise Price
Alcoa Corporation (AA)	USD1,000	March 30, 2022	10%	USD 35.8191
SEA LIMITED (SE)	USD1,000	March 17, 2022	12%	USD273.5691
Alcoa Corporation (AA)	USD1,000	April 19, 2022	12%	USD 32.4204
Cleveland-Cliffs Inc. (CLF)	USD1,000	March 30, 2022	10%	USD 13.7860
Square Inc. (SQ)	USD1,000	February 24, 2022	12%	USD173.8032
KraneShares CSI China Internet ETF (KWEB)	RMB4,000	March 17, 2022	12%	USD 35.9598
SEA LIMITED (SE)	USD1,000	March 8, 2022	10%	USD280.2804
BioNTech SE (BNTX)	USD1,000	April 20, 2022	12%	USD203.3455
Square, Inc. (SQ)	USD1,000	March 8, 2022	10%	USD208.0847
TESLA, INC. (TSLA)	USD1,000	March 25, 2022	10%	USD667.9148
Square Inc. (SQ)	USD1,000	March 18, 2022	12%	USD205.1585
SEA LIMITED (SE)	USD1,000	April 19, 2022	12%	USD226.2885
Boeing Company (BA)	USD1,000	April 19, 2022	12%	USD156.8986
Freeport-McMoRan, Inc. (FCX)	USD1,000	April 19, 2022	12%	USD 27.6997
Cleveland-Cliffs Inc. (CLF)	USD1,000	April 19, 2022	12%	USD 13.0940
Tencent Holdings Limited (700HK)	RMB4,000	March 3, 2022	12%	HK\$386.1883

December 31, 2020

	Amount (NT\$		Interest	
Subject Securities	Thousands)	Maturity Date	Rate	Exercise Price
ADOBEINC. (ADBE)	USD1,000	April 9, 2021	10%	USD396.1580
ADVANCEDMICRODEVICES,INC. (AMD)	USD1,000	March 18, 2021	12%	USD72.7982
SALESFORCE.COMINC (CRM)	USD1,000	February 5, 2021	8%	USD206.2025
NETFLIX,INC. (NFLX)	USD1,000	March 31, 2021	12%	USD456.2408
NETFLIX,INC. (NFLX)	USD1,000	April 9, 2021	10%	USD401.5073
PAYPALHOLDINGS,INC. (PYPL)	USD1,000	April 9, 2021	10%	USD172.0163
QUALCOMMINCORPORATED (QCOM)	USD1,000	April 9, 2021	10%	USD121.1840
SEALIMITED (SE)	USD1,000	March 18, 2021	10%	USD146.5504
SHOPIFYINC (SHOP)	USD1,000	March 18, 2021	10%	USD841.6549
ISHARESSILVERTRUST (SLV)	USD1,000	March 3, 2021	8%	USD18.9654
SQUARE,INC. (SQ)	USD1,000	March 18, 2021	12%	USD173.1476
TESLA,INC. (TSLA)	USD1,000	April 9, 2021	10%	USD341.2078
TESLA,INC. (TSLA)	USD1,000	March 18, 2021	10%	USD390.5603
TAIWANSEMICONDUCTORMANUFACT URINGCOLTD (TSM)	USD1,000	March 18, 2021	10%	USD87.1565

	December 31, 2021	December 31, 2020
Investment in equity instruments		
Domestic listed stocks		
Current	\$ 23,126	\$ 24,569
Non-current	525,553	398,003
	<u>\$ 548,679</u>	<u>\$ 422,572</u>

The Group invested in domestic and foreign common stock pursuant to its medium-term and long-term strategies for the purpose of making a profit. The management elected to designate these investments to be measured at fair value through other comprehensive income as they believed that recognizing short-term fluctuations in these investments' fair value in profit or loss would not be consistent with the aforementioned strategy of holding these investments for long-term purposes.

For financial assets pledged at fair value through other comprehensive income, please refer to Note XXXII.

IX. Financial Assets at Amortized Cost

	December 31, 2021	December 31, 2020
Current		
Time deposits with original maturity date over six months	\$ 425,000	\$ -
Restricted bank deposits (1)	117,446	63,364
Restricted bank term deposits (1)	21,446	199,360
Restricted bills with repurchase agreement (1)	10,010 \$ 573,902	30,017 \$ 292,741
Non-current		
Pledged certificate of deposit	<u>\$</u>	<u>\$ 5,696</u>

(1) The above restricted financial assets are held by the Group in accordance with the Management, Utilization, and Taxation of Repatriated Offshore Funds Act, and their use is subject to the restrictions of the Management, Utilization, and Taxation of Repatriated Offshore Funds Act.

The interest rate intervals for term deposits and repurchase agreement as of the balance sheet dates are as follows:

	December 31, 2021	December 31, 2020
Time deposits with original maturity date over six months	0.22%~0.23%	_
Restricted bank term deposits	0.18%~0.25%	0.35%
Restricted bills with repurchase agreement	0.19%	0.63%~0.75%
Pledged certificate of deposit	_	0.50%

For information on pledged financial assets at amortized cost, please refer to Note XXXII.

X. Notes Receivable and Accounts Receivable

	December 31, 2021	December 31, 2020
Notes receivable	<u>\$ 34,536</u>	<u>\$ 89,256</u>
Accounts receivable		
Measured at amortized cost		
Total carrying amount	\$ 312,055	\$ 659,220
Less: Allowance losses	(70,693)	(74,839)
	<u>\$ 241,362</u>	<u>\$ 584,381</u>

Accounts receivable

The credit policy of the Group is mainly contract-based, and the notes receivable and accounts receivable are not interest-bearing. To minimize credit risk, the management of the Group has delegated a team responsible for determining credit limits, credit approvals and other monitoring procedures to ensure that follow-up action is taken to recover overdue debts. In addition, the Group reviews the recoverable amount of each individual account receivable on the balance sheet date to ensure that adequate allowance is made for possible irrecoverable amounts. As such, the Group's management concludes that the credit risk has been significantly reduced.

The impairment assessment of the Group's accounts receivable is based on individual assessment, aging analysis, historical experience and analysis of customers' current financial position to estimate the amount of irrecoverable receivables. Some of the overdue receivables are under legal proceedings in accordance with the written agreements.

In determining the recoverability of accounts receivable, the Group considers the change in the quality of credit from the time the receivables are originally granted to the time they are presented on the balance sheet. An appropriate allowance for loss is recognized when the receivables are assessed to be irrecoverable beyond the credit period.

The Group writes off accounts receivable when there is information indicating that the debtor is experiencing severe financial difficulty and there is no realistic prospect of recovery of the receivables. For accounts receivable that have been written off, the Group continues to engage in enforcement activity to attempt to recover the receivables due. Where recoveries are made, they are recognized in profit or loss.

Aging analysis of notes receivable of the Group is as follows:

• •	•	
	December 31, 2021	December 31, 2020
Not overdue	<u>\$ 34,536</u>	<u>\$ 89,256</u>
Aging analysis of accounts receivable of	the Group is as follows:	
	December 31, 2021	December 31, 2020
Not overdue	\$ 205,591	\$ 518,103
Less than 180 days	7,340	64,019

		December 31, 2021	December 31, 2020
	181~360 days	14,148	16,134
	More than 361 days	<u>84,976</u>	60,964
	Total	<u>\$ 312,055</u>	<u>\$ 659,220</u>
	Changes in allowance losses for accounts re	ceivable are as follows:	
		2021	2020
	Balance - beginning of year	\$ 74,839	\$ 103,207
	Add: Impairment loss recognized (reversed)	8,232	(5,823)
	Less: Write-off for the period	(12,027)	-
	Less: Reclassification of non-current assets held for sale	-	(23,459)
	Exchange difference	(351)	914
	Balance - end of year	<u>\$ 70,693</u>	<u>\$ 74,839</u>
XI.	<u>Inventories (for construction business)</u>		
		December 31, 2021	December 31, 2020
	Xinzhi Section, Xinzhuang District	<u>\$465,926</u>	<u>\$465,926</u>

The Group acquired the land sitting at the northern part of the industrial zone in Xinzhuang District in July 2017. The purpose of holding such land is to construct commercial buildings for sale. The land is also pledged to financial institutions for loans. Please refer to Notes XVIII and XXXII.

XII. <u>Prepayments</u>

	December 31, 2021	December 31, 2020
Prepayments for construction contracts	\$105,689	\$ 37,210
Tax overpaid retained	4,973	7,926
Prepaid insurance	3,003	4,122
Others	5,746	4,333
	<u>\$119,411</u>	<u>\$ 53,591</u>

XIII. <u>Subsidiary</u>

(I) Subsidiaries included in the consolidated financial statements The entities of the consolidated financial statements are as follows:

			Shareholdin	g Percentage	
Name of Investor	Subsidiary Company Name	Business Activities	December 31, 2021	December 31, 2020	Explanation
The Company	Golden Canyon Limited (Golden Canyon)	Reinvestment	100%	100%	
	Silver Shadow Holding Limited (Silver Shadow)	Reinvestment	100%	100%	
	Shun Long International Electrical Engineering Co., Ltd. (Shun Long)	Undertaking mechanical, electrical and plumbing/refrigeration/a ir conditioning engineering; wholesale and retail of equipment	100%	100%	Please refer to Note XXVII.
	Chien Kuo Building Co., Ltd. (Chien Kuo Building)	Building construction commission; public housing lease and sale	100%	100%	
	Anping Property Co., Ltd. (Anping Property)	Housing and building development and lease	-	-	(Note 1)
	Golden Canyon Venture Capital Investment Co., Ltd. (Golden Canyon Venture Capital)	Venture capital	100%	100%	(Note 2)
	Golden Canyon II Venture Capital Investment Co., Ltd. (Golden Canyon Venture Capital II)	Venture capital	100%	-	(Note 3)
Subsidiaries of Golden Canyon and Silver Shadow	Chien Kuo Construction Consultant (Kunshan) Co., Ltd. (Chien Kuo Construction Consultant)	Engineering technology; procurement planning; installation consultation	-	-	(Note 4)
	CK Asia Co., Ltd. (CK Asia)	Reinvestment	100%	100%	
	CK Asia (Shanghai) Information Technology Co., Ltd. (Shanghai Information)	Computer software technology development and consultation	100%	100%	
	Yangzhou Chien Yung Concrete Co., Ltd. (Yangzhou Chien Yung)	Production and sale of concrete and concrete products	100%	100%	
	Suzhou Chien Hua Concrete Co., Ltd. (Suzhou Chien Hua)	Production and sale of concrete and concrete products	-	-	Please refer to Note XXVI.
	Wuxi Chien Bang Concrete Co., Ltd. (Wuxi Chien Bang)	Production and sale of concrete and concrete products	-	100%	Please refer to Note XXVI.
	Chien Ya (Yangzhou) Technology Consultant Co., Ltd. (Chien Ya Yangzhou)	Computer software technology development and consultation	-	100%	(Note 5)
	Chien Ya (Suzhou) Information Technology Consultant Co., Ltd. (Chien Ya Suzhou)	Computer software technology development and consultation	-	100%	(Note 6)
	Chien Ya (Wuxi) Information Technology Consultant Co., Ltd. (Chien Ya Wuxi)	Computer software technology development and consultation	-	100%	(Note 7)

Subsidiaries included in the consolidated financial statements are described as follows:

- (1) Anping Property Co., Ltd. was liquidated in December 2020.
- (2) Golden Canyon Venture Capital was established on August 17, 2020 as a whollyowned subsidiary of the Company.
- (3) Golden Canyon Venture Capital II was established on June 3, 2021 as a whollyowned subsidiary of the Company.
- (4) The liquidation of Chien Kuo Construction Consultant was completed on May 20, 2020.
- (5) The liquidation of Chien Ya Yangzhou was completed on September 27, 2021.
- (6) The liquidation of Chien Ya Suzhou was completed on November 16, 2021.
- (7) The liquidation of Chien Ya Wuxi was completed on August 11, 2021.
- (II) Subsidiaries not included in the consolidated financial statements: None.

XIV. Non-current Assets Held for Sale and Disposal Group Held for Sale

(I) Discontinued operations

On August 12, 2020, the Group entered into a contract to dispose of Wuxi Chien Bang, a subsidiary responsible for concrete business of the Group. No impairment loss was recognized in respect of the subsidiary classified as held for sale because the selling price exceeded the carrying amount of the related net assets. The transaction was completed in February 2021 (please refer to Note XXVI) The disposal of the subsidiary in charge of concrete business is consistent with the Group's long-term business strategy focusing on construction business. As the subsidiary meets the definition of a discontinued operation, it is expressed as a discontinued operation, and the related profit or loss for 2020 is reclassified as discontinued operation profit or loss.

Information on the profit or loss and cash flows of the discontinued operation is as follows:

	2020
Sales revenue	\$ 450,448
Cost of goods sold	$(\underline{416,587})$
Gross profit	33,861
Selling and marketing expenses	(16,736)
General and administrative expenses	(<u>18,945</u>)
Net operating income (loss)	(1,820)
Other income	6,213
Other gains and losses	71,498
Finance costs	(602)
Income before income tax	75,289
Income tax expense	$(\underline{2,520})$
Profit from discontinued operations	<u>\$ 72,769</u>
Profit from discontinued operations are attributable to	
Owners of the parent	\$ 72,769
Non-controlling interests	
	<u>\$ 72,769</u>
Cash flows	
Operating activities	\$ 889,590
Investing activities	102,699
Financing activities	(41,608)
Net cash flows	<u>\$ 950,681</u>

(II) Non-current Assets Held for Sale

The Board of Directors of the Group resolved on July 30, 2020 to sell all of the equity of Wuxi Chien Bang to Wuxi Dekai New Material Technology Co., Ltd. and signed an equity transfer agreement on August 12, 2020. As of December 31, 2020, the transfer payment of NT\$531,083 thousand (RMB 121,674 thousand) was received in advance and the equity was disposed of on February 5, 2021. For related information, please refer to Note XXVI.

Assets and liabilities classified in the held-for-sale disposal group are as follows:

	Decen	nber 31, 2020
Cash	\$	11,304
Notes receivable		16,923
Accounts receivable		223,095
Other receivables		11,054
Inventories		7,784
Prepayments		909
Other current assets		394
Property, Plant, and Equipment		78,098
Right-of-use assets	_	4,393
Total non-current assets held for sale	<u>\$</u>	353,954
Accounts payable	\$	9,693
Other payables		10,196
Contract liability		9,338
Other current liabilities		1,047
Liabilities directly associated with non- current assets held for sale	<u>\$</u>	30,274
Equity directly associated with non- current assets held for sale	(<u>\$</u>	83,092)

XV. Property, Plant, and Equipment

	Free	hold land	В	uildings		achinery uipment		nsportation juipment		Office uipment		easehold rovements		Other uipment		Total
Cost																
Balance as of January 1, 2020	\$	15,742	\$	76,893	\$	83,048	\$	30,313	\$	7,822	\$	17,462	\$	59,080	\$	290,360
Addition		-		4,728		2,364		200		39		367		3,119		10,817
Disposal		-	(12,098)	(33,423)	(1,754)	(2,799)	(115)	(37,257)	(87,446)
Reclassified to held for sale		-	(76,046)	(51,554)	(25,336)	(1,577)		-	(14,207)	(168,720)
Reclassification of prepayment for equipment		-		7,092		-		-		-		-		-		7,092
Net exchange differences				1,173		645		488	-	42	-		-	92	_	2,440
Balance as of December 31, 2020	\$	15,742	\$	1,742	\$	1,080	\$	3,911	\$	3,527	\$	17,714	\$	10,827	\$	54,543
Accumulated depreciation																
Balance as of January 1, 2020	\$	-	\$	37,235	\$	59,363	\$	25,857	\$	6,149	\$	7,329	\$	28,385	\$	164,318
Depreciation expense		-		2,199		2,432		1,300		307		3,048		2,299		11,585
Disposal		-	(7,858)	(32,038)	(554)	(2,016)	(115)	(22,986)	(65,567)
Reclassified to held for sale		-	(30,830)	(29,607)	(25,185)	(1,303)		-	(3,697)	(90,622)
Net exchange differences			_	456	_	355	_	420	_	41	_	<u> </u>	(20)	_	1,252
Balance as of December 31, 2020	\$		<u>\$</u>	1,202	\$	505	\$	1,838	\$	3,178	\$	10,262	\$	3,981	\$	20,966
Net worth as of December 31, 2020	<u>\$</u>	15,742	<u>s</u>	540	<u>s</u>	575	<u>\$</u>	2,073	<u>\$</u>	349	<u>\$</u>	7,452	<u>s</u>	6,846	<u>\$</u>	33,577
Cost																
Balance as of January 1, 2021	\$	15,742	\$	1,742	\$	1,080	\$	3,911	\$	3,527	\$	17,714	\$	10,827	\$	54,543
Addition		-		-		1,934		1,538		886		174		2,407		6,939
Disposal		-		-		-	(149)	(196)	(115)		-	(460)
Net exchange differences			_			<u>-</u>	(20)	(<u>13</u>)	-	<u> </u>			(33)
Balance as of December 31, 2021	\$	15,742	\$	1,742	\$	3,014	\$	5,280	\$	4,204	\$	17,773	\$	13,234	\$	60,989
Accumulated depreciation																
Balance as of January 1, 2021	\$	-	\$	1,202	\$	505	\$	1,838	\$	3,178	\$	10,262	\$	3,981	\$	20,966
Depreciation expense		-		48		390		671		212		3,068		2,165		6,554
Disposal		-		-		-	(44)	(196)	(115)		-	(355)
Net exchange differences					_		(10)	(<u>13</u>)					(23)
Balance as of December 31, 2021	\$		\$	1,250	\$	895	\$	2,455	\$	3,181	\$	13,215	\$	6,146	\$	27,142
Net worth as of December 31, 2021	<u>\$</u>	15,742	<u>s</u>	492	<u>s</u>	2,119	<u>\$</u>	2,825	<u>\$</u>	1,023	<u>\$</u>	4,558	<u>\$</u>	7,088	<u>\$</u>	33,847

Depreciation expenses of the Group's property, plant and equipment were computed by significant component using the straight line method over the following estimated useful lives:

Buildings

Main buildings of plant	61 years
Rooftop construction	22 years
Leasehold improvements	3~6 years
Machinery equipment	7 years
Transportation equipment	6 years
Office equipment	3~4 years
Other Equipment	4~9 years

XVI. Lease Agreement

(I) Right-of-use assets

	December 31, 2021	December 31, 2020
Carrying amount of right-of-use assets		
Land	\$ -	\$ -
Buildings	20,001	23,543
Transportation equipment	3,283	<u>1,506</u>
	<u>\$ 23,284</u>	<u>\$ 25,049</u>
	2021	2020
Additions to right-of-use assets	<u>\$ 11,868</u>	<u>\$ 13,318</u>
Depreciation expense of right- of-use assets		
Land	\$ -	\$ 239
Buildings	11,821	9,849
Transportation equipment	1,812	1,947
	<u>\$ 13,633</u>	<u>\$ 12,035</u>

Other than the increase and recognition of depreciation expenses above, the Group's right-of-use assets did not undergo significant sublease and impairment for 2021 and 2020.

(II) Lease liabilities

	December 31, 2021	December 31, 2020
Carrying amount of lease liabilities		
Current (listed as other current liabilities)	<u>\$ 14,150</u>	<u>\$ 9,408</u>
Non-current (listed as other non-current liabilities)	<u>\$ 9,512</u>	<u>\$ 15,955</u>

The discount rate intervals of the lease liabilities are as follows:

	December 31, 2021	December 31, 2020
Land	_	1.65%
Buildings	1.65%~4.57%	1.65%
Transportation equipment	3.00%	3.00%

(III) Other lease information

	2021	2020
Short-term lease expense	<u>\$ 10,334</u>	<u>\$ 6,360</u>
Total cash outflow on lease	<u>\$ 23,904</u>	<u>\$ 18,006</u>
. <u>Investment Property</u>	2021	2020
Cost		
Balance - beginning of year	\$ 145,086	\$ 207,348
Disposal	(24,479)	(62,262)
Balance - end of year	<u>\$ 120,607</u>	<u>\$ 145,086</u>
Accumulated depreciation and impairment	** • • • • • • • • • • • • • • • • • •	0.001
Balance - beginning of year	\$ 22,443	\$ 31,921
Depreciation expense	997	1,076
Impairment loss	-	2,252
Disposal	(5,320)	(12,806)
Balance - end of year	<u>\$ 18,120</u>	<u>\$ 22,443</u>
Net amount - end of year Fair Value	\$ 102,487 \$ 131,795	\$ 122,643 \$ 152,426

Depreciation expenses of investment property are provided using the straight-line method over 3~50 years of useful lives.

The fair value of investment property is calculated by reference to the latest transaction price in the neighborhood.

For the amount of investment property pledged by the Group as collateral against its secured borrowings, please refer to Note XXXII.

XVIII. Loans

XVII.

(I) Short-term loans

	December 31, 2021	December 31, 2020
Unsecured loans		
Credit line loans	<u>\$200,000</u>	<u>\$ 15,000</u>
Annual interest rate (%)	2 2 42 4 2 2 2 2 2 4	
(Effective interest rate)	$0.94\% \sim 0.99\%$	1.45%

(II) Long-term loans

	December 31, 2021	December 31, 2020
Secured loans (Note XXXII)		
Bank loans (1)	\$350,000	\$350,000
Less: Current portion	(350,000)	_
Subtotal	_	\$350,000
Unsecured loans		
Long-term commercial paper payables (2)	150,000	600,000
Less: Discount on long-term commercial papers payable	(138)	(858)
	149,862	599,142
Less: Current portion	(_149,862)	(449,292)
Subtotal	<u>-</u> _	149,850
Long-term loans	<u>\$</u>	<u>\$499,850</u>
Annual interest rate (effective rate)	1.35%~1.36%	1.35%~1.68%

- 1. To obtain land held for construction (classified as Inventories (for construction business)), the Group entered into the medium and long-term loan contract with the bank in June 2017. The maturity date is July 12, 2022. Interest is being paid monthly, and the principal should be repaid in full upon maturity. The land is pledged as collateral.
- 2. The long-term commercial papers issued by the Group are issued cyclically according to the contract. Since the original contract period is more than 12 months and the Group intends to continue the long-term refinancing, it is classified as long-term commercial paper.

The long-term commercial papers payable that have not matured on the balance sheet date are as follows:

December 31, 2021

Guarantor/ Accepting Institution	Nominal Amount	Discounted Amount	Carrying Amount	Effective Interest Rate Interval	Collateral
Mega International Commercial Bank	\$ 150,000	(\$ 138)	\$ 149,862	1.36%	None

December 31, 2020

Guarantor/ Accepting Institution	Nominal Amount	2.00	counted nount	Carrying Amount	Effective Interest Rate Interval	Collateral
Shanghai Commercial and Savings Bank	\$ 300,000	(\$	466)	\$ 299,534	1.65%	None
Entie Commercial Bank	150,000	(242)	149,758	1.68%	None
Mega International					1.36%	None
Commercial Bank	150,000	(<u>150</u>)	149,850		
	\$ 600,000	(<u>\$</u>	<u>858</u>)	<u>\$ 599,142</u>		

XIX. Accounts payable

Accounts payable include construction retainage payable for construction contracts. Construction retainage payable is not interest-bearing, and will be paid at the end of the retention period of each construction contract. The aforesaid retention period, usually more than one year, is the normal business cycle of the Group.

XX. Post retirement Benefit Plans

(I) Defined Contribution Plan

The pension system applicable to the Group under the "Labor Pension Act" is a defined contribution plan under government administration, to which the Group contributes 6% of employees' monthly salary and wages to their personal accounts at the Bureau of Labor Insurance.

(II) Defined Benefit Plans

The Group's pension system under the "Labor Standards Act" is a defined benefit pension plan managed by the government. Pension payment to an employee is calculated based on her/his number of service years and average salary/wage of the last 6 months prior to approved retirement. The Group contributes monthly an amount equal to 2% of the employees' monthly salaries and wages to a retirement fund that is deposited with Bank of Taiwan under the name of The Supervisory Committee of Workers' Retirement Fund. Before the end of year, if the balance at the retirement fund is not sufficient to pay employees who will meet the retirement criteria next year, a lump sum deposit for the shortfall should be made before the end of March of the following year. The retirement fund is managed by the Bureau of Labor Funds, Ministry of Labor, and the Group does not have rights to influence its investment management strategy.

The funds for defined benefit plans included in the consolidated balance sheets are as follows:

	December 31, 2021	December 31, 2020
Present value of defined benefit obligations	\$ 33,358	\$ 38,752
Fair value of plan assets	(33,101)	(<u>35,806</u>)
Net defined benefit liabilities (listed as other non-current liabilities)	<u>\$ 257</u>	<u>\$ 2,946</u>

Changes in net defined benefit liabilities are as follows:

	Present value of defined benefit obligations	Fair Value of plan assets	Net defined benefit liabilities
January 1, 2020	\$ 36,027	(\$ 33,681)	\$ 2,346
Service costs			
Current service cost	333	-	333
Interest expense (income)	250	(236)	14
Recognized in profit and loss	583	(236)	347
Remeasurement			
Return on plan assets (excluding amounts that are included in net interest)	-	(1,206)	(1,206)
Actuarial loss - Experience adjustments	852	-	852
Actuarial gain - Change in demographic and financial assumptions	1,290		1,290
Recognized in other comprehensive income	2,142	(1,206)	936
Contribution from employer	_	(683)	(683)
December 31, 2020	38,752	(<u>35,806</u>)	2,946
Service costs			
Current service cost	303	-	303
Interest expense (income)	115	(107)	8
Recognized in profit and loss	418	(107)	311
Remeasurement			
Return on plan assets (excluding amounts that are included in net interest)	-	(517)	(517)
Actuarial loss - Experience adjustments	(875)	-	(875)
Actuarial gain - Change in demographic and financial assumptions	(926)	-	(926)
Recognized in other comprehensive income	(1,801)	(517)	(2,318)
Contribution from employer	-	(682)	(682)
Benefits paid	(4,011)	4,011	<u>-</u>
December 31, 2021	<u>\$ 33,358</u>	(<u>\$ 33,101</u>)	<u>\$ 257</u>

The amounts recognized in profit or loss for the defined benefit plans are summarized by function as follows:

	2021	2020
By function		
Operating costs	\$ 298	\$ 202
Operating expenses	13	145
	<u>\$ 311</u>	<u>\$ 347</u>

The Group has the following risks owing to the implementation of the pension system under the "Labor Standards Act":

- 1. Investment risk: The pension funds are invested in local and foreign equity and debt securities, bank deposits, etc. The investment is conducted at the discretion of the Bureau of Labor Funds, Ministry of Labor, or through its designated agencies. However, the rate of return on plan assets shall not be less than the average interest rate on a two year time deposit published by the local banks.
- 2. Interest rate risk: A decrease in the government bond interest rate will increase the present value of the defined benefit obligation. However, the return on the debt investments of the plan assets will also increase. Those two will partially offset each other.
- 3. Payroll risk: The present value of the defined benefit obligation is calculated by reference to the future salary of plan participants. As such, an increase in the salary of the plan participants will raise the present value of the defined benefit obligation.

The present value of the Group's defined benefit obligations is calculated by certified actuaries and the major assumptions on the measurement date are as follows:

	December 31, 2021	December 31, 2020
Discount rate	0.67%	0.30%
Expected growth rate of salary	2.00%	2.00%

If reasonable changes occur in major actuarial assumptions respectively with other assumptions unchanged, the present value of defined benefit obligations will increase (decrease) as follows:

	December 31, 2021	December 31, 2020
Discount rate		
Increase by 0.25%	(<u>\$ 648</u>)	(<u>\$ 813</u>)
Decrease by 0.25%	<u>\$ 667</u>	<u>\$ 838</u>
Expected growth rate of salary		
Increase by 0.25%	<u>\$ 656</u>	<u>\$ 822</u>
Decrease by 0.25%	(<u>\$ 641</u>)	(<u>\$ 802</u>)

As actuarial assumptions may be related to one another, the likelihood of fluctuation in a single assumption is not high. Therefore, the aforementioned sensitivity analysis may not reflect the actual fluctuations of the present value of defined benefit obligations.

	December 31, 2021	December 31, 2020
Expected contribution amounts within 1 year	<u>\$ 621</u>	<u>\$ 680</u>
Average maturity period of defined benefit obligations	7 years	8 years

XXI. Equity

(I) Capital

	December 31, 2021	December 31, 2020
Number of authorized shares (in		
1,000 shares)	<u>500,000</u>	500,000
Authorized capital	\$ 5,000,000	\$ 5,000,000
Number of issued and paid shares		
(in 1,000 shares)	<u>257,440</u>	<u>257,440</u>
Issued capital	<u>\$ 2,574,401</u>	<u>\$ 2,574,401</u>

The par value of common share issued is NT\$10 per share. Each share is entitled to the right to vote and receive dividends.

To maintain the Company's credit and shareholder equity, the Board resolved on March 27, 2020 to repurchase the treasury stock and set the record date for capital reduction on August 14, 2020. The paid-in capital is 257,440 thousand shares after the retirement of 10,000 thousand shares of treasury stock.

(II) Additional paid-in capital

	December 31, 2021	December 31, 2020
May be used to offset deficits, appropriated as cash dividends or transferred to capital (1)		
Stock issuance premium	\$ 190,053	\$ 190,053
Treasury stock transactions	13,528	13,528
Difference between prices of shares acquired from subsidiaries and book value	993	993
May only be used to offset deficits Adjustment in additional paid in		
Adjustment in additional paid-in capital of subsidiaries using equity method	73	73
May not be used for any purpose		
Employee stock options	<u>205</u>	205
	<u>\$ 204,852</u>	<u>\$ 204,852</u>

(1) This type of additional paid-in capital may be used to offset deficits, if any, or to distribute cash dividends or to transfer to capital, but the transfer is up to a certain ratio of paid-in capital every year.

(III) Retained earnings and dividend policy

According to the earnings appropriation policy set forth in the Articles of Incorporation of the Company, the annual net income, if any, should be used to pay off all the taxes and duties, as well as to compensate prior years' deficits. The remaining amount, if any, should be appropriated in the following order:

- 1. Provide legal reserve pursuant to laws and regulations.
- 2. Provide (or reverse) special reserves pursuant to laws and regulations or for operating necessities.
- 3. The remaining balance, along with unappropriated earnings of prior years, shall be proposed by the Board of Directors for earnings distribution, which shall then be resolved by the shareholders' meeting.

For the appropriation policy regarding compensation to employees and remuneration to directors as set forth in the Company's Articles of Incorporation, please refer to Note XXIII (VI).

The Company's dividend policy takes into account the environment and growth of the industry, long-term financial plans and optimization of shareholders' equity. Cash dividends to be appropriated in a year shall not be less than 10% of the total dividends to be appropriated for the year.

The Company appropriates and reverses special reserves in accordance with the regulations in Jin-Guan-Zheng-Fa's Letter No. 1010012865 from the FSC and "Q&A on the Applicability of the Appropriation of Special Reserve after the Adoption of the International Financial Reporting Standards (IFRSs)." If other shareholders' equity deductions are reversed afterward, the reversal may be applicable for the appropriation of earnings.

The Company shall set aside a legal reserve until it equals the Company's paid-in capital. Such legal reserve may be used to offset deficits. If the Company has no deficit and the legal reserve has exceeded 25% of the Company's paid-in capital, the excess may be distributed in cash.

The Company held the regular shareholders' meeting on July 22, 2021, and June 23, 2020, and respectively resolved the 2020 and 2019 earnings distribution proposals as follows:

	Proposal of Earnings Appropriation		Dividends per Share (NT\$)		
	2020		2019	2020	2019
Legal reserve	\$ 37,308	\$	18,910		
Appropriation (reversal) of special reserve	34,854	(18,090)		
Cash dividends	205,952		133,720	\$ 0.80	\$ 0.50

The appropriation of earnings and dividends per share for 2021 proposed by the Board of Directors on March 24, 2022 are as follows:

	Proposal of Earnings Appropriation	Dividends per Share (NT\$)
Legal reserve	\$ 42,086	
Reversal of special reserve	(34,566)	
Cash dividends	257,440	\$ 1.0

The distribution of earnings for 2021 is subject to the resolution of the Stockholders' meeting to be held on June 21, 2022.

(IV) Treasury stock

Accounting subject	Repurchase for Cancellation (In 1,000 Shares)
Number of shares as of January 1, 2020	\$ -
Increase for the year	10,000
Cancellation for the year	(10,000)
Number of shares as of December 31, 2020	<u>\$</u>

Treasury stocks held by the Company may not be pledged nor assigned rights such as dividend appropriation and voting rights in accordance with the Securities and Exchange Act

XXII. Revenue

(I) Revenue from contracts with customers

	2021	2020
Revenue from construction contracts	\$ 5,326,133	\$ 6,762,457
Others	<u>298</u>	361
	<u>\$ 5,326,431</u>	<u>\$ 6,762,818</u>

The real estate construction contracts of the construction department specify the adjustment for price index fluctuations, performance bonus and penalties for delay, and the Group estimates the most possible amount for transaction price by reference to the past contracts of similar conditions and scale.

(II) Contract balance

	December	: 31, 2021	December 31, 2020			
	Construction Segment	Discontinued Segment	Construction Segment	Discontinued Segment		
Accounts receivable (Note X)	<u>\$ 236,691</u>	<u>\$ 4,671</u>	<u>\$ 401,058</u>	<u>\$ 183,323</u>		
Contract assets						
Real estate construction	\$ 783,730	\$ -	\$ 819,682	\$ -		
Construction retainage receivable	839,879	-	768,203	-		
Less: Allowance losses	(1,514)	<u> </u>	(1,514)	_		
	\$1,622,095	<u>\$</u>	\$1,586,371	<u>\$ -</u>		
Contract liability						
Real estate construction	<u>\$ 287,695</u>	<u>\$</u>	\$ 93,909	<u>\$</u>		

(III) Contracts with customers that have not been fully completed

The aggregate amount of the amortized transaction price of which the performance obligations have not been satisfied and the anticipated years to recognize the revenue for the construction contracts signed by the Group as of December 31, 2021 are as follows:

Anticipated years to recognize revenue	December 31, 2021
2022~2027	<u>\$ 15,357,210</u>

XXIII. Net Income from Continuing Operations

(I) Other income

	2021	2020
Interest income	\$ 66,232	\$ 44,231
Dividend income	70,475	23,481
Others	5,963	7,549
Less: Discontinued operations	<u>-</u> _	(6,213)
	<u>\$142,670</u>	<u>\$ 69,048</u>

(II) Other gains and losses

	2021	2020
Net gain on disposal of subsidiaries	\$145,987	\$ 99,306
Loss on foreign currency exchange, net	(5,192)	(18,815)
Gain (loss) on valuation of financial assets at fair value through profit or loss	(7,800)	37,265
Gain on disposal of associates, net	-	3,510
Impairment loss on investment properties	-	(2,252)
Gain (loss) on disposal of investment properties	62	(1,838)
Gains on disposal of property, plant and equipment	22	67,568
Litigation compensation loss	-	(2,394)
Others	(6,844)	(5,722)
Less: Discontinued operations	-	(<u>71,498</u>)
	<u>\$126,235</u>	<u>\$105,130</u>
(III) Finance costs		
	2021	2020
Interest expenses		
Interest on bank loans	\$ 8,702	\$ 11,851
Lease liabilities	517	562
Less: Discontinued operations	_	(602)
	<u>\$ 9,219</u>	<u>\$ 11,811</u>

(IV) Depreciation and amortization expenses

		2021	2020
	Property, Plant, and Equipment	\$ 6,554	\$ 11,585
	Right-of-use assets	13,633	12,035
	Investment Property	997	1,076
	Intangible assets	<u>295</u>	1,011
	Total	<u>\$ 21,479</u>	<u>\$ 25,707</u>
	Depreciation expenses by function		
	Operating costs	\$ 2,455	\$ 1,856
	Operating expenses	17,770	15,955
	Other gains and losses	959	1,038
	Discontinued operations	_	5,847
		<u>\$ 21,184</u>	<u>\$ 24,696</u>
	Amortization expenses by function		
	Operating costs	\$ 3	\$ -
	Operating expenses	<u>292</u>	<u> 1,011</u>
		<u>\$ 295</u>	<u>\$ 1,011</u>
(V)	Employee benefits expenses		
		2021	2020
	Short-term employee benefits	\$ 518,921	\$ 505,906
	Post-employment benefits		
	Defined Contribution Plan	18,631	18,456
	Defined Benefit Plans	311	347
	Termination benefits	2,008	23,909
		\$ 539,871	<u>\$ 548,618</u>
	By function		
	Operating costs	\$ 285,602	\$ 271,425
	Operating expenses	254,269	221,040
	Operating expenses Discontinued operations	254,269 	221,040 <u>56,153</u>

(VI) Remuneration for employees and directors

According to the Articles of Incorporation, the Company appropriates 0.1% to 3% of its income before tax, remuneration for employees and directors as employee remuneration, and no more than 3% of such income as directors' remuneration. Remuneration to employees and remuneration to directors for 2021 and 2020 were resolved by the Board of Directors on March 24, 2022 and March 25, 2021 respectively as follows:

	2021		2020			
		Cash	Percentage (%)		Cash	Percentage (%)
Employee remuneration	\$	15,563	3%	\$	13,686	3%
Director remuneration	_	15,563	3%	_	13,686	3%
	\$	31,126		\$	27,372	

If there is a change in the amounts after the annual consolidated financial statements are approved for issue, the differences shall be treated as a change in the accounting estimate in the following year.

Information about remuneration to employees and remuneration to directors approved by the Board of Directors is available at the Market Observation Post System website of Taiwan Stock Exchange.

XXIV. Income Tax

(I) Income tax recognized in profit or loss

Major components of income tax expenses are as follows:

	2021	2020
Current-period income tax		
Income tax expenses recognized in the current period	\$111,009	\$ 68,721
Additional tax on unappropriated earnings	4,323	2,728
Adjustments for previous years	(3,197)	(89)
Tax levied separately by the Repatriated Offshore Funds Act		<u>77,550</u> 148,910
Deferred income tax		
Income tax expenses recognized in the current period	28,421	(64,553)
Less: Income tax from discontinued operations	-	(2,520)
Income tax expenses recognized in profit or loss	<u>\$140,556</u>	<u>\$ 81,837</u>

Reconciliation for accounting income and income tax expenses is as follows:

	2021	2020
Income before income tax from continuing operations	\$ 545,706	\$ 383,812
Income before income tax from discontinued operations	_	75,289
Net income before tax	<u>\$ 545,706</u>	<u>\$ 459,101</u>
Income tax expenses calculated based on income before income tax and the statutory tax rate	\$ 112,028	\$ 111,695
Effects on the deferred income tax of subsidiaries' earnings	-	(93,618)
Permanent difference	80	221
Exemptions	(18,256)	(12,631)
Unrecognized loss carryforwards	-	(13,456)
Adjustments on income tax expenses of prior years	(3,197)	(89)
Additional tax on unappropriated earnings	4,323	2,728
Tax levied separately by the Repatriated Offshore Funds Act	-	77,550
Tax on capital gain from disposal of subsidiaries	40,614	13,665
Realized loss from domestic investment using equity method	-	(3,913)
Others	4,964	2,205
Less: Income tax from discontinued operations	-	(2,520)
Income tax expenses recognized in profit or loss	<u>\$ 140,556</u>	<u>\$ 81,837</u>

(II) Income tax recognized in other comprehensive income

	2021	2020
Deferred income tax		
Arise from current period		
Exchange differences on translation of financial statements of foreign operations	(\$ 5,479)	\$ 10,465
Remeasurement of defined benefit plans	(463)	187_
Income tax recognized in other comprehensive income	(\$ 5,942)	<u>\$ 10,652</u>

(III) Deferred Income Tax Assets and Liabilities

Changes in deferred income tax assets and liabilities are as follows: $\underline{2021}$

	Balance - beginning of year	Recognized in profit and loss	Recognized in other comprehensiv e income	Balance - end of year
Deferred tax assets				
Warranty Cost	\$ 5,567	\$ 1,202	\$ -	\$ 6,769
Construction proceeds temporarily estimated	18,464	(2,978)	-	15,486
Unrealized construction loss	3,541	(977)	-	2,564
Impairment loss	896	(896)	-	-
Others	2,497	(1,301)	(463)	<u>733</u>
	<u>\$ 30,965</u>	(<u>\$ 4,950</u>)	(<u>\$ 463</u>)	<u>\$ 25,552</u>
Deferred tax liabilities Gains or losses from				
investment accounted for using equity method	\$ 440,239	\$ 23,471	\$ -	\$ 463,710
Accumulated conversion adjustment	5,362	-	5,479	10,841
Reserve for land value increment tax	10,814	-	-	10,814
Others	915	_	-	915
	<u>\$ 457,330</u>	<u>\$ 23,471</u>	<u>\$ 5,479</u>	<u>\$ 486,280</u>

<u>2020</u>

	Balance - beginning of year	Recognized in profit and loss	Recognized in other comprehensiv e income	Balance - end of year
Deferred tax assets				
Warranty Cost	\$ 4,533	\$ 1,034	\$ -	\$ 5,567
Construction proceeds temporarily estimated	5,084	13,380	-	18,464
Unrealized construction loss	3,492	49	-	3,541
Impairment loss	2,679	(1,783)	-	896
Loss carryforwards	282	(282)	-	-
Others	951	1,359	<u> 187</u>	2,497
	<u>\$ 17,021</u>	<u>\$ 13,757</u>	<u>\$ 187</u>	\$ 30,965
Deferred tax liabilities				
Gains or losses from investment accounted for using equity method	\$ 491,035	(\$ 50,796)	\$ -	\$ 440,239
Exchange differences on translation of foreign operations	15,827	-	(10,465)	5,362
Reserve for land value increment tax	10,814	-	-	10,814
Others	915	_	-	915
	<u>\$ 518,591</u>	(<u>\$ 50,796</u>)	(<u>\$ 10,465</u>)	<u>\$ 457,330</u>

(IV) Income tax approval status

The tax authorities have approved the profit-seeking enterprise income tax returns of the Company and domestic subsidiaries as follows:

Company name	Year Approved
The Company	2019
Chien Kuo Building Co., Ltd.	2019
Shun Long International Electrical Engineering Co., Ltd.	2019
Golden Canyon Venture Capital Investment Co., Ltd.	Not yet approved

XXV. <u>Earnings Per Share</u>

	2021	Unit: NT\$ 2020	
Basic earnings per share		2020	
From continuing operations	\$ 1.57	\$ 1.16	
From discontinued operations	-	0.27	
Total basic earnings per share	\$ 1.57	\$ 1.43	
Diluted earnings per share			
From continuing operations	\$ 1.57	\$ 1.15	
From discontinued operations	-	0.28	
Total basic earnings per share	<u>\$ 1.57</u>	<u>\$ 1.43</u>	
Net income and the weighted average number of earnings per share are as follows:	er of shares of common s	tocks used for calculation	
Net income			
	2021	2020	
Net income attributable to owners of the Company	\$405,150	\$373,905	
Less: Net income from discontinued operations used for calculation of basic earnings per share of discontinued operations	<u>-</u> _	(<u>72,769</u>)	
Net income from continuing operations used for calculation of basic/diluted earnings per share of continuing operations	<u>\$405,150</u>	<u>\$301,136</u>	
<u>Shares</u>			
		Unit: In thousand shares	
	2021	2020	
Weighted average number of shares of common stock used for the calculation of basic earnings per			
share	257,440	260,603	
Effect of potentially dilutive shares of common stocks:			
Employee remuneration	1,321	1,296	
Weighted average number of shares of common stock used for the calculation of diluted earnings per			
share	258,761	261,899	

If the Group may choose between stocks or cash for distribution for employee remuneration, it assumes stocks would be distributed in the calculation of diluted EPS. The potential shares of common stock with dilutive effect shall be incorporated in the weighted average number of shares outstanding when calculating the diluted EPS. Such dilutive effect of potential shares of common stock is still included in the calculation of diluted earnings per share before the shareholders' meeting in the following year resolves the number of shares to be distributed to employees.

XXVI. <u>Disposal of Subsidiaries</u>

The Group completed the disposal of all equity interests in Wuxi Chien Bang and Suzhou Chien Hua on February 5, 2021 and February 11, 2020, respectively. The disposal proceeds of Wuxi Chien Bang and Suzhou Chien Hua were NT\$539,613 thousand (RMB 126,000 thousand) and NT\$250,662 thousand (RMB 60,620 thousand), respectively.

(I) Analysis on assets and liabilities over which control was lost

	Wuxi Chien Bang	Suzhou Chien Hua	
Current assets			
Cash and cash equivalents	\$ 11,091	\$ 13,569	
Notes and accounts receivables	235,499	135,065	
Other receivables	10,846	58,648	
Inventories	7,637	11,376	
Prepayments	892	2,160	
Other current assets	387	-	
Non-current assets			
Property, Plant, and Equipment	76,628	51,306	
Right-of-use assets	4,311	4,358	
Current liabilities			
Notes payable	\$ -	(\$ 10,865)	
Accounts payable	(9,510)	-	
Other payables	(10,004)	(140,941)	
Contract liability	(9,162)	-	
Other current liabilities	(1,027)	_	
Net assets disposed of	<u>\$ 317,588</u>	<u>\$ 124,676</u>	

(II) Gains (losses) on disposal of subsidiaries

	Wuxi Chien Bang	Suzhou Chien Hua
Consideration received	\$ 539,613	\$ 250,662
Net assets disposed of	(317,588)	(124,676)
Accumulated exchange difference on net assets of a subsidiary reclassified from equity to profit or loss as a result of losing control over the subsidiary	(76,038)	(26,680)
Profit on disposal	<u>\$ 145,987</u>	<u>\$ 99,306</u>

(III) Net cash inflow on disposal of subsidiaries

	Wuxi Chien Bang	Suzhou Chien Hua
Consideration received in the form of cash and cash equivalents	\$ 539,613	\$ 250,662
Less: Advance receipts - beginning of year	(531,083)	(126,383)
Less: Balance of cash and cash equivalents disposed	(11,091)	(13,569)
Foreign exchange adjustments	<u>15,065</u>	<u>-</u>
	<u>\$ 12,504</u>	<u>\$ 110,710</u>

XXVII. Equity Transactions with Non-controlling Interests

On March 12, 2020, the Group acquired 13.39% of Shun Long's equity from the Company's employees and chairman. The shareholding ratio thus increased from 86.61% to 100%.

As the above-mentioned transactions did not change the Group's control over such subsidiary, the Group treated the transactions as equity transactions.

	Shun Long
Cash consideration paid	\$ 6,858
Carrying amount of the subsidiary's net assets that should be transferred out of non-controlling interest with calculations based on changes in equity	(7,851)
Difference in equity transactions	$(\underline{\$} \underline{993})$
Adjustment account for difference in equity transactions	
Additional paid-in capital - difference between the share price and carrying amount of the acquired shares of the subsidiary	<u>\$ 993</u>

The aforementioned cash consideration of NT\$6,858 thousand was paid in full on April 6, 2020.

XXVIII. Information on Cash Flows of Investment Activities of Non-cash Transactions

On December 31, 2021, financial assets measured at fair value through profit and loss that the Group purchased and disposed of for NT\$78,551 thousand and NT\$22,478 thousand, respectively, from January 1 to December 31, 2021, are recognized as other payables and other receivables, respectively, due to settlement-date lag.

On December 31, 2020, financial assets measured at fair value through profit and loss that the Group purchased and disposed of for NT\$7,884 thousand and NT\$141,759 thousand, respectively, from January 1 to December 31, 2020, are recognized as other payables and other receivables, respectively, due to settlement-date lag.

XXIX. Capital Risk Management

The objective of the Group's capital management is to ensure that the Group can continue as a going concern, that an optimal capital structure is maintained to lower the cost of capital, and that returns are provided to shareholders. To maintain or adjust the capital structure, the Group may adjust dividends paid to shareholders, refund capital to shareholders or issue new shares to lower its debts.

XXX. Financial Instruments

(I) Fair value of financial instruments that are not measured at fair value

Please refer to the information stated in the consolidated balance sheets. The management of the Group believes that the carrying amounts of financial assets and financial liabilities not measured at fair value approximate their fair values, such that their carrying amounts recognized in the consolidated balance sheets are used as a reasonable basis for estimating their fair values.

(II) Fair value of financial instruments measured at fair value on a recurring basis

1. Fair value level

December 31, 2021

	Level 1	Level 2	Level 3	Total
Financial assets measured at fair value through profit or loss				
Structured notes	\$ -	\$ 391,013	\$ -	\$ 391,013
Domestic listed stocks	305,807	-	-	305,807
Domestic unlisted stocks	-	-	10,000	10,000
Foreign listed stocks	119,415	-	-	119,415
Fund beneficiary certificates	892,343	-	-	892,343
Private equity funds	-	-	78,042	78,042
Structured deposits	-	103,710	-	103,710
Bank debentures	17,756			17,756
Total	<u>\$1,335,321</u>	<u>\$ 494,723</u>	<u>\$ 88,042</u>	<u>\$1,918,086</u>
Financial assets measured at fair value through other comprehensive income				
Domestic listed stocks	<u>\$ 548,679</u>	<u>\$</u>	<u>\$</u>	<u>\$ 548,679</u>

December 31, 2020

	Level 1	Level 2	Level 3	Total
Financial assets measured at fair value through profit or loss				
Structured notes	\$	\$ 399,851	\$ -	\$ 399,851
Domestic listed stocks	75,770	-	-	75,770
Fund beneficiary certificates	803,707	-	-	803,707
Private equity funds	-	-	67,355	67,355
Structured deposits		465,688		465,688
Total	<u>\$ 879,477</u>	<u>\$ 865,539</u>	<u>\$ 67,355</u>	\$1,812,371
Financial assets measured at fair value through other comprehensive income				
Domestic listed stocks	\$ 422,572	<u>\$ -</u>	\$ -	\$ 422,572

There was no transfer between Level 1 and Level 2 fair value measurement for 2021 and 2020.

2. Valuation techniques and inputs applied to Level 2 fair value measurement

Type of Financial Instruments	Valuation Techniques and Inputs
Structured notes	Measured by option valuation model.
Structured deposits	The fair values of structured deposits are measured by the yield rate derived from the principal amount of the deposits and the operation of the main investment areas.

3. Valuation techniques and inputs applied to Level 3 fair value measurement

The fair value of private equity funds is estimated based on the valuation report provided by the fund company.

The fair value of unlisted stocks without active market is estimated with reference to recent financing activities.

The unobservable inputs applied by the Group were a 10% discount for lack of liquidity and a 10% discount for minority interest on December 31, 2021 and December 31, 2020. When other inputs are held constant, a 1% discount would decrease the fair value by NT\$3,747 thousand and NT\$1,639 thousand, respectively.

(III) Types of financial instruments

	December 31, 2021	December 31, 2020
Financial assets		
Measured at fair value through profit or loss		
Mandatorily measured at fair value through profit or loss	\$ 1,918,086	\$ 1,812,371
Financial assets measured at amortized cost(Note 1)	3,330,910	3,734,212
Financial assets measured at fair value through other comprehensive income		
Investment in equity instruments	548,679	422,572
Financial liabilities		
Measured at amortized cost(Note 2)	2,668,988	3,027,190

- Note 1. The balance includes financial assets measured at amortized cost, which comprise cash and cash equivalents, restricted bank deposits, time deposit and repurchase notes, note receivables, accounts receivable, other receivables. and pledged certificate of deposit.
- Note 2. The balance includes financial liabilities at amortized cost, which comprise notes payable, accounts payable, other payables, and short-term and long-term loans.

(IV) Financial risk management objectives and policies

The daily operations of the Group are subject to a number of financial risks, including market risk (including foreign exchange rate risk, interest rate risk and other price risks), credit risk and liquidity risk. The overall financial risk management policy of the Group focuses on the uncertainties in the financial market to reduce the potentially adverse effects on the financial position and performance of the Group.

Financial risk management of the Group is carried out by its finance department based on the policies approved by the Board of Directors. Through cooperation with the Group's operating units, the finance department is responsible for identifying, evaluating and hedging financial risks. The Board of Directors has established written principles with respect to the overall risk management, and there are policies in writing for specified scope and matters, such as foreign exchange rate risk, interest rate risk, other price risks, credit risk, utilization of derivatives and non-derivatives and investment of remaining liquidity.

1. Market risk

(1) Foreign exchange rate risk

The Company has repatriated its offshore funds with the applicable Repatriated Offshore Funds Act; therefore, the Company is exposed to the risk of fluctuation in the exchange rate.

Please see Note XXXV for details on carrying amounts of significant monetary assets denominated in foreign currencies on the balance sheet dates.

Sensitivity analysis

The Group is mainly exposed to USD and RMB fluctuations.

The following table details the Group's sensitivity to a 1% change in New Taiwan Dollars against the relevant foreign currencies. The rate of 1% is the sensitivity rate used when reporting foreign currency risk internally to the key management, and represents the management's assessment of the reasonably possible range of changes in foreign exchange rates. The sensitivity analysis includes only outstanding monetary items denominated in foreign currencies and is used to adjust the translation at the end of the period to a 1% change in the exchange rate. The positive figures in the table below show the increase in income before tax when the currency appreciates by 1% against the combined entity's functional currency.

	Effect on Profit or Loss	
	2021	2020
RMB	\$ 9,123	\$ 3,986
USD	216	2,004

Hedge Accounting

In order to reduce the cash flow risk exposure to proceeds derived from disposal of subsidiaries, the Group entered into forward exchange contracts to hedge against the exchange rate risk of the foreign currency firm commitment. The Group assesses the hedge effectiveness by comparing the fair value changes of the forward exchange contracts and the changes in virtual derivatives.

The hedge ineffectiveness of the hedging relationship is mainly from the impact of the credit risk of the Group and the counter-party on the fair value of the forward exchange contracts. Such credit risk does not affect the fair value change of the hedged item caused by exchange rate changes, nor does it affect the timing of occurrence of the anticipated transactions being hedged. There are no other sources of hedge ineffectiveness during the hedging period.

For the above forward exchange contract designated as hedging instrument for cash flow hedge, a hedging profit of NT\$1,042 thousand was recognized in other comprehensive income in 2020.

(2) Interest rate risk

The interest rate risk of the Group is mainly from cash and cash equivalents. Cash and cash equivalents held at floating interest rates expose the Group to the cash flow interest rate risk, and part of such risk is offset by loans made at floating rates. Cash and cash equivalents held and loans made at fixed interest rates expose the Group to the fair value interest rate risk. The policy of the Group is to dynamically adjust the proportion of instruments of fixed interest rates and those of floating interest rates based on the overall trend of interest rates.

The carrying amounts of financial assets and financial liabilities of the Group with exposure to interest rate on the balance sheet dates are as follows:

	December 31, 2021	December 31, 2020
With fair value interest rate risk		
- Financial assets	\$ 1,871,198	\$ 1,684,108
- Financial liabilities	223,662	489,655
With cash flow interest rate risk		
- Financial assets	1,153,352	1,218,692
- Financial liabilities	499,862	499,850

Sensitivity analysis

The sensitivity analysis below is prepared based on the risk exposure of derivative and non-derivative instruments to the interest rates at the balance sheet date. For liabilities at floating interest rates, the analysis assumes they are outstanding throughout the reporting period if they are outstanding at the balance sheet date. A 100 basis point increase or decrease is used when reporting the interest rate risk internally to the key management, and represents the management's assessment of the reasonably possible range of changes in interest rates.

If interest rate increases/decreases by 100 basis points, holding other variables constant, the Group's income before tax will increase/decrease by NT\$6,535 thousand and NT\$7,188 thousand in 2021 and 2020, respectively.

(3) Other price risks

The Group is exposed to price risk as a result of investing in financial assets such as beneficiary certificates and domestic and foreign listed stocks. The Group diversifies its investment portfolio to manage the price risk of investments in financial instruments.

Sensitivity analysis

The sensitivity analysis below is based on the exposure to price risk at the balance sheet date.

If the price increased/decreased by 10%, income before tax in 2021 and 2020 would have increased/decreased by NT\$191,809 thousand and NT\$181,237 thousand due to a change in the fair value of financial assets at fair value through profit or loss.

If the price increased/decreased by 10%, other comprehensive income/loss before tax in 2021 and 2020 would have increased/decreased by NT\$54,868 thousand or NT\$42,257 thousand, respectively, due to a change in the fair value of financial assets at fair value through other comprehensive income.

2. Credit risk

Credit risk refers to the risk of financial loss of the Group arising from default by clients or counterparties of financial instruments on the contractual obligations. The policy of the Group in response to credit risk is as follows:

Customers

The Group's established internal credit policy requires that all entities within the Group manage and conduct credit analysis on every new client before stipulating the terms and conditions of payment and delivery. The internal risk control assesses clients' credit quality by taking into account their financial position, past experience, and other factors. Individual risk limits are set by the management based on internal or external ratings. The utilization of credit limits is regularly monitored.

As the group of clients of the Group is vast and they are unrelated, the concentration of credit risk is low.

3. Liquidity risk

- (1) The cash flow forecast is performed by each operating entity of the Company and compiled by the Company's finance department. The finance department monitors the forecast of circulating capital needs of the Company to ensure that the Company's funds are adequate to finance its operations.
- (2) The following tables detail the Group's non-derivative financial liabilities grouped by the maturity date. Non-derivative financial liabilities are analyzed based on the remaining period from the balance sheet date to the contractual maturity date. The contractual cash flows disclosed below, including those of interest and principals, are undiscounted.

December 31, 2021

	Less than 1 Year	1~2 Year(s)	2~5 Years
Non-interest-bearing liabilities	\$ 1,904,050	\$ 38,818	\$ 26,258
Lease liabilities	14,433	9,104	489
Fixed-rate instruments	200,000	-	-
Floating interest rate instruments	499,862		
	<u>\$ 2,618,345</u>	<u>\$ 47,922</u>	<u>\$ 26,747</u>

December 31, 2020

	Less than 1 Year	$1\sim 2 \text{ Year}(s)$	2~5 Years
Non-interest-bearing liabilities	\$ 1,985,801	\$ 60,271	\$ 16,976
Lease liabilities	10,557	9,628	5,724
Fixed-rate instruments	464,292	-	-
Floating interest rate instruments		499,850	
	\$ 2,460,650	\$ 569,749	\$ 22,700

The amount of the above non-derivative financial asset and liability instruments with floating interest rates will change due to differences between the floating interest rates and the interest rates estimated as of the balance sheet date.

(3) Financing facilities

	December 31, 2021	December 31, 2020
Unsecured bank loan facilities		
- Amount used	\$ 350,000	\$ 615,000
- Amount unused	1,653,854	1,651,429
	<u>\$ 2,003,854</u>	<u>\$ 2,266,429</u>
Secured bank loan facilities		
- Amount used	\$ 350,000	\$ 350,000
- Amount unused	100,000	100,000
	<u>\$ 450,000</u>	<u>\$ 450,000</u>

(V) Transfer of financial assets

The Group has transferred with endorsement a part of its banker's accepted draft receivable in Mainland China to suppliers for the purpose of paying off its accounts payables. Since the risks and returns of such bank acceptance drafts have been substantially transferred, the Group has derecognized the banker's acceptance drafts receivable and the corresponding accounts payables. However, if such derecognized drafts fail to be accepted by banks when due, the suppliers are entitled to demand for a settlement to be made by the Group. Therefore, the Group still has continuing involvement in such drafts.

The maximum risk exposure of the Group's continuing involvement in the above-derecognized drafts is their face amount, which totaled NT\$62,291 thousand as of December 31, 2020, and will be due within 5 months and 9 months after the balance sheet date. Having considered the credit risks of such derecognized drafts, the Group determines that the fair value of its continuing involvement is immaterial.

In 2020, the Group did not recognize any gain or loss for its banker's acceptance drafts that were transferred with endorsement, nor for its continuing involvement in such drafts in the current period or cumulatively over the previous periods.

XXXI. Related Party Transactions

In preparing the consolidated financial statements, all transactions, account balances, income and expenses between the Company and its subsidiaries have been eliminated in full and are not disclosed in this note accordingly. In addition to those disclosed in other notes, material transactions between the Group and other related parties are as follows.

(I) Names and relationships of related parties

	Name of Related Party	Relationship with the Group	
	WeBIM Services Co., Ltd. (WeBIM Services)	Has been an affiliated company of the Company since January 22, 2019, and the remaining equity of the company has been disposed of on August 17, 2020	
	Chien Hwei Investment Co., Ltd.	The chairman of Chien Hwei Investment is the vice chairman of the Company.	
	Chien Kuo Foundation for Arts and Culture	The chairman of the foundation is the vice chairman of the Company.	
	Meng-chung LEE	Chairman of WeBIM Services	
	Tzu-chiang YANG	Director of the Company	
	Pang-yen YANG	Director of the Company	
(II)	Other related party transactions		
	1. Construction costs		
	Category of Related Parties	2021 2020	
	Associates	<u>\$ -</u> <u>\$ 1,124</u>	

It is the cost paid for entrusting associates to provide services such as architectural model drawing, and is handled in accordance with general terms and conditions.

2. Lease agreements

The Group rents the office from other related parties based on the local rental standards. The rent is paid on a monthly basis.

Category of Related			
Accounting subject	Parties	2021	2020
Acquisition of right-of-use			
assets	Other related parties	\$ 5,811	<u>\$ 12,532</u>

Accounting subject	Category of Related Parties	December 31, 2021	December 31, 2020
Lease liabilities	Other related parties	<u>\$ 11,033</u>	<u>\$ 10,088</u>
Accounting subject	Category of Related Parties	2021	2020
Interest expenses	Other related parties	<u>\$ 198</u>	<u>\$ 224</u>
Lease expenses	Other related parties	<u>\$ 132</u>	<u>\$ 100</u>

3. Lease agreements (operating lease)

The Group rents the office to other related parties based on the local rental standards, and a fixed lease payment is collected monthly according to the lease agreement.

	Category of Related		
Accounting subject	Parties	2021	2020
Rent income	Other related parties	\$ 1,143	\$ 1,143

4. Equity transaction

The Group sold 49% of the equity of WeBIM Services to the chairman of WeBIM Services on August 17, 2020, at a disposal price of NT\$12,250 thousand.

5. Donation

Category of Related Parties	2021	2020
Other related parties	\$ 1,800	\$ 1,800

The Group donated funds for broadcast production to related parties.

6. Acquisition of financial assets

The Group invested in CSVI VENTURES, L.P. with NT\$11,072 thousand (USD400 thousand) in March 2021. The key decision-maker of the fund is the Company's director.

(III) Remuneration to key management

	2021	2020
Short-term employee benefits	\$ 75,806	\$ 59,777
Post-employment benefits	1,882	1,237
	<u>\$ 77,688</u>	<u>\$ 61,014</u>

The remuneration to Directors and other key management is determined by the Remuneration Committee based on individual performance and market trends.

XXXII. Pledged Assets

The Group's assets listed below were provided as collateral against bank loans, collateral against litigations, and deposits for construction performance obligation:

	December 31, 2021	December 31, 2020
Inventories (for construction business)	\$ 463,577	\$ 463,577
Financial assets measured at FVTOCI - non-current	143,544	129,939
Pledged time deposit certificate (classified as financial assets at amortized - non-current)	-	5,696
Investment Property	30,401	30,974
Other restricted assets (classified as other non-current assets)	21,057 \$ 658,579	13,897 \$ 644,083

XXXIII. Significant Contingent Liabilities and Unrecognized Contract Commitments

Except for those disclosed in other notes, significant commitments and contingencies of the Group on the balance sheet date are as follows:

- The construction project of the National Kaohsiung Center for the Arts (Weiwuying) **(I)** (hereinafter referred to as "the Project") undertaken by the Company was completed on December 16, 2016, and the Ministry of Culture of the Republic of China (hereinafter referred to as "the Ministry") began the initial acceptance inspection on February 20, 2017. Per instructions of the Ministry during the acceptance inspection process, work completed in phases was delivered for use, while other interface projects were still undergoing construction within the same space. The Ministry even allowed public access to some facilities without turning on related equipment to maintain appropriate temperature and humidity, which resulted in unexpected damage and deficiencies to the Project. The Ministry required the Company to repair the damaged part, which caused the Project's failure to conform to the acceptance procedures within the time limit. As a result, the Ministry proposed to impose a default penalty on the Company for the delay. The Group deemed such application of law was wrong and in violation of the principles of fairness and reasonableness. Therefore, it filed a request for mediation to the Complaint Review Board for Government Procurement under the Public Construction Commission of the Executive Yuan (the "Commission") on October 9, 2018. Since no consensus was reached during the mediation of the Commission, the Group submitted a request for arbitration on August 6, 2020. According to the arbitration result on September 15, 2021, the remaining project payment and the refund of the paid default penalty due by the Ministry to the Group amounted to NT\$80,726 thousand, and the amount was booked by the Group.
- (II) Shing Tzung Development Co., Ltd (hereinafter referred to as "Shing Tzung") and its responsible person, Lu, Kuo-Feng, constructed a commercial-residential hybrid complex that has 5 floors below ground and 26 floors above ground at Land No. 537, Lingzhou Section, Kaohsiung City. Due to poor construction of diaphragm walls, buildings at Lane 187, Ziqiang 3rd Road suffered severe tilts, wall cracks and subsidence on July 20, 2014. Due to the Group's active participation in the repair work, a total of 25 house owners transferred a certain amount of their creditors' rights to the Group, by which the Group had petitioned the court for a provisional attachment against

Shing Tzung and its responsible person, and a claim of NT\$25 million plus the statutory delay interest accrued thereon from them. In 2018, the court held an initial judgment that Shing Tzung had also paid related expenses for such an incident and thus agreed to the contention of Shing Tzung that the expenses already paid by Shing Tzung should offset the credit rights to which the Group might be entitled. Therefore, the plaintiff's case was rejected. Based on the court judgment, the Group has recognized as a loss the total amount of NT\$25 million that was previously recognized as "payment on behalf of another party."

In addition, Shing Tzung claimed that it had suffered loss from the incident and should have demanded compensation from the subcontractor responsible for constructing the diaphragm wall. However, Shing Tzung turned to the Group for compensation for the incident because the subcontractor had insufficient capital. The Group also had suffered loss from the incident and, consequently, filed a claim against Shing Tzung for compensation (including expenses incurred by the Group's participation in the repair work) and demanded that Shing Tzung return the promissory notes of performance guarantee to the Group. Regarding the two lawsuits, the Kaohsiung Qiaotou District Court ruled that the Group shall pay Shing Tzung NT\$10,477 thousand plus interest calculated at 5% per annum from July 8, 2015 to the settlement date and that Shing Tzung shall pay the Group NT\$27,382 thousand plus interest calculated at 5% per annum from October 30, 2015 to the settlement date. The two parties appealed to the Kaohsiung Branch of the Taiwan High Court during the legal period, and the first court session was held on January 4, 2021. The lawyers of Shing Tzung stated that it would take a little more time to prepare the relevant documents because of the change of lawyers. Therefore, the court scheduled the second verbal debate for April 22, 2021. The judge instructed that the disputed items of Shing Tzung should be sent to supplementary appraisal. The appraisal unit held a preliminary appraisal meeting on initial inspection on September 1, 2021, and the appraisal report is currently pending so that the outcome of the judgment cannot be assessed.

- (III) On March 15, 2013, the Group and Kingland Property Corporation Ltd. (formerly known as DSG Technology Inc., hereinafter referred to as "Kingland") signed a construction contract, under which two parties covenanted to contract the Group for the construction project named "Fu-yi River Residential Construction Project" on Land No. 440, Zhuangjing Section, Xindian District, New Taipei City. The Group had completed the various stages of work as specified by the contract and, together with Kingland, completed the acceptance of the residential units and inspection of communal facilities. Due to a large portion of the residential units being unsold and thus the condominium management committee failed to be established, Kingland, by putting up various excuses, refused to make progress with any follow-up inspections or acceptance, and furthermore refused to make the remaining contract payments and additional payments due to the Group. The Group then submitted a request for arbitration on October 22, 2019, demanding Fuyi Company to pay the remaining balance and the amount for additional works by the Group NT\$57,370 thousand. The arbitration conference ended on March 5, 2021, and the arbitration judgment was received in early April, 2021. After the two parties settled based on the arbitration judgment, the Fuyi Company should pay the Group approximately NT\$45,000 thousand for the remaining balance of construction contracts, and the Group has booked the settlement according to the arbitration result.
- (IV) As of December 31, 2021, the performance guarantee letters issued by the bank for construction projects of the Group amounted to NT\$1,548,705 thousand.
- (V) As of December 31, 2021, the guaranteed bills issued by the Group for business needs amounted to NT\$155,851 thousand.

XXXIV.Other Matters

As of the date of approval and issue of the consolidated financial statements, the Group has concluded that the outbreak of COVID-19 has no material impact on its operational capability, fundraising, and impairment of assets. The Group will continue to monitor and evaluate future developments of the outbreak.

XXXV. Information on Foreign Currency Assets and Liabilities with Significant Influence

Information on financial assets and liabilities denominated in foreign currencies with significant influence is as follows:

Unit: Foreign currency/NT\$ thousands

December 31, 2021

	Foreign Currency	Exchange Rate	Carrying Amount
Financial assets			
Monetary items			
RMB	\$ 210,143	0.1568 (RMB:USD)	\$ 912,337
USD	779	27.68(USD:NTD)	21,553
			\$ 933,890
<u>December 31, 2020</u>	Foreign Currency	Exchange Rate	Carrying Amount
Financial assets			
Monetary items			
RMB	\$ 91,320	0.1533(RMB:USD)	\$ 398,594
USD	7,036	28.48(USD:NTD)	200,385
			<u>\$ 598,979</u>

The unrealized gain or loss on foreign currency exchange with significant influence is as follows:

	202	1	202	0
	Exchange Rate	Net Exchange Profit (Loss)	Exchange Rate	Net Exchange Loss
Financial assets				
RMB	0.1550	\$ 25,993	0.1449	\$ 10,372
	(RMB:USD)		(RMB:USD)	
USD	28.01	(587)	29.55	(7,130)
	(USD:NTD)		(USD:NTD)	
		<u>\$ 25,406</u>		<u>\$ 3,242</u>

XXXVI.Supplementary Disclosures

- (I) Information on significant transactions and (II) invested companies is as follows:
 - 1. Loaning Provided to Others: (Appendix 1)
 - 2. Endorsements/Guarantees Provided for Others: (Appendix 2)
 - 3. Marketable Securities Held by the End of the Period (Excluding Investment in Subsidiaries, Associates and Joint Ventures): (Appendix 3)
 - 4. Marketable Securities Acquired and Disposed of Amounting to NT\$300 Million or 20% of the Paid-in Capital or More: None.
 - 5. Acquisition of Real Estate Amounting to NT\$300 Million or 20% of the Paid-in Capital or More: None.
 - 6. Disposal of Real Estate Amounting to NT\$300 Million or 20% of the Paid-in Capital or More: None.
 - 7. Purchases from or Sales to Related Parties Amounting to NT\$100 million or 20% of the Paid-in Capital or More. (Appendix 4)
 - 8. Receivables from Related Parties Amounting to NT\$100 Million or 20% of the Paid-in Capital or More. (Appendix 5)
 - 9. Engaging in Derivatives Trading: (Notes VII and XXX)
 - 10. Others: Inter-company Business Relationships and Significant Inter-company Transactions: (Appendix 6)
 - 11. Information on Invested Companies: (Appendix 7)
- (III) Information on investments in Mainland China:
 - 1. Information on invested companies in mainland China, including the name, principal business activities, paid-in capital, method of investment, inward and outward remittance of funds, shareholding ratio, gain or loss on investments, carrying amount of investment at the end of the period, gain or loss on repatriated investment and limits on investments in mainland China: (Appendix 8)
 - 2. Any of the following significant transactions with invested companies in mainland China, either directly or indirectly through a third party, and their prices, payment terms and unrealized gain or loss: (None)
 - (1) Purchase amount and percentage, and the ending balance and percentage of the related payables.
 - (2) Sales amount and percentage, and the ending balance and percentage of the related receivables.
 - (3) Property transaction amount and the resulting gain or loss.
 - (4) Ending balances and purposes of endorsements/guarantees or collateral provided.
 - (5) The maximum balance, ending balance, interest rate range and the total amount of current-period interest of financing facilities.
 - (6) Other transactions with significant impact on profit or loss or financial position for the period, such as provision or receipt of service.
- (IV) Information on major shareholders: names of shareholders with a holding ratio of 5% or more, the amount and proportion of shares held: (Appendix 9)

XXXVII.Segment Information

The information is provided to the main business decision-makers to allocate resources and to evaluate the performance of each department, focusing on the category of service delivered or provided. The Group mainly engages in design, supervision and undertaking of construction projects and trading of building materials. The consolidated statements of comprehensive income present the operating results regularly reviewed by the decision-maker. There is no other business unit of significance such that disclosing information on reportable segments in the financial statements is no longer required.

(I) Information on Major Customers:

Individual customers from whom at least 10% of net revenue of the Group is generated are as follows:

	<u>December 31, 2021</u>
10000001	\$ 725,916
10286230	987,901
10382454	684,094
10461612	<u>832,239</u>
	<u>\$ 3,230,150</u>
	<u>December 31, 2020</u>
10381719	\$ 1,300,628
10326634	1,117,447
10335434	862,406
10286230	900 970
	800,879
10461612	

Loans Provided to Others January 1 to December 31, 2021

Appendix 1 Unit: NT\$ Thousands

No. Financing Company Counterpart	Financial Statement Account	Whether a Related Party	Maximum Balance	Balance - end of year	Amount Actually Withdrawn	Interest Rate Range	Nature of Financing (Note 1)	Amount of Transaction	Reason for short-term Financing	Allowance for Doubtful Debts	Coll Name	ateral Value	Limit on Loans Granted to a Single Party	Total Loan Limit	Note
1 Chien Kuo Building Co., Ltd. Shun Long International Electrical Engineering Ltd.	Other receivables	Yes	\$ 20,000	\$ -	\$ -	1.45%	(1)	\$ -	Operating capital	\$ -	-	\$ -	20% of the company's net worth \$ 20,171	40% of the company's net worth \$ 40,342	

Note 1. The nature of financing is described as follows:

⁽¹⁾ For the purpose of short-term financing.

Chien Kuo Construction Co., Ltd. and Subsidiaries Endorsements/Guarantees Provided for Others January 1 to December 31, 2021

Appendix 2

Unit: NT\$ Thousands

No	o. En	dorsements/Guarantees- ovider Company Name	Company	U	Limit of Endorsements/ Guarantees for a Single Entity (Note 1)	Highest Balance as of the Current Month	Outstanding Endorsements/ Guarantees - Ending	Amount Actually Withdrawn	Endorsements/ Guarantees Secured with Collateral	Ratio of Cumulative Endorsements/Guarantees to the Net Equity Stated in the Latest Financial Statements	Limit of Endorsements/ Guarantees (Note 2)	Endorsements/ Guarantees Provided by Parent for Subsidiary	Endorsements/ Guarantees Provided by Subsidiary for Parent	Endorsements/Guarantees for Entities in China	Note
0		ien Kuo Construction Co., Ltd.	Shun Long International Electrical Engineering Co., Ltd.		\$ 2,341,787	\$ 100,000	\$ 100,000	\$ 9,730	\$ -	2.14%	\$ 4,683,574	Y	N		Financing endorsements/guarantees

- Note 1. The limit on endorsements/guarantees provided for each guaranteed party is calculated as follows:
 - 1. The limit on endorsements/guarantees made to companies in the same industry should be 200% of net worth of shareholders' equity.
 - 2. The limit on endorsements/guarantees made to other guaranteed parties should be 50% of net worth of shareholders' equity.
- Note 2. The maximum endorsements/guarantees amount allowable is calculated as follows:
 - 1. The maximum endorsements/guarantees amount allowable to companies in the same industry should be 400% of net worth of shareholders' equity.
 - 2. The maximum endorsements/guarantees amount allowable to other guaranteed parties should be 100% of net worth of shareholders' equity.

Chien Kuo Construction Co., Ltd. and Subsidiaries Marketable Securities Held at the End of the Period December 31, 2021

Unit: NT\$ Thousands

Appendix 3

	T. 1N. CM 1 411	Relationship with the			End of p	period		Note
Holding Company	Type and Name of Marketable Securities	Marketable Security Issuer	Financial Statement Account	Number of Shares (in Thousands)	Carrying Amount	Shareholding Percentage (%)	Fair Value	
Chien Kuo Construction Co., Ltd.	Fund			,		8 ()		
23, 23	Allianz Global Investors Taiwan Technology Fund	_	Financial assets at FVTPL - current	202	\$ 29,880	-	\$ 29,880	_
	CTBC Leading Semiconductor ETF	_	//	933	16,514	-	16,514	
	Wanchang Venture Capital Private Equity Funds Stock	_	Financial assets at FVTPL - non- current	2,700	26,100	-	26,100	
	China Steel Corporation	_	Financial assets at FVTPL - current	308	10,888	-	10,888	
	Hon Hai Precision Ind. Co., Ltd.	_	"	23	2,392	-	2,392	
	Taiwan Semiconductor Manufacturing Co., Ltd.	_	"	124	76,260	-	76,260	_
	Realtek Semiconductor Corp.	_	"	14	8,120	-	8,120	
	Evergreen Marine Corporation	_	"	27	3,848	-	3,848	
	Fubon Financial Holding Co., Ltd.	_	"	84	6,409	-	6,409	
	Forcecon Tech Co., Ltd.	_	"	55	4,999	0.08%	4,999	
	Advanced Semiconductor Engineering, Inc.	_	"	51	5,431	-	5,431	
	Coremax Corporation	_	"	12	1,776	0.01%	1,776	
	Richwave Technology Corp.	_	//	29	7,830	0.05%	7,830	
	GlobalWafers Co., Ltd	_	"	48	42,624	0.01%	42,624	
	United Microelectronics Corp.	_	"	154	10,010	-	10,010	
	Taiwan Mask Corporation	_	//	30	3,240	0.01%	3,240	
	MediaTek Inc.	_	//	5	5,950	-	5,950	
	Faraday Technology Corporation	_	//	14	3,346	0.01%	3,346	
	Unimicron Technology Corporation	_	//	26	6,006	-	6,006	
	Ultra Chip, Inc.	_	//	8	2,040	0.01%	2,040	
	Kinsus Interconnect Technology Corp.	_	"	12	2,796	-	2,796	
	Global Unichip Corp.	_	"	2	1,172	-	1,172	
	Lotes Co., Ltd.	_	"	2	1,595	-	1,595	_
	Alchip Technologies, Limited.	_	"	3	3,060	-	3,060	
	Parade Technologies, Ltd.	_	//	1	2,115	-	2,115	
	ASMedia Technology Inc.	_	"	2	3,640	-	3,640	
	NETRONIX Technology Co., Ltd.	_	//	20	1,138	0.02%	1,138	

	True and Name of Modratable	Relationship with the			End of p	period		Note
Holding Company	Type and Name of Marketable Securities	Marketable Security Issuer	Financial Statement Account	Number of Shares (in Thousands)	Carrying Amount	Shareholding Percentage (%)	Fair Value	
	ITEQ Corporation	_	Financial assets at FVTPL - current	10	\$ 1,420	-	\$ 1,420	
	Taiwan Union Technology Corporation	_	"	13	1,326	-	1,326	
	Wiwynn Corporation		"	1	1,115	-	1,115	
	Nan Ya PCB Co., Ltd.		"	18	10,296	-	10,296	
	E Ink Holdings Inc.		"	50	7,550	-	7,550	
	Merida Industry Co., Ltd.	_	"	5	1,638	-	1,638	_
	Formosa Plastics Corp.	_	"	28	2,912	-	2,912	
	Makalot Industrial Co., Ltd.	—	"	10	2,470	-	2,470	
	GIGABYTE Technology Co., Ltd.		"	11	1,711	-	1,711	
	PANJIT International Inc.		"	10	1,070	-	1,070	
	Fitipower Integrated Technology Inc.		"	4	1,128	-	1,128	
	Sino-American Silicon Products Inc.	_	<i>"</i>	12	2,832	-	2,832	_
	TONG HSING ELECTRONIC INDUSTRIES, LTD.	_	"	8	2,380	-	2,380	_
	Co-Tech Development Corp.		"	14	1,079	0.01%	1,079	
	Century Iron & Steel Industrial Co. Ltd.	_	"	10	1,105	-	1,105	_
	Chia Hsin Cement Corporation	_	Financial assets measured at FVTOCI - current	1,114	23,126	0.14%	23,126	
	Taiwan Cement Corporation	_	Financial assets measured at FVTOCI - non-current	6,191	297,170	0.10%	297,170	(Note 2)
	Chia Hsin Cement Corporation	_	"	6,853	142,200	0.88%	142,200	(Note 3)
	Chunghwa Telecom Co., Ltd.	_	"	189	22,018	-	22,018	
	Mega Financial Holding Company Ltd.	_	"	860	30,573	0.01%	30,573	_
	SinoPac Financial Holdings Company Ltd.	_	"	2,080	33,592	0.02%	33,592	_
Chien Kuo Building Co., Ltd.	Stock							
	G-Tech Optoelectronics Corp.	_	Financial assets at FVTPL - current	130	4,043	0.06%	4,043	
	RDC Semiconductor Co., LTD	_	"	36	17,064	0.05%	17,064	_
	Genius Electronic Optical Co., Ltd	_	"	11	5,819	0.01%	5,819	_
	M31 Technology Corp.		"	20	7,950	0.06%	7,950	
	UPI Semiconductor Corp.	_	"	10	9,230	0.01%	9,230	
	Powerchip Semiconductor Manufacturing Corp.	_	"	70	4,984	-	4,984	_
Golden Canyon Venture Capital Investment Co., Ltd.	<u>Stock</u>							
Co., Ltd.	Locus Cell Co., Ltd.	_	Financial assets at FVTPL - non- current	1,000	10,000	-	10,000	_

	Type and Name of Marketable	Relationship with the			End of 1	period		Note
Holding Company	Securities	Marketable Security Issuer	Financial Statement Account	Number of Shares (in Thousands)	Carrying Amount	Shareholding Percentage (%)	Fair Value	
Golden Canyon Limited Company	Fund CSOP S&P New China Sectors HKD Inc ETF	_	Financial assets at fair value through profit or loss - current	204	\$ 56,222	-	\$ 56,222	_
	iShares FTSE China A50 ETF	_	<i>"</i>	323	21,020	-	21,020	_
	Citi Taiwan-92A4USD Liquidity Fund	_	"	71	207,812	-	207,812	_
	Citi Taiwan-92A3USD Liquidity Fund	_	"	29	83,047	-	83,047	_
	PVG GCN VENTURES, L.P.	_	Financial assets at FVTPL - non- current	-	13,523	5.00%	13,523	_
	CSVI VENTURES,L.P.	(Note 1)	"	-	38,419	6.45%	38,419	_
	Stock Alibaba (9988)	_	Financial assets at FVTPL - current	31	12,695	-	13,275	_
	Bonds Cash Plus Bonds	_	Financial assets at FVTPL - current	300	8,323	-	8,323	_
Silver Shadow Holding Limited	Fund SinoPac Securities - Capital Chinese Golden Age Equity Fund (RMB)	_	Financial assets at FVTPL - current	314	23,318	-	23,318	_
	SinoPac Securities - Fuh Hwa China New Economy A Shares Equity	_	"	367	22,326	-	22,326	_
	Fund (RMB) Citi Taiwan-92A4USD Liquidity Fund	_	"	85	249,408	-	249,408	_
	Citi Taiwan-92A3USD Liquidity Fund	_	"	29	83,047	-	83,047	_
	iShares MSCI Brazil ETF (EWZ)		//	36	27,971	-	27,971	
	iShares MSCI India ETF (INDA)	_	//	7	8,882	-	8,882	
	iShares Global Clean Energy ETF (ICLN)	_	"	63	36,917	-	36,917	_
	Vanguard Value ETF Bonds	_	"	6	25,979	-	25,979	
	Cash Plus Bonds	_	Financial assets at FVTPL - current	340	9,433	-	9,433	_
	Stock Abbott Laboratories	_	Financial assets at FVTPL - current	-	1,387	-	1,387	_
	AECOM		"	1	1,165	-	1,165	
	AeroVironment, Inc.	_	//	-	683	-	683	_
	AIA Group Limited	<u>—</u>	//	1	327	-	327	<u> </u>

	Type and Name of Marketable	Relationship with the			End of	period		Note
Holding Company	Securities	Marketable Security Issuer	Financial Statement Account	Number of Shares (in Thousands)	Carrying Amount	Shareholding Percentage (%)	Fair Value	
	Alibaba Group Holding Limited		Financial assets at FVTPL -	4	\$ 1,608	-	\$ 1,608	
			current					
	Alphabet Inc.	_	"	-	3,284	-	3,284	
	Aluminum Corp of China Limited		"	24	366	-	366	
	Amazon.com, Inc.	_	//	-	3,138	-	3,138	
	American Tower Corporation (REIT)	_	"	-	1,020	-	1,020	
	Apple Inc.		"	1	3,745	-	3,745	
	Aptiv PLC		"	-	968	-	968	
	AstraZeneca PLC	_	"	-	1,402	-	1,402	
	Baidu, Inc.		<i>"</i>	1	565	-	565	
	Baker Hughes Company		//	2	1,215	-	1,215	
	BlackRock, Inc.		//	_	1,090	-	1,090	
	BNY Mellon Strategic Municipal	<u>—</u>	"	_	682	_	682	
	Bond Fund, Inc.							
	Brookfield Asset Management Inc.		"	1	1,013	-	1,013	
	BYD Company Limited	_	"	1	832	-	832	
	CanSino Biologics Inc.		<i>"</i>	1	341	-	341	
	China Merchants Bank Co., Ltd.		<i>"</i>	3	594	-	594	
	China Merchants Energy Shipping		//	9	156	-	156	
	Co., Ltd.							
	China Tourism Group Duty Free	_	"	-	286	-	286	
	Corporation Limited							
	China Yangtze Power Co., Ltd.		"	5	444	-	444	
	CITIC Securities Company Limited		//	6	723	-	723	
	Clean Harbors, Inc.	_	//	-	936	-	936	
	Compagnie de Saint-Gobain S.A.		//	3	998	-	998	
	Contemporary Amperex Technology		"	1	1,278	-	1,278	
	Co., Limited							
	Corteva, Inc. (CTVA)	_	//	1	1,166	-	1,166	
	Darling Ingredients Inc.	_	"	1	978	-	978	_
	DBS Group Holdings Ltd	_	//	2	1,117	-	1,117	_
	Deere & Company	—	"	-	959	-	959	
	DraftKings Inc.	_	"	1	665	-	665	

	Type and Name of Marketable	Relationship with the			End of p	period		Note
Holding Company	Securities	Marketable Security Issuer	Financial Statement Account	Number of Shares (in Thousands)	Carrying Amount	Shareholding Percentage (%)	Fair Value	
	Elanco Animal Health Incorporated	_	Financial assets at FVTPL -	1	\$ 1,084	-	\$ 1,084	
			current					
	ENN Energy Holdings Limited	_	"	-	108	-	108	
	Equinix, Inc. (REIT)		"	-	796	-	796	
	EssilorLuxottica Société anonyme	_	//	-	775	-	775	
	Fanue Corporation		//	-	873	-	873	
	Fidelity National Information Services, Inc.	_	"	-	1,100	-	1,100	
	Fuyao Glass Industry Group Co., Ltd.	_	"	1	143	-	143	
	Graphic Packaging Holding Company	_	"	2	1,129	-	1,129	—
	Hangzhou Oxygen Plant Group Co., Ltd.	_	"	2	248	-	248	
	Hannon Armstrong Sustainable Infrastructure Capital, Inc.	_	n'	-	718	-	718	
	Honeywell International Inc.	_	//	_	820	-	820	
	Hong Kong Exchanges and Clearing Limited	_	"	1	1,289	-	1,289	_
	Hubei Xingfa Chemicals Group Co., Ltd.	_	"	3	560	-	560	
	iFLYTEK CO., LTD		//	2	479	-	479	_
	Inner Mongolia Yili Industrial Group Co., Ltd.	_	"	4	721	-	721	
	Intuitive Surgical, Inc.	_	//	_	716	_	716	
	Keyence Corporation		"	_	1,164	_	1,164	
	KION GROUP AG		"	_	1,131	_	1,131	
	Linde plc		"	_	805	_	805	
	LONGi Green Energy Technology Co., Ltd.	_	"	1	465	-	465	
	LVMH Moët Hennessy - Louis Vuitton, Société Européenne	_	"	-	1,168	-	1,168	
	Maravai LifeSciences Holdings, Inc.	_	"	1	1,030	-	1,030	
	MercadoLibre, Inc.		"	-	858	-	858	
	MicroPort Scientific Corporation		"	2	167	-	167	

	Town and Name of Madagath	Relationship with the			End of period				
Holding Company	Type and Name of Marketable Securities	Marketable Security Issuer	Financial Statement Account	Number of Shares (in Thousands)	Carrying Amount	Shareholding Percentage (%)	Fair Value		
	Microsoft Corporation		Financial assets at FVTPL -	-	\$ 4,086	-	\$ 4,086		
			current						
	Mondelez International, Inc.		"	1	1,333	-	1,333		
	MP Materials Corp.		"	1	958	-	958		
	NARI Technology Co., Ltd.	_	"	3	539	-	539		
	Nestlé S.A.		"	-	1,494	-	1,494		
	NextEra Energy, Inc.		"	-	1,013	-	1,013		
	NIKE, Inc.		"	-	1,070	-	1,070		
	NVIDIA Corporation		"	-	1,563	-	1,563		
	NXP Semiconductors N.V.	<u>—</u>	"	-	990	-	990		
	Palo Alto Networks, Inc.	_	"	-	1,279	-	1,279	_	
	PayPal Holdings, Inc.		"	_	913	-	913		
	PetroChina Company Limited		"	57	701	-	701		
	Ping An Insurance (Group) Company of China, Ltd.	_	"	3	671	-	671	_	
	Power Construction Corporation of China, Ltd	_	"	12	418	-	418		
	Prosus N.V.		"	2	1,078	-	1,078		
	Roblox Corporation		"	_	642	-	642		
	Rogers Corporation		<i>"</i>	_	1,482	_	1,482	_	
	S&P Global Inc.		<i>"</i>	_	967	_	967	_	
	salesforce.com, inc.		<i>"</i>	_	1,252	-	1,252		
	Samsung SDI Co., Ltd.		<i>"</i>	_	1,068	_	1,068		
	Schneider Electric S.E.		<i>"</i>	1	1,142	-	1,142		
	Shenzhen Sunlord Electronics Co., Ltd.	_	"	2	398	-	398	_	
	Signet International Holdings, Inc.		"	1	529	_	529		
	Singapore Technologies Engineering Ltd	_	"	12	943	-	943	_	
	SolarEdge Technologies, Inc.		"	_	753	_	753		
	Sony Group Corporation	_	"	_	1,504	_	1,504		
	Taiwan Semiconductor		"	_	1,532	_	1,532		
	Manufacturing Company Limited								
	Take-Two Interactive Software, Inc.		<i>"</i>	-	1,313	-	1,313		

	Type and Name of Marketable	Relationship with the			End of p	period		Note
Holding Company	Securities	Marketable Security Issuer	Financial Statement Account	(in Thousands)		Shareholding Percentage (%)	Fair Value	
	Teledyne Technologies Incorporated	_	Financial assets at FVTPL -	-	\$ 847	-	\$ 847	
			current					
	Tencent Holdings Limited	_	"	1	2,230	-	2,230	
	The Charles Schwab Corporation		"	1	1,304	-	1,304	
	The Coca-Cola Company	_	"	1	1,165	-	1,165	
	The Estée Lauder Companies Inc.		"	-	902	-	902	
	The Middleby Corporation	_	"	-	1,247	-	1,247	
	The Walt Disney Company		"	-	1,162	-	1,162	
	Thermo Fisher Scientific Inc.		"	-	1,385	-	1,385	
	Trip.com Group Limited	_	"	1	776	-	776	_
	UnitedHealth Group Incorporated		<i>"</i>	-	1,821	-	1,821	
	Vertex Pharmaceuticals Incorporated		<i>"</i>	-	1,240	-	1,240	
	Visa Inc.		<i>"</i>	-	1,644	-	1,644	
	Volkswagen AG		<i>"</i>	-	1,091	-	1,091	
	Wanhua Chemical Group Co., Ltd.		<i>''</i>	-	176	-	176	
	Weichai Power Co., Ltd.		"	3	218	-	218	
	WuXi AppTec Co., Ltd.		"	1	258	-	258	
	WuXi Biologics (Cayman) Inc.		"	1	250	-	250	
	Zhuzhou CRRC Times Electric Co., Ltd.	_	n'	3	553	-	553	
	Haier Smart Home Co., Ltd.	_	<i>"</i>	1	156	-	156	
	JD.com, Inc.		"	-	473	-	473	
	Jiangsu Hengrui Medicine Co., Ltd.		"	1	154	-	154	
	Li Ning Company Limited		"	1	152	_	152	
	LianChuang Electronic Technology Co., Ltd	_	n'	2	158	-	158	
	Advantest Corporation		"	-	889	_	889	
	Nintendo Co., Ltd.		//	-	780	_	780	

Note 1. The chief decision-makers of the fund are the directors of the Group.

Note 2. Among them, 2,126 thousand shares are pledged to the Court as collateral against the litigation between the Group and Shing Tzung.

Note 3. Among them, 2,000 thousand shares are pledged to the bank as collateral for the performance of construction contracts.

Note 4. For information regarding investment of subsidiaries, please refer to Appendix 7 and Appendix 8.

Purchases from or Sales to Related Parties Amounting to NT\$100 million or 20% of the Paid-in Capital or More.

January 1 to December 31, 2021

Unit: NT\$ Thousands

			Transaction Situation			Terms Differer	sons of Transaction at from General Terms (Note 1)	Notes and Accounts Receivable (Payable)			
Purchaser/ Seller	Counter-party	Relationship	Purchases (Sales)	Amount	Ratio to Total Purchase (Sales)	Credit period	Unit Price	Credit period	Ending Balance	Ratio to Total Notes or Accounts Receivable (Payable)	Note (Note 2)
Chien Kuo	Shun Long	Subsidiary	Purchases	\$ 505,065	10.64%	Subject to the	-	-	(\$ 249,670)	(14.41%)	
Construction Co., Ltd.	International Electrical Engineering Co., Ltd.					agreement					
Shun Long International Electrical	Chien Kuo Construction Co., Ltd.	Parent company	Sales	(505,065)	(98.54%)	Subject to the agreement	-	-	249,670	100.00%	
Engineering Co., Ltd.											

- Note 1. If related party transaction terms are different from general transaction terms, situations and reasons for the differences should be specified in the unit price and the credit period columns.
- Note 2. In case of advance receipts (prepayments), reasons, the terms of the agreement, the amount and differences from the general transaction type shall be specified in the Note column.
- Note 3. Paid-in capital refers to the parent's paid-in capital. When the issuer's stock has no par value, or the par value is not NT\$10 per share, the maximum transaction amount related to 20% of the paid-in capital is calculated based on 10% of equity attributable to owners of the parent in the balance sheet.

Receivables from Related Parties Amounting to NT\$100 Million or 20% of the Paid in Capital or More

January 1 to December 31, 2021

Appendix 5

Unit: NT\$ Thousands, unless otherwise specified

				L L	Overdue Receivable	s from Related Party	Subsequently	
Company to Which the Accounts Receivable Is Due	Counter-party	Relationship	Balance Dues from Related Parties	Turnover Rate	Amount	Action Taken	Recovered Amount from Related Party (Note 1)	Loss Allowance Provided
Shun Long International Electrical Engineering Co., Ltd.	Chien Kuo Construction Co., Ltd.	Parent company	Accounts receivable \$ 249,670	1.62	\$ -	\$ -	\$ 249,670	\$ -

Note 1. Amount received as of March 24, 2022.

Inter-company Business Relationships and Significant Inter-company Transactions

January 1 to December 31, 2021

Appendix 6
Unit: NT\$ Thousands

				Transaction Details					
No.	Company Name	Counterparty	Nature of Relationship (Note 1)	Financial Statements Item	Amount	Transaction Terms	Ratio to total Revenue or Total		
			(Note 1)	Tillancial Statements Item	Amount	Transaction Terms	Assets		
0	Chien Kuo Construction Co., Ltd.	Shun Long International Electrical Engineering Co., Ltd.	(1)	Other prepayments	\$ 12,544	Note 2	0.15%		
			(1)	Construction costs	505,065	Note 2	9.48%		
			(1)	Contract assets - property construction	1,961,762	Note 2	23.51%		
			(1)	Accounts payable	249,670	Note 2	2.99%		
				Accounts payable - Provisional	9,164	Note 2	0.11%		
				Miscellaneous Income	16,874	Note 2	0.32%		

Note 1. The nature of relationship is divided into the following three categories:

- 1. Parent to subsidiary.
- 2. Subsidiary to parent.
- 3. Subsidiary to subsidiary.

Note 2. Conducted in line with ordinary terms.

Chien Kuo Construction Co., Ltd. and Subsidiaries Information on Invested Companies and Their Locations, etc. January 1 to December 31, 2021

Unit: NT\$ Thousands

Appendix 7

				Original Inves	tment Amount	Ending Balance			Profit or Loss of	Investment	
Name of Investor	Name of Investee	Location	Principal Business Activities	End of the Period	End of Last Year	Shares	Ratio (%)	Carrying Amount	Invested Company in the Current Period	Profit/Loss Recognized in the Current Period	Note
Chien Kuo Construction Co., Ltd.	Golden Canyon Limited	British Virgin Islands	Reinvestment	\$ 183,751	\$ 272,267	5,881	100.00%	\$ 1,447,816	\$ 66,895	\$ 66,895	Subsidiary
	Silver Shadow Holding Limited	British Virgin Islands	Reinvestment	704,069	815,907	21,606	100.00%	1,779,332	49,644	49,644	Subsidiary
	Chien Kuo Building Co., Ltd.	Taiwan	Building construction commission; public housing lease and sale	144,065	144,065	10,000	100.00%	110,094	9,758	9,758	Subsidiary
	Shun Long International Electrical Engineering Co., Ltd.	Taiwan	Undertaking mechanical, electrical and plumbing/refrigeration/air conditioning engineering; wholesale and retail of equipment	51,219	51,219	7,000	100.00%	82,823	27,685	27,685	Subsidiary
	Golden Canyon Venture Capital Investment Co., Ltd.	Taiwan	Venture capital business	401,000	401,000	40,100	100.00%	398,353	(1,978)	(1,978)	Subsidiary
	Golden Canyon II Venture Capital Investment Co., Ltd.	Taiwan	Venture capital business	200,000	-	20,000	100.00%	199,787	(213)	(213)	Subsidiary
Silver Shadow Holding Limited	CK Asia Co., Ltd.	British Virgin Islands	Reinvestment	118,002	878,510	226	54.78%	131,933	63,563	Note 3	Sub-subsidiary
Golden Canyon Limited	CK Asia Co., Ltd.	British Virgin Islands	Reinvestment	104,987	782,106	187	45.22%	108,918	63,563	Note 3	Sub-subsidiary

Note 1. Where there involves a foreign currency, it is translated into New Taiwan Dollars by using the exchange rate as of December 31, 2021 (US\$1=NT\$28.01), except for profit or loss items, which are translated into New Taiwan Dollars by using the average exchange rate over January 1 - December 31, 2021 (US\$1=NT\$27.68).

Note 2. Please refer to Appendix 8 for information on investments in Mainland China.

Note 3. The gains or losses of an invested company are incorporated into those of the investor. To avoid confusion, they are not separately presented here.

Appendix 8

Unit: NT\$ Thousands, unless otherwise specified

Investee in Mainland China	Principal Business Activities	Paid-in Capital	Manner of Investment	Cumulative Investment Amount Remitted from Taiwan - Beginning of the Period	Investment Amo Received for the Remitted	ount Remitted or e Current Period Received	Ending Balance of Accumulated Outflow of Investment from	Invested	Ownership (Direct or	Investment Gains (Losses) Recognized for the Current Period	Carrying Amount as of September 30, 2021	Investment Gains Repatriated by the End of the	Note
							Taiwan	Current i criou	Indirect)	(Note 1)	(Note 1)	Current Period	
Shanghai Chien Kuo Concrete Co., Ltd.	Production and sale of concrete and concrete products	\$ 138,732	Investment through a company founded in a third region	\$ 16,145	\$ -	\$ -	\$ 16,145	\$ -	-	\$ -	-	\$ 4,416	Note 4
CK Asia (Shanghai) Information Technology Co., Ltd.	Computer software technology development and consultation	119,421	Investment through a company founded in a third region	68,326	-	-	68,326	(52,847)	100%	(52,847)	122,331	41,113	
Suzhou Chien Hua Concrete Co., Ltd.	Production and sale of concrete and concrete products	110,720	Investment through a company founded in a third region	182,036	-	-	182,036	-	-	-	-	-	Note 4
Chien Ya (Suzhou) Information Technology Consultant Co., Ltd.	Computer software technology development and consultation	269,188	Investment through a company founded in a third region	-	-	-	-	32,697	-	32,697	-	-	Note 4
Wuxi Chien Bang Concrete Co., Ltd.	Production and sale of concrete and concrete products	138,400	Investment through a company founded in a third region	214,059	-	-	214,059	-	-	-	-	32,445	Note 4
Chien Ya (Wuxi) Information Technology Consultant Co., Ltd.	Computer software technology development and consultation	256,732	Investment through a company founded in a third region	-	-	-	-	1,310	-	1,310	-	-	Note 4
Chien Ya (Nantong) Information Technology Consultant Co., Ltd.	Computer software technology development and consultation	138,400	Investment through a company founded in a third region	161,500	-	-	161,500	-	-	-	-	4,405	Note 4
Yangzhou Chien Yung Concrete Co., Ltd.	Production and sale of concrete and concrete products	55,360	Investment through a company founded in a third region	197,041	-	-	197,041	(10,126)	100%	(10,126)	91,381	168,105	
Chien Ya (Yangzhou) Technology Consultant Co., Ltd.	Computer software technology development and consultation	224,208	Investment through a company founded in a third region	-	-	-	-	1,183	-	1,183	-	-	Note 4

Accumulated Investment Remitted from Taiwan to	Investment Amount Approved by the Investment Commission of	
Mainland China at the End of the Period	the Ministry of Economic Affairs (MOEAIC)	Upper Limit on Investment Authorized by MOEAIC
\$ 868,785 (Note 3)	\$ 940,123 (Note 2)	\$ 2,821,547

Note 1. The amount was recognized based on the audited financial statements.

Note 3. The amount remitted from Taiwan was NT\$868,785 thousand, including the following expenses:

(1) Loss on investment:

Investee in Mainland China	Original Investment Amount	Repatriated Investment Amount	Loss on Investment
Shanghai Chien Chung Concrete Co., Ltd.	\$ 33,553	\$ 14,058	\$ 19,495
Shanghai Ruihui Trading Co., Ltd.	9,210	916	8,294
Nanjing Jianxing Concrete Co., Ltd.	25,728	25,618	110
Jianxiang Management Consultant (Shanghai) Co., Ltd.	1,779	-	1,779

Note 2. The amount authorized by the Investment Commission, MOEA was NT\$1,494,312 thousand, of which NT\$554,189 thousand was the earnings of invested companies in mainland China remitted to the third regions, and was not included in the calculation of the limit on investment.

- (2) Of the amount, NT\$163,869 thousand (USD5,682 thousand) originated from the funds of the third regions.
- Note 4. Shanghai Chien Kuo Concrete Co., Ltd. has completed the liquidation on December 9, 2016; Suzhou Chien Hua Concrete Co., Ltd. was disposed of and has completed the equity transaction on February 11, 2020; Wuxi Chien Bang Concrete Co., Ltd. was disposed of and has completed the equity transaction on February 5, 2021; Chien Ya (Nantong) Information Technology Consultant Co., Ltd. has completed the liquidation on December 6, 2019; Chien Ya (Wuxi) Information Technology Consultant Co., Ltd. has completed the liquidation on September 27, 2021; Chien Ya (Suzhou) Technology Consultant Co., Ltd. has completed the liquidation on November 16, 2021.

Information on Major Shareholders

December 31, 2021

Appendix 9 Unit: In thousand shares

	Shareholding			
List of Major Shareholders	Number of Shares	Domontoro (0/)		
	Held	Percentage (%)		
Chien Hwei Investment Co., Ltd.	46,012	17.87%		
Chi-te CHEN	18,844	7.31%		
Chen-ching CHEN	13,586	5.27%		

Note: Information on major shareholders in this table is provided by Taiwan Depository & Clearing Corporation according to information on shareholders holding at least 5% or greater of common stocks and preferred shares (including treasury shares) that have been issued and delivered without physical registration by the Company on the last business day at the end of the current quarter. The number of shares recorded in the Group's consolidated financial statements and the number of shares that have completed delivery of non-physical registration may differ due to the different calculation bases.

Independent Auditors' Report

To: The Board of Directors and shareholders of Chien Kuo Construction Co., Ltd.

Audit Opinions

We have reviewed the Balance Sheets of Chien Kuo Construction Co., Ltd. as of March 31, 2021 and 2020, the Statements of Comprehensive Income, Statements of Changes in Equity, Statements of Cash Flows, and Notes to Financial Statements (including Summary of Significant Accounting Policies) for the period from January 1 to December 31, 2021 and 2020.

We have reviewed the Balance Sheets of Chien Kuo Construction Co., Ltd. as of December 31, 2021 and 2020, the Statements of Comprehensive Income, Statements of Changes in Equity, Statements of Cash Flows, and Notes to Financial Statements (including Summary of Significant Accounting Policies) for the period from January 1 to December 31, 2021 and 2020.

Basis for Audit Opinion

We conducted our audit of the financial statements in accordance with the "Rules Governing Auditing and Certification of Financial Statements by Certified Public Accountants," and the generally accepted auditing standards. Our responsibility under the above mentioned regulations will be further explained in the section titled "The Accountants' Responsibility in Auditing the Financial Statements." We have stayed independent from Chien Kuo Construction Co., Ltd. as required by The Norm of Professional Ethics for Certified Public Accountant of the Republic of China, and we have fulfilled other responsibilities as stipulated by the Norm. We believe that we have obtained sufficient and appropriate audit evidence to serve as a basis for our opinion.

Key Audit Matters

Key audit matters are those matters that, in our professional judgment, were of most significance in our audit of 2021 financial statements of Chien Kuo Construction Co., Ltd. . These matters were addressed in the context of our audit of the financial statements as a whole and in forming our opinion thereon, and we do not provide a separate opinion on these matters.

Key Audit Matters for the financial statements of Chien Kuo Construction Co., Ltd. for 2021 are stated as follows:

Construction contracts

The operating revenue of Chien Kuo Construction Co. Ltd. is primarily derived from construction revenue, which is recognized in cost based input method by the management in accordance with IFRS 15 "Revenue from Contracts with Customers." Since the percentage of completion is calculated as the ratio of costs input to the total estimated contract costs, the total estimated construction contract costs are a key factor in calculating the percentage of cost input. As estimated costs and contractual activities are evaluated and judged by the management based on the nature of the different construction projects, the estimated amount of the contract, the duration of construction, the undertaking of construction and the construction methods, and they are prone to influence from changes in commodity prices, labor prices and construction items due to long duration of construction contracts. Any significant changes in estimates, once occurred, may lead to a revenue recognized in accordance with the percentage of completion method either consisting of errors, or having significant influence on the misstatement of the financial statements. Consequently, the estimates of the total costs of the construction contracts are deemed a key audit matter.

Our major audit procedures executed in response to this key audit matter included understanding the procedures by which the management estimated the total costs of long term construction contracts; examining the construction documents, that the management used as evidence for estimating the total costs of construction contracts, in order to assess comprehensively the completeness and reasonableness of the estimates of total costs of long term construction contracts; and examining whether in the subsequent period the cost of construction contracts were adjusted significantly, and analyzing changes in revenue, costs, and gross profits of each project of construction.

For information about construction contracts, please refer to Note XIX.

Responsibility of the Management and the Governing Body for the Financial Statements

It is the management's responsibility to fairly present the Financial Statements in conformity with the "Regulations Governing the Preparation of Financial Reports by Securities Issuers," as well as International Financial Reporting Standards (IFRS), International Accounting Standards (IAS), IFRIC Interpretations (IFRIC), and SIC Interpretations (SIC) endorsed and issued into effect by the Financial Supervisory Commission, and to maintain internal controls which are necessary for the preparation of the Financial Statements so as to avoid material misstatements due to fraud or errors therein.

In preparing the Financial Statements, the responsibility of management includes assessing the ability of Chien Kuo Construction Co., Ltd. to continue as going concerns, disclosing related matters, as well as adopting the going concern basis of accounting, unless the management intends to liquidate Chien Kuo Construction Co., Ltd. or terminate the business, or no practicable measure other than liquidation or termination of the business can be taken.

The governing bodies of Chien Kuo Construction Co., Ltd. (including the Audit Committee) have the responsibility to oversee the process by which the financial statements are prepared.

The Accountants' Responsibility in Auditing the Financial Statements

Our objectives are to obtain reasonable assurance about whether the financial statements as a whole are free from material misstatement, whether due to fraud or error, and to issue an auditor's report that includes our opinion. "Reasonable assurance" refers to high level of assurance. Nevertheless, our audit, which was carried out in accordance with the generally accepted auditing standards, does not guarantee that a material misstatement(s) will be detected in the Financial Statements. Misstatements may result from fraud or errors. The misstated amounts are material if they could, individually or collectively, be reasonably anticipated to influence the economic decisions of users taken on the basis of the financial statements.

We have utilized our professional judgment and maintained professional skepticism when exercising auditing work in accordance with the generally accepted auditing standards. We have also:

- 1. Identified and assessed the risks of a material misstatement(s) due to fraud or errors in the Financial Statements; designed and carried out appropriate countermeasures against the assessed risks; and obtained sufficient and appropriate audit evidence to provide the basis for audit opinion. As fraud may involve collusion, forgery, deliberate omissions, false statements, or overrides of internal controls, the risk of an undetected material misstatement due to fraud is greater than that due to errors.
- 2. Acquired necessary understanding of internal controls pertaining to the audit in order to develop audit procedures appropriate under the circumstances. Nevertheless, the purpose of such understanding is not to provide any opinion on the effectiveness of the internal controls of Chien Kuo Construction Co., Ltd.
- 3. Assessed the appropriateness of the accounting policies adopted by the management, as well as the reasonableness of their accounting estimates and relevant disclosures.
- 4. Concluded, based on the audit evidence acquired, on the appropriateness of the management's

use of the going concern basis of accounting, and determined whether a material uncertainty exists where events or conditions that might cast significant doubt on the ability of Chien Kuo Construction Co., Ltd. to continue as going concerns. If we believe there are events or conditions indicating the existence of a material uncertainty, we are required to remind the users of the Financial Statements in our audit report of the relevant disclosures therein, or to amend our audit opinion when any inappropriate disclosure was found. Our conclusion is based on the audit evidence acquired as of the date of the audit report. However, future events or conditions may cause Chien Kuo Construction Co., Ltd. to cease to continue as a going concern.

- 5. Assessed the overall presentation, structure and content of the Financial Statements (including the related notes), and determined whether the Financial Statements present fairly the related transactions and events.
- 6. Acquired sufficient and appropriate audit evidence regarding financial information of entities within Chien Kuo Construction Co., Ltd. in order to express an opinion on the Financial Statements. We are responsible for the direction, supervision and performance of the audit. We remain solely responsible for our audit opinion on Chien Kuo Construction Co., Ltd.

We communicated with those charged with governance regarding, among other matters, the planned scope and timing of the audit and significant audit findings, including any significant deficiencies in internal control that we identified during our audit.

We also provided governing bodies with a declaration that we had complied with the Norm of Professional Ethics for Certified Public Accountant of the Republic of China regarding independence, and communicated with them all relationships and other matters that might possibly be deemed to impair our independence (including relevant preventive measures).

From the matters communicated with those charged with governance, we determined the key audit matters of the financial statements of Chien Kuo Construction Co., Ltd. of 2021. Such matters have been explicitly stated in our audit report, unless laws or regulations prevent their disclosures, or, in extremely rare cases, we decided not to communicate such matters in our audit report in consideration that the adverse impacts of such communication could be reasonably expected to be greater than the public interest it would promote.

Deloitte Taiwan

CPA: Li-Chun Chang CPA: Wen-Chin Lin

Financial Supervisory Commission Approval Document No.:

FSC Approval Document No. 1100356048

Securities and Futures Bureau Approval Document No.:

Ta

Tai-Cai-Zheng-6 No. 0920123784

Chien Kuo Construction Co., Ltd. Balance Sheets

December 31, 2021 and 2020

Unit: NT\$ Thousands

		December 31,	2021	December 31, 2	2020
Code	Assets	Amount	%	Amount	%
	Current assets				· · · · · · · · · · · · · · · · · · ·
1100	Cash (Note VI)	\$ 623,118	7	\$ 329,047	4
1110	Financial assets at fair value through profit or loss (Note VII)	303,111	4	605,589	7
1120	Financial assets at fair value through other comprehensive income (Note VIII)	23,126		21,231	
1136	Financial assets measured at amortized cost (Note IX)	148,902	2	292,741	3
1140	Contract assets (Note XIX)	1,622,095	19	1,586,371	19
1150	Notes receivable (Note X)	34,536	-	7,500	-
1170	Accounts receivable (Notes X and XIX)	236,691	3	389,456	5
1200	Other receivables	235	-	51,305	1
1323	Inventories (for construction business) (Notes XI and XXVII)	465,926	6	465,926	6
1410	Prepayments	129,722	2	64,921	1
1470	Other current assets	11,498	<u>-</u>	6,371	<u>-</u>
11XX	Total current assets	3,598,960	<u>43</u>	3,820,458	<u>46</u>
	Non-current assets				
1510	Financial assets at fair value through profit or loss (Note VII)	26,100	-	17,100	-
1520	Financial assets at fair value through other comprehensive income (Notes				
	VIII and XXVII)	525,553	6	398,003	5
1550	Investments accounted for using equity method (Note XII)	4,018,205	48	3,839,350	46
1600	Property, Plant, and Equipment	32,357	1	31,262	1
1755	Right-of-use assets (Note XIII)	22,123	-	25,049	-
1760 1840	Investment properties (Notes XIV and XXVII)	77,644	I	97,761 20,616	I 1
1990	Deferred tax assets (Note XXI) Other non-current assets (Note XXVII)	24,069 32,284	- 1	29,616 23,635	1
15XX	Total non-current assets	4,758,335		4,461,776	54
1XXX	Total assets	\$ 8,357,295		\$ 8,282,234	
		<u> </u>	<u></u>	<u> </u>	<u> 100</u>
Code	Liabilities and Equity				
2100	Current liabilities	\$ 200,000	2	¢	
2100 2130	Short-term loans (Note XV) Contract Liabilities (Note XIX)	\$ 200,000 287,695	2 3	\$ - 86,448	- 1
2170	Accounts receivable (Notes XVI and XXVI)	1,733,212	21	1,966,847	24
2200	Other payables	270,324	3	209,576	3
2230	Current tax liabilities	37,924	1	20,092	-
2320	Current portion of long-term loans (Note XV)	499,862	6	449,292	5
2399	Other current liabilities (Note XIII)	61,202	1	60,982	1
21XX	Total current liabilities	3,090,219	<u>37</u>	2,793,237	34
	Non-current liabilities				
2540	Long-term loans (Note XV)	-	-	499,850	6
2570	Deferred tax Liabilities (Note XXI)	486,280	6	457,330	6
2600	Other non-current liabilities (Notes XIII and XVII)	78,218	1	103,166	1
25XX	Total non-current liabilities	564,498	7	1,060,346	13
2XXX	Total liabilities	3,654,717	44	3,853,583	<u>47</u>
	Equity (Note XVIII)				
	Capital				
3110	Common stock	<u>2,574,401</u>	<u>31</u>	2,574,401	31
3200	Additional paid-in capital	204,852	2	204,852	2
3310	Retained Earnings Legal reserve	682,772	8	645,464	8
3320	Special reserve	46,790	0 1	23,412	o
3350	Unappropriated earnings	1,181,539	<u> 14</u>	1,038,788	<u>13</u>
3300	Total retained earnings	1,911,101	23	1,707,664	21
3400	Other equity	12,224	<u>-</u>	$(\frac{58,266}{})$	$(\underline{\frac{1}{1}})$
3XXX	Total equity	4,702,578	56	4,428,651	53
	Total liabilities and equity	\$ 8,357,295	100	\$ 8,282,234	100
	Tour Incomines and equity	<u>Ψ 0,221,423</u>		<u>Ψ 0,202,23T</u>	

The accompanying notes are an integral part of the financial statements.

Chairman: Chang-shiou WU Manager: Shih-ning TUNG Accounting Manager: Lin-Ju LIN

Chien Kuo Construction Co., Ltd.

Statements of Comprehensive Income

From January 1 to December 31, 2021 and 2020

Unit: NT\$ Thousands, except for Earnings per share (in Dollars)

		2021		2020	
Code		Amount	%	Amount	%
4000	Operating revenue (Note XIX)	\$ 5,318,630	100	\$ 6,753,748	100
5000	Operating costs (Notes XX and XXVI)	4,748,454	89	6,300,283	93
5900	Gross profit	570,176	11	453,465	7
6000	Operating expenses (Notes XX and XXVI)	299,484	6	272,776	4
6900	Net operating income	270,692	5	180,689	3
	Non-operating income and expenses				
7010	Other revenue (Notes XX and XXVI)	66,079	1	44,882	1
7020	Other gains and losses (Note XX)	8,198	_	(25,523)	_
7050	Finance costs (Notes XX and XXVI)	(9,089)	_	(11,081)	_
7060	Shares of profits or loss of associates accounted for using equity method	,			
7000	(Note XII) Total non-operating	151,791	3	239,891	3
	income and expenses	216,979	4	248,169	4
7900	Income before income tax	487,671	9	428,858	7
7950	Income tax expense (Note XXI)	82,521	1	54,953	1
8200	Net income	405,150	8	<u>373,905</u>	6

(Continued from the previous page)

(Contin	ued from the previous page)	2021			2020				
Code			Amount	%		Amount	(/ 6	
8310	Other comprehensive income Items that will not be reclassified subsequently to profit or loss:		Amount	70		Amount		· · ·	
8311	Remeasurement of defined benefit plans (Note XVII)	\$	2,318	_	(\$	936)		_	
8316	Unrealized gain (loss) on investments in equity instruments at fair value through other comprehensive					ŕ			
8330	income Shares of other comprehensive income from subsidiaries accounted for using equity method		49,650 1,309	1	(16,501) 3,351)		-	
8349	Income tax related to items that will not be reclassified subsequently to profit or loss (Note	(-	(-	
8360	XXI) Items that may be reclassified subsequently to profit or loss:	(463)	-		187		-	
8380 8399	Shares of other comprehensive income from subsidiaries accounted for using equity method Income tax related to items that will be reclassified subsequently to		27,394	-	(53,363)	(1)	
	profit or loss (Note XXI)	(5,479)	-		10,465		<u>-</u>	
8300	Other comprehensive income (after tax)		74,729	1	(63,499)	(_	1)	
8500	Total comprehensive income	<u>\$</u>	479,879	9	\$	310,406	_	<u>5</u>	
9750 9850	Earnings per share (Note XXII) Basic Diluted	<u>\$</u> \$	1.57 1.57		<u>\$</u> <u>\$</u>	1.43 1.43			

The accompanying notes are an integral part of the financial statements.

Chairman: Chang-shiou WU Manager: Shih-ning TUNG Accounting Manager: Lin-Ju LIN

Chien Kuo Construction Co., Ltd. Statements of Changes in Equity From January 1 to December 31, 2021 and 2020

Unit: NT\$ Thousands

											Other equity						
					Retained E	arnings			Exchange differences or translation of		Financial Assets at Fair Value through						
Code			Additional paid-in				Unar	propriated	financial statements of	f	Other Comprehensive	Gain	or loss on				
-	_	Capital	capital	Legal reserve	Special re	eserve		arnings	foreign operation	ons	Income		ginstrument	Treasury	stock		equity
A1	Balance as of January 1, 2020	\$ 2,674,401	\$ 201,627	\$ 626,554	\$ 50	0,001	\$	800,246	(\$ 187,662	2)	\$ 182,531	\$	1,042	\$	-	\$ 4,3	348,740
	Appropriation and distribution of retained earnings for 2019																
B1	Legal reserve	-	-	18,910	,	-	(18,910)	-	-	-		-		-		-
B17 B5	Reversal of special reserve Cash dividends appropriated to shareholders -	-	-	-	(18	3,090)		18,090	-	-	-		-		-		-
ВЗ	NT\$0.50 per share	-	_	_		-	(133,720)	-	-	-		-		-	(1	33,720)
D.1.					,			0.400									
B17	Reversal of special reserve due to disposal of subsidiaries	-	-	-	(8	8,499)		8,499	-	-	-		-		-		-
Q1	Disposal of investments in equity instruments measured at fair value through other comprehensive income by associates	_	_	_		_	(8,573)		_	8,573				_		_
	associates	_	_	_		_	(0,575)			0,575				_		
M5	Acquired part of the equity of subsidiary	-	993	-		-		-	-	-	-		-		-		993
L1	Purchase of treasury stock	-	-	-		-		-	-	-	-		-	(97	7,768)	(97,768)
L3	Retirement of treasury stock	(100,000)	2,232	-		-		-	-	-	-		-	97	7,768		-
D1	Net income for 2020	-	-	-		-		373,905	-	-	-		-		-	3	373,905
D3	Other comprehensive income (net of tax) for 2020					<u>-</u>	(749)	(41,856	<u>6</u>)	(19,852)	(1,042)		<u> </u>	(63,499)
D5	Total comprehensive income in 2020	_	_	<u>-</u>		<u> </u>		373,156	(41,856	<u>(6</u>)	(19,852)	(1,042)		<u>-</u>	3	310,406
Z1	Balance as of December 31, 2020	2,574,401	204,852	645,464	23	3,412		1,038,788	(229,518	3)	171,252		_		_	4 4	128,651
2.1	Barance as of December 31, 2020	2,374,401	204,032	043,404	23	5,412		1,030,700	(22),310	, ,	171,232				_	т,-	120,031
	Appropriation and distribution of retained earnings for																
B1	2020 Legal reserve	_	_	37,308		_	(37,308)	_	_	_		_		_		_
B17	Special reserve	-	-	-	34	4,854	(34,854)	-	-	-		-		-		-
В5	Cash dividends - NT\$0.80 per share	-	-	-		-	(205,952)	-	-	-		-		-	(2	205,952)
B17	Reversal of special reserve due to disposal of subsidiaries	-	-	-	(11	1,476)		11,476	-	-	-		-		-		-
Q1	Disposal of equity instruments measured at fair value through other comprehensive income by subsidiaries	_	_	_		_		2,384	_	_	(2,384)		_		_		_
	•							2,504			(2,504)						
D1	Net income for 2021	-	-	-		-		405,150	-	-	-		-		-	2	105,150
D3	Other comprehensive income (net of tax) for 2021	_	_	-		<u>-</u>		1,855	21,915	<u>5</u>	50,959		_		<u>-</u>		74,729
D5	Total comprehensive income in 2021	-	-	-		<u>-</u>		407,005	21,915	<u>5</u>	50,959		_		<u>-</u>		179,87 <u>9</u>
Z1	Balance as of December 31, 2021	\$ 2,574,401	<u>\$ 204,852</u>	<u>\$ 682,772</u>	<u>\$ 46</u>	<u>5,790</u>	<u>\$</u>	<u>1,181,539</u>	(\$ 207,603	<u>3</u>)	<u>\$ 219,827</u>	<u>\$</u>	_	\$	<u> </u>	\$ 4,7	702,578

The accompanying notes are an integral part of the financial statements.

Chairman: Chang-shiou WU Manager: Shih-ning TUNG Accounting Manager: Lin-Ju Lin

Chien Kuo Construction Co., Ltd. Statements of Cash Flows From January 1 to December 31, 2021 and 2020

Unit: NT\$ Thousands

Code			2021		2020
	Cash flows from operating activities				
A10000	Income before income tax	\$	487,671	\$	428,858
A20010	Adjustments to reconcile income (loss):		•		•
A22400	Shares of profits or loss of				
	subsidiaries and associates				
	accounted for using equity				
	method	(151,791)	(239,891)
A21300	Dividend income	(38,807)	(22,755)
A20100	Depreciation expense		19,608		17,322
A20400	Net gain on financial assets at fair				
	value through profit or loss	(17,223)	(14,617)
A20900	Finance costs	·	9,089	`	11,081
A23200	Gain on disposal of associates				
	accounted for using equity				
	method		-	(3,510)
A24600	Impairment loss on investment			`	,
	properties		-		2,252
A22700	Loss (gain) on disposal of				
	investment properties	(62)		1,838
A21200	Interest income	Ì	4,435)	(1,197)
A20200	Amortization expenses	`	295	`	1,011
A29900	Profit from lease modification		-	(96)
A22500	Loss on disposal of property, plant			`	,
	and equipment, net		-		3
A30000	Changes in operating assets and				
	liabilities, net				
A31125	Contract assets	(35,724)	(287,491)
A31130	Notes receivable	(27,036)		5,625
A31150	Accounts receivable		152,765		188,590
A31180	Other receivables		6,523	(22)
A31200	Construction in Progress		-	(2,349)
A31230	Prepayments	(64,801)		31,653
A31240	Other current assets	(5,127)	(1,092)
A32125	Contract liability		201,247	(159,248)
A32150	Accounts payable	(233,635)		417,124
A32180	Other payables	(10,536)		56,237
A32230	Other current liabilities	(1,119)		4,348
A32990	Other non-current liabilities	(372)	(335)
A33000	Cash inflow generated from operations		286,530		433,339
A33100	Interest received		4,477		1,174
A33300	Interest paid	(7,133)	(10,206)
A33500	Income taxes paid	<u>(</u>	36,134)	<u>`</u>	94,057)
AAAA	Net cash inflow from operating	, 	_,	_ 	<u> </u>
	activities		247,740		330,250
(Continue	d on next page)				

	•	`
(Continued from the p	revious i	nagel

Continue	ed from the previous page)		2021		2020
	Cash flows from investment activities				
B00100	Acquisition of financial assets at fair				
	value through profit or loss	(\$	915,464)	(\$	725,964)
B00200	Proceeds from disposal of financial assets		1 2 4 1 2 2 6		00.271
D00050	at fair value through profit or loss		1,341,336		89,371
B00050	Disposal of financial assets at amortized cost		143,839		
B00010	Acquisition of financial assets at fair		143,639		-
200010	value through other comprehensive				
	income	(79,795)		-
B00040	Acquisition of financial assets at	`			
	amortized cost		-	(292,741)
B01900	Net cash inflow from disposal of				
D02200	associates		-		12,250
B02200	Net cash outflow from disposal of subsidiaries	(200,000)	(407.959)
B02300	Net cash flows from disposal of	(200,000)	(407,858)
D02300	subsidiaries		_		5,767
B02400	Capital reduction of subsidiaries and				3,707
	refund of shares		176,829		120,000
B02700	Acquisition of property, plant and				
	equipment	(6,940)	(3,429)
B03800	Increase in refundable deposits	(183)	(4,190)
B04500	Acquisition of intangible assets	(1,600)		-
B05500	Proceeds from disposal of investment		10.221		17 610
B06700	properties Increase in pledged certificate of deposit		19,221		47,618 16,500
B07600	Dividend received		56,456		991,513
BBBB	Net cash inflows (outflows) from		20,120		<u> </u>
	investing activities		533,699	(151,163)
	•			`	,
	Cash flows from financing activities:				
C00100	Increase in short-term loans		200,000		-
C00500	Increase in short-term bills payable		-	(50,000
C00600	Decrease in short-term bills payable	(450,000)	(50,000)
C01700 C03000	Repayment of long-term loans Increase (decrease) in guarantee deposits	(450,000)		-
C03000	received	(18,654)		11,695
C04020	Repayment of lease principal	(12,762)	(10,934)
C04500	Cash dividends distributed	(205,952)	(133,720)
C04900	Purchase of treasury stock	(-	$\overline{}$	97,768)
CCCC	Net cash outflows from financing			(<u> </u>
	activities	(487,368)	(230,727)
EEEE	Net increase (decrease) in cash		294,071	(51,640)
E00100	Cash at the beginning of year		329,047		380,687
E00200	Cash at the end of year	<u>\$</u>	623,118	<u>\$</u>	329,047

The accompanying notes are an integral part of the financial statements.

Chairman: Chang-shiou WU Manager: Shih-ning TUNG Accounting Manager: Lin-Ju LIN

Chien Kuo Construction Co., Ltd.

Notes to Financial Statements

From January 1 to December 31, 2021 and 2020

(Amount in Thousands of New Taiwan Dollars, Unless Otherwise Specified)

I. <u>Company History</u>

Chien Kuo Construction Co., Ltd. (Hereinafter "the Company") was founded in November 1960. It mainly engages in business relating to design, supervision of modification, and construction of various construction projects of different sizes, as well as trading of construction materials. The Company's stocks, which had been traded on Taipei Exchange since February 1, 1999, were transferred to be listed on Taiwan Stock Exchange in October 2003.

The financial statements were expressed in New Taiwan Dollars, the Company's functional currency.

II. Date and Procedures of Authorization of Financial Statements

The financial statements were approved by the Board of Directors on March 24, 2022.

III. Application of New and Amended Standards and Interpretations

(I) The first-time application of the International Financial Reporting Standards (IFRS), International Accounting Standards (IAS), International Financial Reporting Interpretations Committee (IFRIC), and Standard Interpretations Committee (SIC) (hereinafter referred to as "IFRSs") endorsed and issued into effect by the Financial Supervisory Commission (hereinafter referred to as "FSC") with effective date:

The application of the amended IFRSs endorsed and issued into effect by the FSC did not result in significant changes in the accounting policies of the Company.

(II) FSC-endorsed IFRSs that are applicable from 2022 onward

New/Revised/Amended Standards and Interpretations	Effective Date Issued by IASB
"Annual Improvements to IFRSs 2018-2020"	January 1, 2022 (Note 1)
Amendment to IFRS 3 "References to the Conceptual Framework"	January 1, 2022 (Note 2)
Amendment to IAS 16 "Property, Plant and Equipment - Proceeds before Intended Use"	January 1, 2022 (Note 3)
Amendment to IAS 37 "Onerous Contracts - Cost of Fulfilling a Contract"	January 1, 2022 (Note 4)

Note 1. The amendments to IFRS 9 apply to the exchange of financial liabilities or modification of terms incurred in the annual reporting period beginning on and after January 1, 2022; the amendments to IAS 41 "Agriculture" apply to the fair value measurement in the annual reporting period beginning on and after January 1, 2022; the amendments to IFRS 1 "First-time Adoption of IFRSs" retrospectively apply to the annual reporting period beginning on and after January 1, 2022.

Note 2. The amendments apply to business combinations whose acquisition date falls

- within the annual reporting period beginning on and after January 1, 2022.
- Note 3. The amendments apply to plant, property and equipment that meet the locations and conditions required for the management's expected operation on and after January 1, 2021.
- Note 4. This amendment shall apply to contracts for which not all obligations have been fulfilled as of January 1, 2022.

Amendment to IAS 37 "Onerous Contracts - Cost of Fulfilling a Contract"

The amendments provide that in assessing whether a contract is impaired, "cost of fulfilling a contract" should include an incremental cost of fulfilling the contract (e.g., direct labor and raw materials) and an allocation of other costs directly associated with the fulfillment of the contract (e.g., an allocation of depreciation expenses on property, plant and equipment used to fulfill the contract).

Besides the effects mentioned above, as of the date the financial statements were authorized for issue, the Company accessed that the amendments to other standards and interpretations shall not have significant impact on the financial position and financial performance.

(III) (IFRSs issued by the International Accounting Standards Board but not yet endorsed and issued into effect by the FSC

New/Revised/Amended Standards and Interpretations	Effective Date Issued by the IASB (Note 1)		
Amendments to IFRS10 and IAS 28 "Sale or Contribution of Assets between an Investor and its Associate or Joint Venture"	To be determined		
IFRS17 "Insurance Contracts"	January 1, 2023		
Amendment to IFRS 17	January 1, 2023		
Amendments to IFRS 17 "Initial Application of IFRS 17 and IFRS 9—Comparative Information"	January 1, 2023		
Amendments to IAS1 "Classify Liabilities as Current or Non-current"	January 1, 2023		
Amendments to IAS 1 "Disclosure of Accounting Policies"	January 1, 2023 (Note 2)		
Amendment to IAS 8 "Definition of Accounting Estimation"	January 1, 2023 (Note 3)		
Amendments to IAS 12 "Deferred Tax Related to Assets and Liabilities Arising from a Single Transaction"	January 1, 2023 (Note 4)		

- Note 1. Unless otherwise stated, the aforementioned new standards, interpretations and amendments are effective from the reporting fiscal year after their respective effective dates.
- Note 2. These amendments shall be applied prospectively for the annual reporting period beginning on or after January 1, 2023.
- Note 3. This amendment shall be applied to changes in accounting estimation and changes in accounting policies that occur during the annual reporting period

beginning on January 1, 2023.

Note 4. Except for the recognition of deferred income tax on temporary differences between lease and decommissioning obligations on January 1, 2022, this amendment is applicable to transactions that occur on and after January 1, 2022.

1. Amendments to IAS1 "Classify Liabilities as Current or Non-current"

The amendment was made to clarify that when liabilities are classified as noncurrent, the Company's right for deferred repayment of at least 12 months after the reporting period at the end of the reporting period must be evaluated. If such rights are in existence at the end of the reporting period, the liability is classified as noncurrent regardless of whether the Company will exercise that right. The amendment also clarifies that, if the right to defer settlement is subject to compliance with specified conditions, the Company must comply with those conditions at the end of the reporting period even if the lender does not test compliance until a later date.

The amendment specifies that to achieve the purpose of debt classification, the aforementioned full repayment refers to the transfer of cash, other economic resources or equity instruments of the Company to the transaction counterparty to eliminate the liabilities. However, if the terms of a liability that could, at the option of the counterparty, result in its settlement by a transfer of the Company's own equity instruments, and if such option is recognized separately as equity in accordance with IAS 32 "Financial Instruments: Presentation", the aforementioned terms would not affect the classification of the liability.

2. Amendments to IAS 1 "Disclosure of Accounting Policies"

The amendments expressly stipulate that the Company should determine the disclosure of significant accounting policy information based on the definition of materiality. Accounting policy information is material if, when considered together with other information included in the Company's financial statements, it can reasonably be expected to influence decisions that the primary users of general purpose financial statements make on the basis of those financial statements. This amendment also clarifies that:

- Accounting policy information that relates to immaterial transactions, other events or conditions is immaterial and need not be disclosed by the Company.
- · Accounting policy information may be material because of the nature of the related transactions, other events or conditions, even if the amounts are immaterial.
- · Not all accounting policy information relating to material transactions, other events or conditions is itself material.

In addition, the amendments provide an example of how accounting policy information may be material if it relates to significant transactions, other events, or conditions and if the following circumstances exist:

- (1) Has been changed during the period by the Company, and this change results in a significant change in the information of the financial statements;
- (2) Was chosen properly by the Company from alternatives permitted by IFRS Standards;
- (3) Was developed in accordance with IAS 8 "Accounting Policies, Changes in Accounting Estimates and Errors" in the absence of an IFRS Standard that specifically applies;
- (4) Relates to an area for which the Company is required to make significant

judgments and assumptions; or

(5) Relates to complex accounting practices, and users of the Company's financial statements would otherwise not understand the relating significant transactions, other events or conditions.

3. Amendment to IAS 8 "Definition of Accounting Estimation"

This amendment defines accounting estimates as "monetary amounts in financial statements that are subject to measurement uncertainty". The accounting policy may require items in financial statements to be measured at monetary amounts that cannot be observed directly and must instead be estimated. Therefore, an input or a measurement technique has to be used to develop an accounting estimate to achieve this goal. The changes are considered as changes in accounting estimates while the effects of changes in accounting estimates from changes in an input or a measurement technique do not belong to correction of prior period errors.

Besides the effects mentioned above, as of the date the financial statements were authorized for issue, the Company is continuously assessing the effects on its financial position and financial performance of amendments to the other standards and interpretations. Any relevant effect will be disclosed when the assessment is completed.

IV. Summary of Significant Accounting Policies

(I) Statement of compliance

The financial statements have been prepared in conformity with the Regulations Governing the Preparation of Financial Reports by Securities Issuers and endorsed and issued into effect by FSC.

(II) Basis of preparation

The financial statements were prepared on a historical cost basis, except for financial instruments measured at fair value and net defined benefit liabilities recognized at the present value of defined benefit obligations less fair value of plan assets.

The fair value measurement is classified into 3 levels based on the observability and importance of related input:

- 1. Level 1 inputs are quoted prices (unadjusted) in active markets for identical assets or liabilities on the measurement date.
- 2. Level 2 inputs are inputs other than quoted prices included within Level 1 that are observable for the asset or liability, either directly (i.e. as prices) or indirectly (i.e. derived from prices).
- 3. Level 3 inputs are unobservable inputs for the assets or liabilities.

When preparing the financial statements, the Company accounts for subsidiaries and associates by using the equity method In order to agree with the amount of net income, other comprehensive income and equity attributable to shareholders of the financial statements of this year, the differences of the accounting treatment between the basis and the basis are adjusted under the heading of investments accounted for using equity method, share of profits of subsidiaries and associates, share of other comprehensive income of subsidiaries in the financial statements, and other related equity items

(III) Criteria for Classification of Current and Non-current Assets and Liabilities

Current assets include:

1. Assets held primarily for trading purposes;

- 2. Assets that are expected to be realized within 12 months after the balance sheet date; and
- 3. Cash, excluding those that are restricted for being used to exchange or settle liabilities beyond 12 months after the balance sheet date.

Current liabilities include:

- 1. Liabilities held primarily for trading purposes;
- 2. Liabilities to be settled within 12 months after the balance sheet date; and
- 3. Liabilities with a repayment deadline that cannot be unconditionally deferred for at least 12 months after the balance sheet date.

The Company classifies all other assets or liabilities that are not specified above as non-current.

The Company is engaged in the construction business, which has an operating cycle of over one year. The normal operating cycle applies when considering the classification of current or non-current for the construction related assets and liabilities.

(IV) Foreign Currency

In preparing the financial statement, transactions denominated in a currency other than the entity's functional currency (i.e. foreign currency) are translated into the entity's functional currency by using the exchange rate at the date of the transaction before they are recorded by each entity.

Monetary items denominated in foreign currencies are translated at the closing rates on the balance sheet date. Exchange differences arising on the settlement or on translating of monetary items are recognized in profit or loss in the period in which they arise.

Non-monetary items measured at fair value that are denominated in foreign currencies are translated at the exchange rates prevailing at the date when the fair value was determined. The resulting exchange difference is recognized in profit or loss, except for items whose changes in fair value are recognized in other comprehensive income, where the resulting exchange difference is recognized in other comprehensive income.

Non-monetary items measured at historical cost that are denominated in foreign currencies are translated at the exchange rates prevailing on the transaction dates and are not re translated.

In preparing the financial statements, assets and liabilities of a foreign operation (i.e. a subsidiary of which the activities are based or conducted in a country or currency other than those of the Company) are translated into New Taiwan Dollars by using the exchange rates at each balance sheet date. Income and expense items are translated using the average exchange rates of the current period, with exchange differences arising therefrom recognized in other comprehensive income.

If the Company disposes of all of its interests in a foreign operation that constitutes a loss of control over the foreign operation, all cumulative translation differences associated with the foreign operation that are attributable to the Company's owners are reclassified to profit or loss.

(V) Investment on Subsidiaries

The Company has adopted the equity method to account for investments in subsidiaries.

Subsidiaries are entities controlled by the Company.

Under the equity method, an investment is initially recognized at cost. The carrying amount of investment is adjusted thereafter for the post-acquisition changes in the Company's share of profit or loss and other comprehensive income and profit distribution of the subsidiary. In addition, changes in other equity of the subsidiary attributable to the Company shall be recognized in accordance with the Company's shareholding percentage.

When a change in the Company's ownership interests in a subsidiary does not cause a loss of control over the subsidiary, it shall be treated as an equity transaction. he difference between the carrying amounts of the investment and the fair value of the consideration paid or received is recognized directly in equity.

(VI) Investment in associates

Associates are entities over which the Company has significant influence and which is neither a subsidiary nor a joint venture

The combined company uses the equity method to account for its investments in associates and joint ventures.

Under the equity method, investments in associates are initially recognized at cost and adjusted thereafter to recognize the Company's shares of the profit or loss and other comprehensive income of the associates.

(VII) Property, Plant, and Equipment

Property, Plant and Equipment (PP&E) are stated at cost and subsequently measured at cost less accumulated depreciation and impairment.

Except for freehold land which is not depreciated, the depreciation of PP&E in its useful life is made on a straight-line basis for each major part/component separately. The Company reviews the estimated useful lives, residual value and depreciation methods at least once at each financial year end and applies the changes in accounting estimates prospectively.

When derecognizing PP&E, the difference between the net disposal proceeds and the carrying amount of the asset is recognized in loss or profit.

(VIII) Investment Property

Investment property is real estate held for rent or capital appreciation or both.

Investment property is initially measured at costs (including transaction costs) and is subsequently measured at costs less accumulated depreciation and accumulated impairment losses. Depreciation is provided on a straight line basis by the Company.

In the event of derecognition of an investment property, the difference between its net disposal proceeds and carrying amount is recognized in loss or profit.

(IX) Impairment of assets related to property, plant and equipment and right of use assets

On each balance sheet date, the Company evaluates whether there is any indication that its property, plant and equipment and right of use assets have suffered an impairment loss. If there is an indication that an asset may be impaired, then the Company estimates the recoverable amount of such asset. If it is not possible to estimate the recoverable amount of an individual asset, the Company determines the recoverable amount of the cash generating unit to which the asset belongs.

The recoverable amount is the fair value minus cost of sales or the value in use, whichever is higher. If the carrying amount of an individual asset or a cash generating unit is less than its recoverable amount, the carrying amount is reduced to its recoverable amount, with an impairment loss recognized in profit or loss.

If an impairment loss is reversed subsequently, the carrying amount of the asset or cash generating unit is raised to its recoverable amount, provided that the increased carrying amount shall not exceed the carrying amount that would have been determined had no impairment loss been recognized in prior years. Reversal of impairment loss is recognized in profit or loss.

(X) Financial Instruments

Financial assets and liabilities are recognized in the balance sheet when the Company becomes a party to the contract of financial instrument.

Financial assets and liabilities are recognized initially based on fair value plus transaction costs that could be directly attributed to their acquisition or issuance of such financial assets or financial liabilities, if they are not measured at fair value through profit or loss. For financial assets and liabilities that are measured at fair value through profit or loss, such transaction costs are recognized immediately in profit or loss.

1. Financial assets

Regular trading of financial assets is recognized or derecognized in accordance with trade date accounting.

(1) Types of measurement

Financial assets held by the Company comprise financial assets measured at fair value through profit or loss (FVTPL), financial assets at amortized cost, investments in debt instruments measured at fair value through other comprehensive income (FVTOCI), and investments in equity instruments measured at FVTOCI.

A. Financial assets measured at fair value through profit or loss

Financial assets at fair value through profit or loss are financial assets mandatorily measured at fair value through profit or loss. Such assets include investments in equity instruments that are not designated by the Company to be measured at fair value through other comprehensive income and investments in debt instruments that fail to meet the criteria as to be measured at amortized cost or at fair value through other comprehensive income.

Such assets are measured at fair value, of which any dividends and interest accrued are recognized as other revenue and remeasurement gains or losses are recognized in other gains and losses. Please refer to Note XXV for the determination of fair value.

B. Financial Assets at Amortized Cost

When the Company's investments in financial assets satisfy the following two conditions simultaneously, they are classified as financial assets measured at amortized cost:

- a. Held under a business model whose purpose of holding such financial assets is to collect the contractual cash flows; and
- b. The contractual terms give rise to cash flows on specified dates that are solely payments of principal and interest on the principal amount outstanding.

Subsequent to initial recognition, such assets (including cash, bills with repurchase agreement, restricted term deposit, notes receivable, accounts receivable and other receivables that are measured at amortized cost) are measured at the amortized cost equal to the gross carrying amount as determined using the effective interest method less any impairment loss; any foreign exchange gain or loss arising therefrom is recognized in profit or loss.

Except for the following two circumstances, interest revenue is calculated by multiplying effective interest rate by the gross carrying amount of such assets:

- a. In the case of purchased or originated credit impaired financial assets, interest revenue is recognized by applying the credit adjusted effective interest rate to the amortized cost.
- b. In the case of a financial asset that is not a purchased or originated credit impaired financial asset but subsequently has become credit impaired, interest revenue is calculated by applying the effective interest rate to the amortized cost.

Credit impaired financial assets are those where the issuer or debtor has experienced major financial difficulties or defaults, the debtor is likely to claim bankruptcy or other financial restructuring, or disappearance of an active market for the financial asset due to financial difficulties.

C. Investment in equity instruments measured at fair value through other comprehensive income (FVTOCI)

The Company may, at initial recognition, make an irrevocable election to designate an equity instrument that is neither held for trading nor contingent consideration arising from a business acquisition to be measured at FVTOCI.

Investments in an equity instrument measured at FVTOCI are measured at fair value, and any subsequent fair value changes are recognized in other comprehensive income and accumulated in other equity. The cumulative gain or loss will not be reclassified to profit or loss upon their disposal; instead, they will be transferred to retained earnings.

Dividends of investments in equity instruments measured at FVTOCI are recognized in profit or loss when the Company's right to receive payment is established, unless such dividends clearly represent the recovery of a part of the investment cost.

(2) Impairment of financial assets and contract assets

The Company evaluates credit losses based on expected credit loss (ECL) at each balance sheet date for financial assets at amortized cost (including accounts receivable) and impairment losses on contract assets.

Loss allowances are recognized against accounts receivable and contract assets based on the expected credit loss during the term of duration. For all other financial instruments, the Company recognizes their loss allowance at an amount equal to 12 month expected credit losses if their credit risk has not increased significantly since initial recognition, or otherwise their lifetime expected credit losses.

An ECL is a weighted average credit loss with the risks of default as weights. The 12 month ECL on a financial instrument represents the portion of its lifetime ECL that is expected to result from possible default events within 12 months after the reporting date, whereas the lifetime ECL represents the ECL that will result from all possible default events over the expected life of a financial instrument.

Through the loss allowance account, the carrying amount of all financial assets is reduced for the impairment loss, except for the investment in debt instruments measured at FVTOCI for which the impairment loss is recognized in other comprehensive income and does not reduce the carrying amount.

(3) Derecognition of financial assets

The Company derecognizes financial assets when the contractual rights to the cash inflow from the asset expire or when the Company transfers all the risks and rewards of ownership of the financial assets to other enterprises substantially.

On derecognition of a financial asset measured at amortized cost in its entirety, the difference between the asset's carrying amount and the sum of the consideration received is recognized in profit or loss. On derecognition of equity instruments measured at fair value through other comprehensive income in its entirety, the accumulated profit or loss is transferred directly to retained earnings and is not reclassified to profit or loss.

2. Equity instruments

Equity instruments issued by the Company are recognized at the acquisition price less direct issue costs.

The repurchase of equity instruments issued by the Company is recognized in equity as a deduction. The purchase, sale, issue or cancellation of the Company's own equity instruments is not recognized in profit or loss.

3. Financial liabilities

All financial liabilities of the Company are subsequently measured at amortized cost using the effective interest method.

When a financial liability is derecognized, the difference between the carrying amount and the consideration paid (including any non-cash asset transferred or liability assumed) is recognized in profit or loss.

4. Derivatives

If derivatives are embedded in the asset host contract within the scope of IFRS 9 "Financial Instruments," the classification of financial assets is determined by the overall agreement. If derivatives are embedded in the asset host contract out of the scope of IFRS 9 (e.g., embedded in the host contract of financial liabilities), and if the embedded derivatives meet the definition of a derivative instrument of which their risks and characteristics are not closely related to those of the host contract, and the hybrid contracts are not measured at fair value through profit or loss, the derivatives are recognized as separate derivatives.

(XI) Revenue Recognition

After identifying the performance obligations of contracts with the customers, the Company allocates the transaction price to the performance obligations and recognizes revenue when performance obligations are met.

Revenue from construction contracts

For real estate construction contracts, the Company recognizes revenue over the construction period and measures the progress on the basis of costs incurred relative to the total expected costs because costs incurred by the construction works are directly related to the progress in satisfying a performance obligation. A contract asset is recognized during the construction and is reclassified to accounts receivable at the point at which it is invoiced to the customer. If the payment received exceeds the revenue recognized to date, the Company recognizes a contract liability for the difference. Certain payments retained by the customer as specified in the contract is intended to ensure that the Company adequately completes all its contractual obligations. Such retention receivables are recognized as contract assets until the Company satisfies its performance obligations.

If the outcome of the performance obligations cannot be measured reliably, construction revenue is recognized only to the extent of the expenses incurred for satisfaction of performance obligations that are expected to be recovered.

(XII) Leases

The Company evaluates whether a contract is (or includes) a lease on the contract establishment date.

1. The Company as lessor

Leases in which the lessee assumes substantially all of the risks and rewards of ownership are classified as finance leases. All other leases are classified as operating leases.

Under operating leases, lease payments after deducting lease incentives are recognized as revenue on a straight line basis over the relevant lease term.

2. The Company as lessee

Except that payments for leases of low value assets and short term leases to which exemption is applicable are recognized as expenses on a straight line basis over the lease term, other leases are recognized as right of use assets and lease liabilities on the lease start date.

Right of use assets are initially measured at cost (including the initially measured amount of lease liabilities, the lease payments paid before the lease start date less the lease incentives received, the initial direct cost, and the estimated cost of restoring underlying assets), and subsequently measured at cost less accumulated depreciation and accumulated impairment losses, and the re measurement of the lease liabilities are adjusted accordingly. Right of use assets are separately presented on the balance sheets.

Right of use assets are depreciated on a straight line basis from the lease start date to the end of the useful life or the expiration of the lease term, whichever is earlier.

A lease liability is initially measured at the present value of lease payments (including fixed payments and in substance fixed payments). When the interest rate implicit in a lease can be readily determined, lease payments are discounted using the interest rate. If the interest rate implicit in a lease cannot be easily determined, lease payments are discounted using the lessee's incremental borrowing rate.

Subsequently, lease liabilities are measured at amortized cost using the effective interest method, and interest expenses are amortized over the lease term. In the case that future lease payments change as a result of a change in the lease term, the Company remeasures the lease liability and correspondingly adjusts the right of use asset, except in the case when the carrying amount of the right of use asset has reduced to zero, in which case any residual remeasured amount shall be recognized in profit or loss. Lease liabilities are separately presented on the balance sheets.

(XIII) Employee benefits

1. Short-term employee benefits

Related liabilities for short term employee benefits are measured by the non-discounted amount expected to be paid in exchange for employee services.

2. Post-employment benefits

Payments that should be contributed to defined contribution retirement benefit plans are recognized as an expense when employees have rendered service.

The defined benefit cost under defined benefit retirement plans (including service cost, net interest, and the remeasurement amount) are calculated based on the projected unit credit method. The cost of services (including the cost of services of the current period and the cost of services of the previous period, and profit and loss from repayment) and the net interest of the net defined benefit liability (asset) are recognized as employee benefit expenses as they occur. Remeasurement (comprising actuarial gains and losses, and return on plan assets net of interests) is recognized in other comprehensive income and included in retained earnings, and is not recycled to profit or loss in subsequent periods.

The net defined benefit liabilities (assets) are the shortfall (surplus) of the defined benefit retirement plan. A net defined benefit asset shall not exceed the present value of the contributions to be refunded from the plan, or the reductions in future contributions.

3. Termination benefits

The Company will recognize the termination benefits liability when it is no longer able to revoke the termination benefits offer or when it recognizes the related restructuring costs (whichever is earlier).

(XIV) Income Tax

Income tax expenses are the sum of current income tax and deferred income tax.

1. Current-period income tax

An extra tax is levied on the unappropriated earnings pursuant to the Income Tax Act of the Republic of China and is recorded as income tax expense in the year when the shareholders' meeting resolves to appropriate the earnings.

Adjustments to income tax payable from previous years are recognized in the income tax of current period.

2. Deferred income tax

Deferred income tax is calculated based on the temporary difference between the carrying amount of the assets and liabilities and the taxable basis of the taxable income.

Deferred tax liabilities are generally recognized based on all taxable temporary differences. Deferred tax assets are recognized to the extent that it is probable that there is taxable income to be applied to temporary difference reductions or loss credits.

Deferred income tax liabilities are recognized for taxable temporary differences associated with investments in subsidiaries, except where the Company is able to control the reversal of the temporary difference and it is probable that the temporary difference will not reverse in the foreseeable future. For deductible temporary differences associated with such investment and equity, when it is probable that sufficient taxable income will be available to realize such temporary difference, a deferred tax asset is recognized, but only to the extent of the amount that is expected to be reversed in the foreseeable future.

The carrying amount of the deferred income tax assets is re-examined at each balance sheet date and the carrying amount is reduced for assets that are no longer likely to generate sufficient taxable income to recover all or part of the assets. The carrying amount of items that were not previously recognized as a deferred tax asset is also reviewed at each balance sheet date and is raised when it becomes probable that sufficient taxable profit will be available in the future to recover all or part of the asset.

Deferred income tax assets and liabilities are measured at the tax rate of the period of expected realization of assets or settlement of liabilities. The rate is based on the tax rate and tax laws that have been enacted prior to the balance sheet date or have been substantially legislated. Measurement of deferred income tax liabilities and assets is a reflection of the tax consequences resulting from the means by which the Company expects to recover or settle the carrying amount of its assets and liabilities at the balance sheet date.

3. Current and deferred taxes for the year

Current income tax and deferred income tax are recognized in profit or loss, except that for items associated with other comprehensive income, such taxes are recognized in other comprehensive income.

V. <u>The Primary Sources of Uncertainties in Major Accounting Judgments, Estimates, and Assumptions</u>

When the Company adopts accounting policies, the management must make judgments, estimates and assumptions based on historical experience and other critical factors for related information that are not readily available from other sources. Actual results may differ from these estimates.

The Company has taken into consideration the recent development of the COVID-19 pandemic in Taiwan and its possible impact on the economic environment, and has taken into account the significant accounting estimates. The management will continue to review the estimates and basic assumptions. If an amendment of estimates only affects the current period, it shall be recognized in the period of amendment; if an amendment of accounting estimates affects the current year and future periods, it shall be recognized in the period of amendment and future periods.

Construction contracts

Income or loss of construction contracts are recognized separately based on the percentage of completion of contractual activities, and the percentage of completion is measured at the proportion of the contract costs incurred to date to the estimated total contract costs. Changes in incentives and compensations stipulated in the contracts will be included in and recognized as contract revenue only when relevant uncertainties are subsequently eliminated and the probability of reversing the amount of accumulated contract revenue is quite low.

As estimated total costs and contractual activities are evaluated and judged by the management based on the nature of the different construction projects, the estimated amount of the contract, the duration of construction, the undertaking of construction and the construction methods, they may affect the calculation of the percentage of completion and the construction income or loss.

VI. <u>Cash</u>

	December 31, 2021	December 31, 2020
Cash on hand and revolving funds	\$ 2,542	\$ 2,422
Bank checks and demand deposits	620,576	326,625
	<u>\$ 623,118</u>	<u>\$ 329,047</u>

VII. Financial assets measured at fair value through profit or loss

	December 31, 2021	December 31, 2020
Mandatorily measured at fair value through profit or loss		
Non-derivative financial assets		
Current		
- Domestic listed stocks	\$ 256,717	\$ 75,770
- Fund beneficiary certificates	46,394	529,819
	303,111	605,589
Non-current		
- Private equity funds	26,100	<u>17,100</u>
	\$ 329,211	\$ 622,689

VIII. Financial assets measured at fair value through other comprehensive income

	December 31, 2021	December 31, 2020
Investment in equity instruments		
Domestic listed stocks		
- Current	\$ 23,126	\$ 21,231
- Non-current	525,553	398,003
	\$ 548,679	\$ 419,234

The Company invested in domestic and foreign common stock pursuant to its medium-term and long-term strategies for the purpose of making a profit. The management elected to designate these investments to be measured at fair value through other comprehensive income as they believed that recognizing short-term fluctuations in these investments' fair value in profit or loss would not be consistent with the aforementioned strategy of holding these investments for long-term purposes.

Details of financial instruments pledged at fair value through other comprehensive income are provided in XXVII.

IX. Financial Assets at Amortized Cost

	December 31, 2021	December 31, 2020
Restricted bank deposits	\$ 117,446	\$ 63,364
Restricted bank term deposits	21,446	199,360
Restricted bills with repurchase agreement	10,010	30,017
	<u>\$ 148,902</u>	\$ 292,741

The above restricted financial assets are held by the Company in accordance with the Management, Utilization, and Taxation of Repatriated Offshore Funds Act, and their use is subject to the restrictions of the Management, Utilization, and Taxation of Repatriated Offshore Funds Act.

The interest rate intervals for term deposits and repurchase agreement as of the balance sheet dates are as follows:

	December 31, 2021	December 31, 2020
Restricted bank term deposits	$0.18\% \sim 0.25\%$	0.35%
Restricted bills with repurchase		
agreement	0.19%	$0.63\% \sim 0.75\%$

X. Notes Receivable and Accounts Receivable

	December 31, 2021	December 31, 2020
Notes receivable	<u>\$ 34,536</u>	\$ 7,500
Accounts receivable		
Measured at amortized cost		
Total carrying amount	\$ 245,777	\$ 398,542
Less: Allowance losses	(9,086)	(9,086)
	\$ 236,691	\$ 389,456

Accounts receivable

The credit policy of the Company is mainly contract-based, and the notes receivable and accounts receivable are not interest-bearing. To minimize credit risk, the management of the Company has delegated a team responsible for determining credit limits, credit approvals and other monitoring procedures to ensure that follow-up action is taken to recover overdue debts. In addition, the Company reviews the recoverable amount of each individual account receivable on the balance sheet date to ensure that adequate allowance is made for possible irrecoverable amounts. As such, the Company's management concludes that the credit risk has been significantly reduced.

The impairment assessment of the Company's accounts receivable is based on individual assessment, aging analysis, historical experience and analysis of customers' current financial position to estimate the amount of irrecoverable receivables. Some of the overdue receivables are under legal proceedings in accordance with the written agreements.

In determining the recoverability of accounts receivable, the Company considers the change in the quality of credit from the time the receivables are originally granted to the time they are presented on the balance sheet. An appropriate allowance for loss is recognized when the receivables are assessed to be irrecoverable beyond the credit period.

The Company writes off accounts receivable when there is information indicating that the debtor is experiencing severe financial difficulty and there is no realistic prospect of recovery of the receivables. For accounts receivable that have been written off, the Company continues to engage in enforcement activity to attempt to recover the receivables due. Where recoveries are made, they are recognized in profit or loss.

Aging analysis of notes receivable of the Company is as follows:

	December 31, 2021	December 31, 2020
Not overdue	\$ 34,536	\$ 7,500

Aging analysis of accounts receivable of the Company is as follows:

	December 31, 2021	December 31, 2020
Not overdue	\$ 205,591	\$ 360,417
Less than 180 days	7,340	18,605
181~360 days	14,148	8,460
More than 361 days	18,698	11,060
Total	<u>\$ 245,777</u>	<u>\$ 398,542</u>

Loss allowance for accounts receivable did not change for the year ended December 31, 2021 and 2020.

XI. <u>Inventories (for construction business)</u>

	December 31, 2021	December 31, 2020
Xinzhi Section, Xinzhuang District	<u>\$ 465,926</u>	<u>\$ 465,926</u>

The Company acquired the land sitting at the northern part of the industrial zone in Xinzhuang District in July 2017. The purpose of holding such land is to construct commercial buildings for sale. The land is also pledged to financial institutions for loans. Please refer to Notes XV and XXVII.

XII. Investments accounted for using equity method

111 / (suments accounted for using equity me	tilou	
		December 31, 2021	December 31, 2020
Inve	estments in subsidiaries	<u>\$ 4,018,205</u>	\$ 3,839,350
(I)	Investments on Subsidiaries		
		December 31, 2021	December 31, 2020
	Golden Canyon Limited	\$ 1,447,815	\$ 1,446,600
	Silver Shadow Holding Limited	1,779,332	1,812,134
	Chien Kuo Building Co., Ltd.	110,093	100,855
	Shun Long International Electrical Engineering Co., Ltd.	82,825	79,430
	Golden Canyon Venture Capital Investment Co., Ltd.	398,353	400,331
	Golden Canyon II Venture Capital Investment Co., Ltd.	199,787	<u>-</u>
		<u>\$4,018,205</u>	\$ 3,839,350

The percentage of ownership and voting rights of the above-mentioned investee companies on the balance sheet date are as follows:

	December 31, 2021	December 31, 2020
Golden Canyon Limited	100%	100%
Silver Shadow Holding Limited	100%	100%
Chien Kuo Building Co., Ltd.	100%	100%
Shun Long International Electrical Engineering Co., Ltd.	100%	100%
Golden Canyon Venture Capital Investment Co., Ltd.	100%	100%
Golden Canyon II Venture Capital Investment Co., Ltd.	100%	-

The recognition of shares of profits and shares of other comprehensive income from subsidiaries accounted for using the equity method in 2021 and 2020 was based on the financial statements audited by certified public accountants of subsidiaries for the same periods

(II) Investments in associates

Associates not individually significant

	2021	2020
Shares attributable to the Company		
Net income (loss) from continuing operations	<u>\$</u>	(<u>\$ 426</u>)
Total comprehensive income	<u>\$</u>	(<u>\$ 426</u>)

The remaining equity of WeBIM Services was disposed of on August 17, 2020 with a gain on disposal of NT\$3,510 thousand recognized

XIII. Lease Agreement

(I) Right-of-use assets

	December 31, 2021	December 31, 2020
Carrying amount of right-of-use assets		
Buildings	\$ 18,840	\$ 23,543
Transportation equipment	3,283	1,506
	\$ 22,123	\$ 25,049

		2021	2020
	Additions to right-of-use assets	<u>\$ 9,877</u>	<u>\$ 13,318</u>
	Depreciation expense of right- of-use assets		
	Buildings	\$ 10,992	\$ 9,120
	Transportation equipment	1,812	1,947
		<u>\$ 12,804</u>	<u>\$ 11,067</u>
(II)	Lease liabilities		
		December 31, 2021	December 31, 2020
	Carrying amount of lease liabilities		
	Current (listed as other current liabilities)	<u>\$ 13,140</u>	<u>\$ 9,408</u>
	Non-current (listed as other non-current liabilities)	<u>\$ 9,339</u>	<u>\$ 15,955</u>
	The discount rate intervals of the lease	liabilities are as follows:	
		2021	2020
	Buildings	1.65%	1.65%
	Transportation equipment	3.00%	3.00%
(III)	Other lease information		
		2021	2020
	Short-term lease expense	<u>\$ 9,695</u>	<u>\$ 5,480</u>
	Total cash outflow on lease	<u>\$ 22,457</u>	<u>\$ 16,414</u>

XIV. <u>Investment Property</u>

	2021	2020
Cost		
Balance - beginning of year	\$ 120,050	\$ 182,312
Disposal	(24,479)	(<u>62,262</u>)
Balance - end of year	<u>\$ 95,571</u>	<u>\$ 120,050</u>
Accumulated depreciation and impairment		
Balance - beginning of year	\$ 22,289	\$ 31,805
Depreciation expense	959	1,038
Impairment loss	-	2,252
Disposal	(5,321)	(12,806)
Balance - end of year	<u>\$ 17,927</u>	<u>\$ 22,289</u>
Net amount - end of year	<u>\$ 77,644</u>	<u>\$ 97,761</u>
Fair Value	<u>\$ 97,775</u>	<u>\$ 118,405</u>

Depreciation expenses of investment property are provided using the straight-line method over 6 to 50 years of useful lives.

The fair value of investment property is calculated by reference to the latest transaction price in the neighborhood.

For the amount of investment property pledged by the Company as collateral against its secured borrowings, please refer to Note XXVII.

XV. Loans

(I) Short-term loans

	December 31, 2021	December 31, 2020
Unsecured loans		
Credit line loans	<u>\$ 200,000</u>	<u>\$ -</u>
Annual interest rate (%) (Effective interest rate)	0.94%~0.99%	_

(II) Long-term loans

	December 31, 2021	December 31, 2020
Secured loans (Note XXVII)		
Bank loans (1)	\$ 350,000	\$ 350,000
Less: Current portion	(_350,000)	
Subtotal		\$350,000
Unsecured loans		
Long-term commercial paper payables (2)	150,000	600,000
Less: Discount on long-term commercial papers payable	(138)	(858)
	149,862	599,142
Less: Current portion	(<u>149,862</u>)	(449,292)
Subtotal	<u>-</u> _	149,850
Long-term loans	<u>\$ -</u>	<u>\$499,850</u>
Annual interest rate (%) (Effective interest rate)	1.35%~1.36%	1.35%~1.68%

- 1. To obtain land held for construction (classified as Inventories (for construction business)), the Company entered into the medium and long-term loan contract with the bank in June 2017. The maturity date is July 12, 2022. Interest is being paid monthly, and the principal should be repaid in full upon maturity. The land is pledged as collateral.
- 2. The long-term commercial papers issued by the Company are issued cyclically according to the contract. Since the original contract period is more than 12 months and the Company intends to continue the long-term refinancing, it is classified as long-term commercial paper.

The long-term commercial papers payable that have not matured on the balance sheet date are as follows:

December 31, 2021

					Effective	
Guarantor/Accepting	Nominal	Discour	nted	Carrying	Interest Rate	
Institution	Amount	Amou	ınt	Amount	Interval	Collateral
Mega International Commercial Bank	\$ 150,000	(\$	138)	<u>\$ 149,862</u>	1.36%	None

December 31, 2020

Guarantor/Accepting Institution	Nominal Amount	2.00	ounted	Carrying Amount	Effective Interest Rate Interval	Collateral
Shanghai Commercial and Savings Bank	\$ 300,000	(\$	466)	\$ 299,534	1.65%	None
Entie Commercial Bank	150,000	(242)	149,758	1.68%	None
Mega International Commercial Bank	150,000	(<u>150</u>)	149,850	1.36%	None
	<u>\$ 600,000</u>	(<u>\$</u>	<u>858</u>)	\$ 599,142		

XVI. Accounts payable

Accounts payable include construction retainage payable for construction contracts. Construction retainage payable is not interest-bearing, and will be paid at the end of the retention period of each construction contract. The aforesaid retention period, usually more than one year, is the normal business cycle of the Company.

XVII. Post-retirement Benefit Plans

(I) Defined Contribution Plan

The pension system applicable to the Company under the "Labor Pension Act" is a defined contribution plan under government administration, to which the Company contributes 6% of employees' monthly salary and wages to their personal accounts at the Bureau of Labor Insurance.

(II) Defined Benefit Plans

The Company's pension system under the "Labor Standards Act" is a defined benefit pension plan managed by the government. Pension payment to an employee is calculated based on her/his number of service years and average salary/wage of the last 6 months prior to approved retirement. The Company contributes monthly an amount equal to 2% of the employees' monthly salaries and wages to a retirement fund that is deposited with Bank of Taiwan under the name of The Supervisory Committee of Workers' Retirement Fund. Before the end of year, if the balance at the retirement fund is not sufficient to pay employees who will meet the retirement criteria next year, a lump sum deposit for the shortfall should be made before the end of March of the following year. The retirement fund is managed by the Bureau of Labor Funds, Ministry of Labor, and the Company does not have rights to influence its investment management strategy.

The funds for defined benefit plans included in the balance sheets are as follows:

	December 31, 2021	December 31, 2020
Present value of defined benefit obligations	\$ 33,358	\$ 38,752
Fair value of plan assets	(<u>33,101</u>)	(<u>35,806</u>)
Net defined benefit liabilities (listed as other non-current liabilities)	<u>\$ 257</u>	<u>\$ 2,946</u>

Changes in net defined benefit liabilities are as follows:

	Present value of defined benefit obligations	Fair Value of plan assets	Net defined benefit liabilities
January 1, 2020	\$ 36,027	(\$ 33,681)	\$ 2,346
Service costs			
Current service cost	333	-	333
Interest expense (income)	250	(236)	<u>14</u>
Recognized in profit and loss	583	(236)	347
Remeasurement			
Return on plan assets (excluding amounts that are included in net interest)	-	(1,206)	(1,206)
Actuarial loss - Experience adjustments	852	-	852
Actuarial gain - Change in demographic and financial assumptions	<u>\$ 1,290</u>	<u>\$</u> _	<u>\$ 1,290</u>
Recognized in other comprehensive income	2,142	(1,206)	936
Contribution from employer	_	(683)	(683)
December 31, 2020	38,752	(<u>35,806</u>)	2,946
Service costs			
Current service cost	303	-	303
Interest expense (income)	115	(107)	8
Recognized in profit and loss	418	(107)	311
Remeasurement			
Return on plan assets (excluding amounts that are included in net interest)	-	(517)	(517)
Actuarial loss - Experience adjustments	(875)	-	(875)
Actuarial gain - Change in demographic and financial assumptions	(926)	-	(926_)
Recognized in other comprehensive income	(1,801)	(517)	(2,318)
Contribution from employer	-	(682)	(682)
Benefits paid	(4,011)	4,011	
December 31, 2021	<u>\$ 33,358</u>	(<u>\$ 33,101</u>)	<u>\$ 257</u>

The amounts recognized in profit or loss for the defined benefit plans are summarized by function as follows:

	2021	2020
By function		
Operating costs	\$ 298	\$ 202
Operating expenses	13	145
	<u>\$ 311</u>	<u>\$ 347</u>

The Company has the following risks owing to the implementation of the pension system under the "Labor Standards Act":

- 1. Investment risk: The pension funds are invested in local and foreign equity and debt securities, bank deposits, etc. The investment is conducted at the discretion of the Bureau of Labor Funds, Ministry of Labor, or through its designated agencies. However, the rate of return on plan assets shall not be less than the average interest rate on a two year time deposit published by the local banks.
- 2. Interest rate risk: A decrease in the government bond interest rate will increase the present value of the defined benefit obligation. However, the return on the debt investments of the plan assets will also increase. Those two will partially offset each other.
- 3. Payroll risk: The present value of the defined benefit obligation is calculated by reference to the future salary of plan participants. As such, an increase in the salary of the plan participants will raise the present value of the defined benefit obligation.

The present value of the Company's defined benefit obligations is calculated by certified actuaries and the major assumptions on the measurement date are as follows:

	December 31, 2021	December 31, 2020
Discount rate	0.67%	0.30%
Expected growth rate of salary	2.00%	2.00%

If reasonable changes occur in major actuarial assumptions respectively with other assumptions unchanged, the present value of defined benefit obligations will increase (decrease) as follows:

	December 31, 2021	December 31, 2020
Discount rate		
Increase by 0.25%	(<u>\$ 648</u>)	(<u>\$ 813</u>)
Decrease by 0.25%	<u>\$ 667</u>	<u>\$ 838</u>
Expected growth rate of salary		
Increase by 0.25%	<u>\$ 656</u>	<u>\$ 822</u>
Decrease by 0.25%	(<u>\$ 641</u>)	(<u>\$ 802</u>)

As actuarial assumptions may be related to one another, the likelihood of fluctuation in a single assumption is not high. Therefore, the aforementioned sensitivity analysis may not reflect the actual fluctuations of the present value of defined benefit obligations.

	December 31, 2021	December 31, 2020
Expected contribution amounts within 1 year	<u>\$ 621</u>	<u>\$ 680</u>
Average maturity period of defined benefit obligations	7 years	8 years

XVIII. Equity

(I) Capital

Common stock

	December 31, 2021	December 31, 2020
Number of authorized shares (in 1,000 shares)	500,000	500,000
Authorized capital	\$ 5,000,000	<u>\$ 5,000,000</u>
Number of issued and paid shares (in 1,000 shares)	<u>257,440</u>	<u>257,440</u>
Issued capital	<u>\$ 2,574,401</u>	<u>\$ 2,574,401</u>

The par value of common share issued is NT\$10 per share. Each share is entitled to the right to vote and receive dividends.

To maintain the Company's credit and shareholder equity, the Board resolved on March 27, 2020 to repurchase the treasury stock and set the record date for capital reduction on August 14, 2020. The paid-in capital is 257,440 thousand shares after the retirement of 10,000 thousand shares of treasury stock.

(II) Additional paid-in capital

	December 31, 2021	December 31, 2020
May be used to offset deficits, appropriated as cash dividends or transferred to capital (1)		
Stock issuance premium	\$ 190,053	\$ 190,053
Treasury stock transactions	13,528	13,528
Difference between prices of shares acquired from subsidiaries and book value	993	993
May only be used to offset deficits		
Adjustment in additional paid-in capital of subsidiaries using equity method	73	73
May not be used for any purpose		
Employee stock options	205	<u>205</u>
	<u>\$ 204,852</u>	<u>\$ 204,852</u>

(1) This type of additional paid-in capital may be used to offset deficits, if any, or to distribute cash dividends or to transfer to capital, but the transfer is up to a certain ratio of paid-in capital every year.

(III) Retained earnings and dividend policy

According to the earnings appropriation policy set forth in the Articles of Incorporation of the Company, the annual net income, if any, should be used to pay off all the taxes and duties, as well as to compensate prior years' deficits. The remaining amount, if any, should be appropriated in the following order:

- 1. Provide legal reserve pursuant to laws and regulations.
- 2. Provide (or reverse) special reserves pursuant to laws and regulations or for operating necessities.
- 3. The remaining balance, along with unappropriated earnings of prior years, shall be proposed by the Board of Directors for earnings distribution, which shall then be resolved by the shareholders' meeting.

For the appropriation policy regarding compensation to employees and remuneration to directors as set forth in the Company's Articles of Incorporation, please refer to Note XX (VI).

The Company's dividend policy takes into account the environment and growth of the industry, long-term financial plans and optimization of shareholders' equity. Cash dividends to be appropriated in a year shall not be less than 10% of the total dividends to be appropriated for the year.

The Company appropriates and reverses special reserves in accordance with the regulations in Jin-Guan-Zheng-Fa's Letter No. 1010012865 from the FSC and "Q&A on the Applicability of the Appropriation of Special Reserve after the Adoption of the International Financial Reporting Standards (IFRSs)." If other shareholders' equity deductions are reversed afterward, the reversal may be applicable for the appropriation of earnings.

The Company shall set aside a legal reserve until it equals the Company's paid-in capital. Such legal reserve may be used to offset deficits. If the Company has no deficit and the legal reserve has exceeded 25% of the Company's paid-in capital, the excess may be distributed in cash.

The Company held the regular shareholders' meeting on July 22, 2021, and June 23, 2020, and respectively resolved the 2020 and 2019 earnings distribution proposals as follows:

	Proposal of Earnings Appropriation		Dividends per Share (NT\$)	
	2020	2019	2020	2019
Legal reserve	\$ 37,308	\$ 18,910		
Appropriation (reversal) of special reserve	34,854	(18,090)		
Cash dividends	205,952	133,720	\$ 0.80	\$ 0.50

The appropriation of earnings and dividends per share for 2021 proposed by the Board of Directors on March 24, 2022 are as follows:

	Proposal of Earnings Appropriation	Dividends per Share (NT\$)	
Legal reserve	\$ 42,086		
Reversal of special reserve	(34,566)		
Cash dividends	257,440	\$ 1.0	

The distribution of earnings for 2021 is subject to the resolution of the Stockholders' meeting to be held on June 21, 2022.

(IV) Treasury stock

Accounting subject	Repurchase for Cancellation (In 1,000 Shares)
Number of shares as of January 1, 2020	-
Increase for the year	10,000
Cancellation for the year	(10,000)
Number of shares as of December 31, 2020	-

Treasury stocks held by the Company may not be pledged nor assigned rights such as dividend appropriation and voting rights in accordance with the Securities and Exchange Act.

XIX. Revenue

(I) Revenue from contracts with customers

	2021	2020
Revenue from construction		
contracts	<u>\$ 5,318,630</u>	\$6,753,748

The real estate construction contracts of the construction department specify the adjustment for price index fluctuations, performance bonus and penalties for delay, and the Company estimates the most possible amount for transaction price by reference to the past contracts of similar conditions and scale.

(II) Contract balance

	December 31, 2021	December 31, 2020
Accounts receivable (Note X)	<u>\$ 236,691</u>	<u>\$ 389,456</u>
Contract assets		
Real estate construction	\$ 783,730	\$ 819,682
Construction retainage receivable	839,879	768,203
Less: Allowance losses	(1,514)	(1,514)
	<u>\$ 1,622,095</u>	<u>\$ 1,586,371</u>
Contract liability		
Real estate construction	<u>\$ 287,695</u>	<u>\$ 86,448</u>

(III) Contracts with customers that have not been fully completed

The aggregate amount of the amortized transaction price of which the performance obligations have not been satisfied and the anticipated years to recognize the revenue for the construction contracts signed by the Company as of December 31, 2021 are as follows:

Anticipated years to recognize	
revenue	December 31, 2021
2022~2027	<u>\$15,357,210</u>

XX. Net income

Net income for the current year comprises the following items:

(I) Other income

	2021	2020
Dividend income	\$ 38,807	\$ 22,755
Revenue from manpower support	16,800	18,000
Interest income	4,435	1,197
Others	6,037	2,930
	\$ 66,079	<u>\$ 44,882</u>

(II) Other gains and losses

(II)	Other gains and losses		
	<u>-</u>	2021	2020
	Loss on foreign currency		
	exchange, net	(\$ 2,532)	(\$ 30,663)
	Gain on valuation of financial assets at fair value through		
	profit or loss	17,223	14,617
	Gain on disposal of associates	,	,
	accounted for using equity		
	method	-	3,510
	Litigation compensation loss	-	(2,394)
	Impairment loss on investment properties	-	(2,252)
	Loss on disposal of investment		
	properties, net	62	(1,838)
	Others	$(\underline{6,555})$	$(\underline{}6,503)$
		<u>\$ 8,198</u>	(\$ 25,523)
(III)	Finance costs		
` /		2021	2020
	Interest expenses		
	Interest on bank loans	\$ 8,630	\$ 10,565
	Lease liabilities	<u>459</u>	516
		\$ 9,089	<u>\$ 11,081</u>
(IV)	Depreciation and amortization expenses		
(- ')	z -protounen une unernzunen enpenses	2021	2020
	Property, Plant, and Equipment	\$ 5,845	\$ 5,217
	Right-of-use assets	12,804	11,067
	Investment Property	959	1,038
	Intangible assets	<u>295</u>	1,011
		<u>\$ 19,903</u>	<u>\$ 18,333</u>
	Depreciation expenses by		
	function		
	Operating costs	\$ 2,281	\$ 1,649
	Operating expenses	16,368	14,635
	Other gains and losses	959	1,038
		<u>\$ 19,608</u>	<u>\$ 17,322</u>
	Amortization expenses by		
	function		
	Operating costs	\$ 3	\$ -
	Operating expenses	<u> 292</u>	1,011
		<u>\$ 295</u>	<u>\$ 1,011</u>
	240		

(V) Employee benefits expenses

	2021	2020
Short-term employee benefits	\$ 496,097	\$ 445,513
Post-employment benefits		
Defined Contribution Plan	17,604	16,177
Defined benefit plans (Note XVII)	311	347
Termination benefits	1,939	1,329
Total employee benefits expenses	<u>\$ 515,951</u>	<u>\$ 463,366</u>
By function		
Operating costs	\$ 272,507	\$ 245,749
Operating expenses	243,444	217,617
	<u>\$ 515,951</u>	<u>\$ 463,366</u>

(VI) Remuneration for employees and directors

According to the Articles of Incorporation, the Company appropriates 0.1% to 3% of its income before tax, remuneration for employees and directors as employee remuneration, and no more than 3% of such income as directors' remuneration. Remuneration to employees and remuneration to directors for 2021 and 2020 were resolved by the Board of Directors on March 24, 2022 and March 25, 2021 respectively as follows:

	20)21	2020			
	Cash	Percentage (%)	Cash	Percentage (%)		
Employee remuneration	\$ 15,563	3%	\$ 13,686	3%		
Director remuneration	<u>15,563</u>	3%	13,686	3%		
	<u>\$ 31,126</u>		<u>\$ 27,372</u>			

If there is a change in the amounts after the annual financial statements are approved for issue, the differences shall be treated as a change in the accounting estimate in the following year.

Information about remuneration to employees and remuneration to directors approved by the Board of Directors is available at the Market Observation Post System website of Taiwan Stock Exchange.

XXI. <u>Income Tax</u>

(I) Major components of income tax expenses recognized in profit or loss are as follows:

major components of meome tax expe	2021	2020	
Current-period income tax			
Income tax expenses recognized in the current period	\$ 52,840	\$ 40,522	
Additional tax on unappropriated earnings	4,323	2,728	
Adjustments for previous years	(3,197)	(1,156)	
Tax levied separately by the Repatriated Offshore Funds Act	- 53,966	<u>77,550</u> _119,644	
Deferred income tax			
Income tax expenses recognized in the current period Income tax expenses recognized	<u> 28,555</u>	(<u>64,691</u>)	
in profit or loss	<u>\$ 82,521</u>	<u>\$ 54,953</u>	
Reconciliation for accounting income a	and income tax expenses is 2021	s as follows:	
Income before income tax	<u>\$ 487,671</u>	<u>\$ 428,858</u>	
Income tax expenses calculated based on income before income tax and the statutory tax rate	\$ 97,534	\$ 85,772	
Effects on the deferred income tax of subsidiaries' earnings	-	(93,618)	
Permanent difference	80	221	
Exemptions	(18,256)	(12,631)	
Additional tax on unappropriated earnings	4,323	2,728	
Adjustments on income tax expenses of prior years	(3,197)	(1,156)	
Realized loss from domestic investment using equity method	-	(3,913)	
Tax levied separately by the Repatriated Offshore Funds Act	-	77,550	
Others	2,037	_	
Income tax expenses recognized in profit or loss	<u>\$ 82,521</u>	<u>\$ 54,953</u>	

(II) Income tax recognized in other comprehensive income

	2021	2020
<u>Deferred income tax</u>		
- Translation of foreign operations	(\$ 5,479)	\$ 10,465
- Remeasurement of defined benefit plans	(463_)	187
Income tax recognized in other comprehensive income	(\$ 5,942)	<u>\$ 10,652</u>

(III) Deferred Income Tax Assets and Liabilities

Changes in deferred income tax assets and liabilities are as follows:

<u>2021</u>

		alance - inning of year		cognized profit and loss	in comp	Recognized in other comprehensiv e income		ance - end of year
Deferred tax assets								
Warranty Cost	\$	5,227	\$	867	\$	-	\$	6,094
Construction proceeds temporarily estimated		17,752	(2,961)		_		14,791
Unrealized construction loss		3,244	(793)		-		2,451
Defined benefit pension plan		589	(1)	(463)		125
Impairment loss		896	(896)		-		-
Unrealized exchange losses		1,428	(1,300)		-		128
Expected credit losses		480		<u>-</u>		<u> </u>		480
	\$	29,616	(<u>\$</u>	5,084)	(<u>\$</u>	463)	\$	24,069
Deferred tax liabilities								
Gains or losses from investment accounted for using equity method	\$	440,239	\$	23,471	\$	_	\$	463,710
Exchange differences on translation of foreign operations		5,362		-		5,479		10,841
Reserve for land value increment tax		10,814		-		-		10,814
Others		915		<u> </u>		<u> </u>		915
	<u>\$</u>	<u>457,330</u>	<u>\$</u>	23,471	<u>\$</u>	5,479	<u>\$</u>	486,280

2020

		alance - inning of year		cognized orofit and loss	in	cognized n other prehensiv income		ance - end
Deferred tax assets								
Warranty Cost	\$	4,533	\$	694	\$	-	\$	5,227
Construction proceeds temporarily estimated		5,084		12,668		-		17,752
Unrealized construction loss		2,287		957		-		3,244
Defined benefit pension plan		469	(67)		187		589
Impairment loss		2,679	(1,783)		-		896
Unrealized exchange losses		2		1,426		-		1,428
Expected credit losses		480		<u>-</u>				480
	<u>\$</u>	15,534	\$	13,895	\$	187	<u>\$</u>	29,616
Deferred tax liabilities								
Gains or losses from investment accounted for using equity method	\$	491,035	(\$	50,796)	\$	-	\$	440,239
Exchange differences on translation of foreign operations		15,827		-	(10,465)		5,362
Reserve for land value increment tax		10,814		-		-		10,814
Others		915		<u>-</u>		<u> </u>		915
	<u>\$</u>	<u>518,591</u>	(<u>\$</u>	50,796)	(<u>\$</u>	10,465)	\$	<u>457,330</u>

(IV) Income tax approval status

The tax authorities have approved the profit-seeking enterprise income tax returns of the Company through 2019.

XXII. Earnings Per Share

		Unit: NT\$
	2021	2020
Basic earnings per share	<u>\$ 1.57</u>	<u>\$ 1.43</u>
Diluted earnings per share	<u>\$ 1.57</u>	<u>\$ 1.43</u>

Net income and the weighted average number of shares of common stocks used for calculation of earnings per share are as follows:

	2021	2020
Net income	<u>\$ 405,150</u>	\$ 373,905

Shares

		Unit: In thousand shares
	2021	2020
Weighted average number of shares of common stock used for the calculation of basic earnings per share	257,440	260,603
Effect of potentially dilutive shares of common stocks:		
Employee remuneration	1,321	<u>1,296</u>
Weighted average number of shares of common stock used for the calculation of diluted earnings per		
share	<u>258,761</u>	<u> 261,899</u>

If the Company may choose between stocks or cash for distribution for employee remuneration, it assumes stocks would be distributed in the calculation of diluted EPS. The potential shares of common stock with dilutive effect shall be incorporated in the weighted average number of shares outstanding when calculating the diluted EPS. Such dilutive effect of potential shares of common stock is still included in the calculation of diluted earnings per share before the shareholders' meeting in the following year resolves the number of shares to be distributed to employees.

XXIII. <u>Information on Cash Flows of Investment Activities of Non-cash Transactions</u>

By the end of 2021 and 2020, financial assets measured at fair value through profit and loss that the Company purchased and disposed of for NT\$78,551 thousand and NT\$7,884 thousand that the Company purchased and disposed of are recognized as other payables and other receivables, respectively, at the year-end due to settlement-date lag.

XXIV. Capital Risk Management

The objective of the Company's capital management is to ensure that the Company can continue as a going concern, that an optimal capital structure is maintained to lower the cost of capital, and that returns are provided to shareholders. To maintain or adjust the capital structure, the Company may adjust dividends paid to shareholders, refund capital to shareholders or issue new shares to lower its debts.

XXV. Financial Instruments

(I) Fair value of financial instruments that are not measured at fair value

Please refer to the information stated in the balance sheets. The management of the Company believes that the carrying amounts of financial assets and financial liabilities not measured at fair value approximate their fair values, such that their carrying amounts recognized in the balance sheets are used as a reasonable basis for estimating their fair values.

- (II) Fair value of financial instruments measured at fair value on a recurring basis
 - 1. Fair value level

December 31, 2021

Level 1	Level 2	Level 3	Total
\$ 256,717	\$ -	\$ -	\$ 256,717
46,394	-	-	46,394
_	-	26,100	26,100
<u>\$ 303,111</u>	<u>\$ -</u>	<u>\$ 26,100</u>	<u>\$ 329,211</u>
<u>\$ 548,679</u>	<u>\$ -</u>	<u>\$ -</u>	<u>\$ 548,679</u>
Level 1	Level 2	Level 3	Total
\$ 75,770	\$ -	\$ -	\$ 75,770
529,819	-	-	529,819
_	-	<u>17,100</u>	17,100
<u>\$ 605,589</u>	<u>\$</u>	<u>\$ 17,100</u>	<u>\$ 622,689</u>
	\$ 256,717 46,394 \$ 303,111 \$ 548,679 Level 1 \$ 75,770 529,819	\$ 256,717 \$ - 46,394 - \$ 303,111 \$ - \$ 548,679 \$ - Level 1 Level 2 \$ 75,770 \$ - 529,819	\$ 256,717 \$ - \$ - 46,394 26,100 \$ 303,111 \$ - \$ 26,100 \$ 548,679 \$ - \$ - Level 1 Level 2 Level 3 \$ 75,770 \$ - \$ - 529,819 17,100

There was no transfer between Level 1 and Level 2 fair value measurement for 2021 and 2020.

2. Valuation techniques and inputs applied to Level 3 fair value measurement

The fair value of private equity funds is estimated based on the valuation report provided by the fund company.

The unobservable inputs applied by the Company were a 10% discount for lack of liquidity and a 10% discount for minority interest on December 31, 2021 and December 31, 2020. When other inputs are held constant, a 1% discount would decrease the fair value by NT\$2,070 thousand and NT\$1,080 thousand, respectively.

(III) Types of financial instruments

	December 31, 2021	December 31, 2020
Financial assets		
Measured at fair value through profit or loss		
Mandatorily measured at fair value through profit or loss	\$ 329,211	\$ 622,689
Financial assets at amortized cost (Note 1)	1,043,482	1,070,049
Financial assets measured at fair value through other comprehensive income		
Investment in equity instruments	548,679	419,234
Financial liabilities		
Measured at amortized cost (Note 2)	2,703,398	3,125,565

Note 1: The balance includes financial assets measured at amortized cost, which comprise cash, restricted bank deposits, time deposit and repurchase notes, note receivables, accounts receivable and other receivables.

Note 2 The balance includes financial liabilities at amortized cost, which comprise accounts payable, other payables, and short-term and long-term loans.

(IV) Financial risk management objectives and policies

The daily operations of the Company are subject to a number of financial risks, including market risk (including foreign exchange rate risk, interest rate risk and other price risks), credit risk and liquidity risk. The overall financial risk management policy of the Company focuses on the uncertainties in the financial market to reduce the potentially adverse effects on the financial position and performance of the Company.

Financial risk management of the Company is carried out by its finance department based on the policies approved by the Board of Directors. Through cooperation with the Company's operating units, the finance department is responsible for identifying, evaluating and hedging financial risks. The Board of Directors has established written principles with respect to the overall risk management, and there are policies in writing for specified scope and matters, such as foreign exchange rate risk, interest rate risk, other price risks, credit risk, utilization of derivatives and non-derivatives and investment of remaining liquidity.

1. Market risk

(1) Foreign exchange rate risk

The Company has repatriated its offshore funds with the applicable Repatriated Offshore Funds Act; therefore, the Company is exposed to the risk of fluctuation in the exchange rate.

Please see Note XXIX for details on carrying amounts of significant monetary assets denominated in foreign currencies on the balance sheet dates.

Sensitivity analysis

The Company is exposed mainly to USD fluctuations.

The following table details the Company's sensitivity to a 1% increase or decrease in New Taiwan Dollars against the relevant foreign currencies. The rate of 1% is the sensitivity rate used when reporting foreign currency risk internally to the key management, and represents the management's assessment of the reasonably possible range of changes in foreign exchange rates The sensitivity analysis includes only outstanding monetary items denominated in foreign currencies and is used to adjust the translation at the end of the period to a 1% change in the exchange rate. The positive figure in the table below shows the increase in income before tax when the currency appreciates by 1% against NTD.

	Effect on Profit or Loss					
	2	021		2	2020	
USD	\$	216		\$	2,004	

(2) Interest rate risk

The interest rate risk of the Company is mainly from loans. Loans held at floating interest rates expose the Company to the cash flow interest rate risk. Part of such risk is offset by financial assets held at floating rates Loans made at fixed interest rates expose the Company to the fair value interest rate risk. The policy of the Company is to dynamically adjust the proportion of instruments of fixed interest rates and those of floating interest rates based on the overall trend of interest rates.

The carrying amounts of financial assets and financial liabilities of the Company with exposure to interest rate on the balance sheet dates are as follows:

	December 31, 2021	December 31, 2020
With fair value interest rate risk		
- Financial assets	\$ 31,456	\$ 229,377
- Financial liabilities	223,662	474,655
With cash flow interest rate risk		
- Financial assets	738,022	389,989
- Financial liabilities	499,862	499,850

Sensitivity analysis

The sensitivity analysis below is prepared based on the risk exposure of derivative and non-derivative instruments to the interest rates at the balance sheet date.

If interest rate increases/decreases by 100 basis points, other variables held constant, the Company's income before tax will increase/decrease by \$2,382 thousand and \$1,099 thousand for 2021 and 2020, respectively.

(3) Other price risks

Investments in beneficiary certificates and domestic listed equity instruments expose the Company to the equity price risk. The Company diversifies its investment portfolio to manage the price risk of investments in equity instruments.

Sensitivity analysis

The sensitivity analysis below is based on the exposure to equity price risk at the balance sheet date.

If the price increased/decreased by 10%, income before tax in 2021 and 2020 would have increased/decreased by NT\$32,921 thousand and NT\$62,269 thousand due to a change in the fair value of financial assets at fair value through profit or loss.

If the price increased/decreased by 10%, other comprehensive income in 2021 and 2020 would have increased/decreased by NT\$54,868 thousand or NT\$41,923 thousand, respectively, due to a change in the fair value of financial assets at fair value through other comprehensive income.

2. Credit risk

Credit risk refers to the risk of financial loss of the Company arising from default by clients or counter parties of financial instruments on the contractual obligations. The policy of the Company in response to credit risk is as follows:

Customers

The Company's established internal credit policy requires that all entities within the Company manage and conduct credit analysis on every new client before stipulating the terms and conditions of payment and delivery. The internal risk control assesses clients' credit quality by taking into account their financial position, past experience, and other factors. Individual risk limits are set by the management based on internal or external ratings. The utilization of credit limits is regularly monitored.

As the group of clients of the Company is vast and they are unrelated, the concentration of credit risk is low.

3. Liquidity risk

- (1) The cash flow forecast is performed by each operating entity of the Company and compiled by the Company's finance department. The finance department monitors the forecast of circulating capital needs of the Company to ensure that the Company's funds are adequate to finance its operations.
- (2) The following tables detail the Company's non-derivative financial liabilities grouped by the maturity date. Non-derivative financial liabilities are analyzed based on the remaining period from the balance sheet date to the contractual maturity date. The contractual cash flows disclosed below, including those of interest and principals, are undiscounted.

December 31, 2021

	Less than 1 Year	1~2 Year(s)	2~5 Years
	<u> </u>	1~2 Teal(8)	
Non-interest-bearing liabilities	\$ 1,938,460	\$ 38,818	\$ 26,258
Lease liabilities	13,423	8,931	489
Fixed-rate instruments	200,000	-	-
Floating interest rate			
instruments	499,862		
	<u>\$ 2,651,745</u>	<u>\$ 47,749</u>	<u>\$ 26,747</u>
December 31, 2020			
	Less than 1 Year	1~2 Year(s)	2~5 Years
Non-interest-bearing			
liabilities	\$ 2,099,176	\$ 60,271	\$ 16,976
Lease liabilities	10,557	9,628	5,724
Fixed-rate instruments	449,292	-	-
Floating interest rate instruments	<u>-</u>	499,850	
	\$ 2,559,025	\$ 569,749	\$ 22,700

The amount of the above non-derivative financial asset and liability instruments with floating interest rates will change due to differences between the floating interest rates and the interest rates estimated as of the balance sheet date.

(3) Financing facilities

December 31, 2021	December 31, 2020
\$ 350,000	\$ 600,000
1,563,584	1,616,429
<u>\$1,913,584</u>	<u>\$ 2,216,429</u>
\$ 350,000	\$ 350,000
100,000	100,000
<u>\$ 450,000</u>	<u>\$ 450,000</u>
	\$ 350,000 1,563,584 \$ 1,913,584 \$ 350,000 100,000

XXVI. Related Party Transactions

In addition to those disclosed in other notes, material transactions between the Company and other related parties are as follows.

(I) Names and relationships of related parties

Name of Related Party	Relationship with the Company
Shun Long International Electrical Engineering Co., Ltd. (Shun Long)	Subsidiary
WeBIM Services Co., Ltd. (WeBIM Services)	Has been an affiliated company of the Company since January 22, 2019, and the remaining equity of the company has been disposed of on August 17, 2020
Chien Hwei Investment Co., Ltd. (Chien Hwei Investment)	The chairman of Chien Hwei Investment is the vice chairman of the Company.
Chien Kuo Foundation For Arts and Culture	The chairman of the foundation is the vice chairman of the Company.
Meng-chung LEE	Chairman of WeBIM Services
Tzu-chiang YANG	Director of the Company
Pang-yen YANG	Director of the Company

(II) Construction projects undertaken

Category/ Name of Related Party	No. of Contract	Total amount of contract	Construction costs recognized in the current year	Accumulated construction costs recognized	Accounts payable
<u>2021</u>					
Shun Long	101C1504	\$ 230,664	\$ 3,851	\$ 230,664	\$ -
	101C1603	77,098	214	74,496	10,472
	101C1605	264,576	1,700	264,576	-
	101C1701	119,049	14,629	116,605	12,110
	101C1702	301,054	16,431	291,397	30,964
	101C1703	559,718	26,510	536,185	56,432
	101C1707	437,989	80,195	399,299	48,786
	101C1802	426,528	226,230	373,640	59,161
	101C1803	199,532	135,305	170,140	31,745
		\$ 2,616,208	<u>\$ 505,065</u>	\$ 2,457,002	<u>\$ 249,670</u>
<u>2020</u>					
Shun Long	101C1502	\$ 419,685	\$ 15,222	\$ 419,685	\$ 44,311
	101C1504	234,813	34,716	226,814	24,522
	101C1603	77,098	2,078	74,282	7,836
	101C1605	264,576	31,816	262,876	24,704
	101C1702	299,708	177,142	274,967	78,672

Category/ Name of Related Party	No. of Contract	Total amount of contract	Construction costs recognized in the current year	Accumulated construction costs recognized	Accounts payable
	101C1703	558,431	264,545	509,675	70,669
	101C1707	420,584	266,198	319,104	60,652
	101C1701	115,510	51,568	101,976	16,379
	101C1802	426,440	141,252	147,410	38,910
	101C1803	198,302	29,869	34,834	7,525
	101C1901	3,136	1,430	3,136	-
	101C1902	294	228	294	-
	101C1903	196	130	196	-
	Other sporadic construction				
	projects	8,304	1,052	7,167	
		\$3,027,077	<u>\$1,017,246</u>	<u>\$ 2,382,416</u>	\$ 374,180

The contract price and payment terms of the construction contract between the Company and the related parties are equivalent to those of the non-related person

(III) Business transaction

Accounting subject	Category of Related Parties	2021	2020
Construction costs	Associates	<u>\$</u>	<u>\$ 1,124</u>
Other income	Subsidiary	\$ 16,874	\$ 18,000

They are the costs paid for entrusting associates to provide services such as architectural model drawing or the revenues from manpower supply to the subsidiaries, and are handled in accordance with general terms and conditions

(IV) Other related party transactions

1. Lease agreements

The Company rents the office from other related parties based on the local rental standards. The rent is paid on a monthly basis.

Accounting subject	Category of Related Parties	2021	2020
Acquisition of right-of-use assets	Other related parties	\$ 5,811	<u>\$ 12,532</u>
Accounting subject	Category of Related Parties	December 31, 2021	December 31, 2020
Lease liabilities	Other related parties	<u>\$ 11,033</u>	<u>\$ 10,088</u>

	Category of Related		
Accounting subject	Parties	2021	2020
Interest expenses	Other related parties	<u>\$ 198</u>	<u>\$ 178</u>

2. Lease agreements (operating lease)

The Company rents the office to other related parties based on the local rental standards, and a fixed lease payment is collected monthly according to the lease agreement.

	Category of Related		
Accounting subject	Parties	2021	2020
Rent income	Other related parties	\$ 1.143	\$ 1.143

3. Equity transaction

The Company sold 49% of the equity of WeBIM Services to the chairman of WeBIM Services on August 17, 2020, at a disposal price of NT\$12,250 thousand.

4. Donation

Category of Related Parties	2021	2020
Other related parties	\$ 1,800	\$ 1,800

The Company donated funds for broadcast production to related parties.

(V) Endorsements/guarantees

Endorsements/Guarantees Provided for Others

Category/ Name of Related Party	December 31, 2021	December 31, 2020
Shun Long	<u>\$ 100,000</u>	<u>\$ 100,000</u>

(VI) Remuneration to key management

	2021	2020
Short-term employee benefits	\$ 74,318	\$ 56,756
Post-employment benefits	<u>1,882</u>	1,237
	<u>\$ 76,200</u>	<u>\$ 57,993</u>

The remuneration to Directors and other key management is determined by the Remuneration Committee based on individual performance and market trends.

XXVII.Pledged Assets

The Company's assets listed below were provided as collateral against bank loans, collateral against litigations, and deposits for construction performance obligation:

	December 31, 2021	December 31, 2020
Inventories (for construction business)	\$ 463,577	\$ 463,577
Financial assets measured at FVTOCI - non-current	143,544	129,939
Investment Property	30,401	30,974
Other restricted assets (classified as other non-current assets)	21,057	13,897
	<u>\$ 658,579</u>	<u>\$ 638,387</u>

XXVIII. Significant Contingent Liabilities and Unrecognized Contract Commitments

Except for those disclosed in other notes, significant commitments and contingencies of the Company on the balance sheet date are as follows:

- (I) The construction project of the National Kaohsiung Center for the Arts (Weiwuying) (hereinafter referred to as "the Project") undertaken by the Company was completed on December 16, 2016, and the Ministry of Culture of the Republic of China (hereinafter referred to as "the Ministry") began the initial acceptance inspection on February 20, 2017. Per instructions of the Ministry during the acceptance inspection process, work completed in phases was delivered for use, while other interface projects were still undergoing construction within the same space. The Ministry even allowed public access to some facilities without turning on related equipment to maintain appropriate temperature and humidity, which resulted in unexpected damage and deficiencies to the Project. The Ministry required the Company to repair the damaged part, which caused the Project's failure to conform to the acceptance procedures within the time limit. As a result, the Ministry proposed to impose a default penalty on the Company for the delay. The Company deemed such application of law was wrong and in violation of the principles of fairness and reasonableness. Therefore, it filed a request for mediation to the Complaint Review Board for Government Procurement under the Public Construction Commission of the Executive Yuan (the "Commission") on October 9, 2018. Since no consensus was reached during the mediation of the Commission, the Company submitted a request for arbitration on August 6, 2020. According to the arbitration result on September 15, 2021, the remaining project payment and the refund of the paid default penalty due by the Ministry to the Company amounted to NT\$80,726 thousand, and the amount was booked by the Company.
- (II) Shing Tzung Development Co., Ltd (hereinafter referred to as "Shing Tzung") and its responsible person, Lu, Kuo-Feng, constructed a commercial-residential hybrid complex that has 5 floors below ground and 26 floors above ground at Land No. 537, Lingzhou Section, Kaohsiung City. Due to poor construction of diaphragm walls, buildings at Lane 187, Ziqiang 3rd Road suffered severe tilts, wall cracks and subsidence on July 20, 2014. Due to the Company's active participation in the repair work, a total of 25 house owners transferred a certain amount of their creditors' rights to the Company, by which the Company had petitioned the court for a provisional attachment against Shing Tzung and its responsible person, and a claim of NT\$25 million plus the statutory delay interest accrued thereon from them. In 2018, the court held an initial judgment that Shing Tzung had also paid related expenses for such an

incident and thus agreed to the contention of Shing Tzung that the expenses already paid by Shing Tzung should offset the credit rights to which the Company might be entitled. Therefore, the plaintiff's case was rejected. Based on the court judgment, the Company has recognized as a loss the total amount of NT\$25 million that was previously recognized as "payment on behalf of another party."

In addition, Shing Tzung claimed that it had suffered loss from the incident and should have demanded compensation from the subcontractor responsible for constructing the diaphragm wall. However, Shing Tzung turned to the Company for compensation for the incident because the subcontractor had insufficient capital. The Company also had suffered loss from the incident and, consequently, filed a claim against Shing Tzung for compensation (including expenses incurred by the Company's participation in the repair work) and demanded that Shing Tzung return the promissory notes of performance guarantee to the Company. Regarding the two lawsuits, the Kaohsiung Qiaotou District Court ruled that the Company shall pay Shing Tzung NT\$10,477 thousand plus interest calculated at 5% per annum from July 8, 2015 to the settlement date and that Shing Tzung shall pay the Company NT\$27,382 thousand plus interest calculated at 5% per annum from October 30, 2015 to the settlement date. The two parties appealed to the Kaohsiung Branch of the Taiwan High Court during the legal period, and the first court session was held on January 4, 2021. The lawyers of Shing Tzung stated that it would take a little more time to prepare the relevant documents because of the change of lawyers. Therefore, the court scheduled the second verbal debate for April 22, 2021. The judge instructed that the disputed items of Shing Tzung should be sent to supplementary appraisal. The appraisal unit held a preliminary appraisal meeting on initial inspection on September 1, 2021, and the appraisal report is currently pending so that the outcome of the judgment cannot be assessed.

- (III) On March 15, 2013, the Company and Kingland Property Corporation Ltd. (formerly known as DSG Technology Inc., hereinafter referred to as "Kingland") signed a construction contract, under which two parties covenanted to contract the Company for the construction project named "Fu-yi River Residential Construction Project" on Land No. 440, Zhuangjing Section, Xindian District, New Taipei City. The Company had completed the various stages of work as specified by the contract and, together with Kingland, completed the acceptance of the residential units and inspection of communal facilities. Due to a large portion of the residential units being unsold and thus the condominium management committee failed to be established, Kingland, by putting up various excuses, refused to make progress with any follow-up inspections or acceptance, and furthermore refused to make the remaining contract payments and additional payments due to the Company. The Company then submitted a request for arbitration on October 22, 2019, demanding Fuyi Company to pay the remaining balance and the amount for additional works by the Company NT\$57,370 thousand. The arbitration conference ended on March 5, 2021, and the arbitration judgment was received in early April, 2021. After the two parties settled based on the arbitration judgment, the Fuvi Company should pay the Company approximately NT\$45,000 thousand for the remaining balance of construction contracts, and the Company has booked the settlement according to the arbitration result.
- (IV) As of December 31, 2021, the performance guarantee letters issued by the bank for construction projects of the Company amounted to NT\$1,538,975 thousand.
- (V) As of December 31, 2021, the guaranteed bills issued by the Company for business needs amounted to NT\$155,851 thousand.

XXIX. Information on Foreign Currency Assets and Liabilities with Significant Influence

Information on financial assets and liabilities denominated in foreign currencies with significant influence is as follows:

Unit: Foreign currency/NT\$ thousand

December 31, 2021

	Foreign Currency	Exchange Rate	Carrying Amount
Financial assets			
Monetary items			
USD	\$ 779	27.68(USD:NTD)	<u>\$ 21,553</u>
Non-monetary items			
USD	116,588	27.68(USD:NTD)	\$ 3,227,147
<u>December 31, 2020</u>			
	Foreign	Evaluação Data	Carrying
	Currency	Exchange Rate	Amount
Financial assets			
Monetary items			
USD	\$ 7,036	28.48(USD:NTD)	\$ 200,385
Non-monetary items			
USD	114,422	28.48(USD:NTD)	<u>\$ 3,258,734</u>

The unrealized gain or loss on foreign currency exchange with significant influence is as follows:

	2021	·	2020)
	Exchange Rate	Net Exchange Loss	Exchange Rate	Net Exchange Loss
Financial assets				
USD	28.01	(<u>\$ 587</u>)	29.55	(<u>\$ 7,130</u>)
	(USD:NTD)		(USD:NTD)	

XXX. Supplementary Disclosures

- (I) Information on significant transactions and (II) invested companies is as follows:
 - 1. Loaning Provided to Others: None.
 - 2. Endorsements/Guarantees Provided for Others: (Appendix 1)
 - 3. Marketable Securities Held at the End of the Period (Excluding investment in Subsidiaries, Associates and Joint Ventures): (Appendix 2)

- 4. Marketable Securities Acquired and Disposed of Amounting to NT\$300 Million or 20% of the Paid-in Capital or More: None.
- 5. Acquisition of Real Estate Amounting to NT\$300 Million or 20% of the Paid-in Capital or More: None.
- 6. Disposal of Real Estate Amounting to NT\$300 Million or 20% of the Paid-in Capital or More: None.
- 7. Purchases from or Sales to Related Parties Amounting to NT\$100 million or 20% of the Paid-in Capital or More. (Appendix 3)
- 8. Receivables from Related Parties Amounting to NT\$100 Million or 20% of the Paid-in Capital or More. (Appendix 4)
- 9. Engaging in Derivatives Trading: None.
- 10. Information on Invested Companies: (Appendix 5)
- (III) Information on investments in Mainland China:
 - 1. Information on invested companies in mainland China, including the name, principal business activities, paid-in capital, method of investment, inward and outward remittance of funds, shareholding ratio, gain or loss on investments, carrying amount of investment at the end of the period, gain or loss on repatriated investment and limits on investments in mainland China: (Appendix 6)
 - 2. Any of the following significant transactions with invested companies in mainland China, either directly or indirectly through a third party, and their prices, payment terms and unrealized gain or loss: (None)
 - (1) Purchase amount and percentage, and the ending balance and percentage of the related payables.
 - (2) Sales amount and percentage, and the ending balance and percentage of the related receivables.
 - (3) Property transaction amount and the resulting gain or loss.
 - (4) Ending balances and purposes of endorsements/guarantees or collateral provided.
 - (5) The maximum balance, ending balance, interest rate range and the total amount of current-period interest of financing facilities.
 - (6) Other transactions with significant impact on profit or loss or financial position for the period, such as provision or receipt of service.
- (IV) Information on major shareholders: names of shareholders with a holding ratio of 5% or more, the amount and proportion of shares held: (Appendix 7)

Chien Kuo Construction Co., Ltd. Endorsements/Guarantees Provided for Others January 1 to December 31, 2021

Appendix 1
Unit: NT\$ Thousands

No	Endorsements/Guar . antees Provider Company Name	Endorsed/	s Being Guaranteed Relationship	Limit of Endorsements/Guar antees for a Single Entity (Note 1)		Outstanding Endorsements/Guar antees - Ending	Amount Actually Withdra wn	Endorsements/Guar antees Secured with Collateral	Ratio of Cumulative Endorsements/Guar antees to the Net Equity Stated in the Latest Financial Statements	anteec	Endorsements/Guar antees Provided by Parent for Subsidiary	Endorsements/Guar antees Provided by Subsidiary for Parent	Endorsements/Guar antees for Entities in China	Note
0	Chien Kuo Construction Co., Ltd.		Subsidiary	\$ 2,341,787	\$ 100,000	\$ 100,000	\$ 9,730	\$ -	2.14%	\$ 4,683,574	Y	N	N	Financing endorsements /guarantees

- Note 1. The limit on endorsements/guarantees provided for each guaranteed party is calculated as follows:
 - 1. The limit on endorsements/guarantees made to companies in the same industry should be 200% of net worth of shareholders' equity.
 - 2. The limit on endorsements/guarantees made to other guaranteed parties should be 50% of net worth of shareholders' equity.
- Note 2. The maximum endorsements/guarantees amount allowable is calculated as follows:
 - 1. The maximum endorsements/guarantees amount allowable to companies in the same industry should be 400% of net worth of shareholders' equity.
 - 2. The maximum endorsements/guarantees amount allowable to other guaranteed parties should be 100% of net worth of shareholders' equity.

Chien Kuo Construction Co., Ltd.

Marketable Securities Held at the End of the Period

December 31, 2021

Unit: NT\$ Thousands

		D -1 -411 1141 - 41 -			End of pe	eriod		Note
Holding Company	Type and Name of Marketable Securities	Relationship with the Marketable Security Issuer	Financial Statement Account	Number of Shares (in Thousands)	Carrying Amount	Shareholding Percentage (%)	Fair Value	
Chien Kuo Construction	<u>Fund</u>							
Co., Ltd.								
	Allianz Global Investors Taiwan	_	Financial assets at FVTPL -	202	\$ 29,880	-	\$ 29,880	
	Technology Fund		current	933	16 514		16 514	
	CTBC Leading Semiconductor ETF	_	Financial assets at FVTPL - non-		16,514	-	16,514	
	Wanchang Venture Capital Private Equity Funds Stock		current	2,700	26,100	-	26,100	_
	China Steel Corporation	_	Financial assets at FVTPL - current	308	10,888	-	10,888	_
	Hon Hai Precision Ind. Co., Ltd.		"	23	2,392	-	2,392	
	Taiwan Semiconductor Manufacturing Co., Ltd.	_	"	124	76,260	-	76,260	_
	Realtek Semiconductor Corp.		"	14	8,120	-	8,120	
	Evergreen Marine Corporation	-	"	27	3,848	-	3,848	
	Fubon Financial Holding Co., Ltd.		"	84	6,409	-	6,409	
	Forcecon Tech Co., Ltd.	_	"	55	4,999	0.08%	4,999	
	Advanced Semiconductor Engineering, Inc.	_	"	51	5,431	-	5,431	_
	Coremax Corporation	-	"	12	1,776	0.01%	1,776	
	Richwave Technology Corp.		"	29	7,830	0.05%	7,830	
	GlobalWafers Co., Ltd		"	48	42,624	0.01%	42,624	
	United Microelectronics Corp.		"	154	10,010	-	10,010	
	Taiwan Mask Corporation	-	"	30	3,240	0.01%	3,240	
	MediaTek Inc.	-	"	5	5,950	-	5,950	
	Faraday Technology Corporation		"	14	3,346	0.01%	3,346	
	Unimicron Technology Corporation	-	"	26	6,006	-	6,006	
	Ultra Chip, Inc.	_	"	8	2,040	0.01%	2,040	
	Kinsus Interconnect Technology Corp.	_	"	12	2,796	-	2,796	_
	Global Unichip Corp.	-	"	2	1,172	-	1,172	
	Lotes Co., Ltd.	-	"	2	1,595	-	1,595	
	Alchip Technologies, Limited.	<u> </u>	"	3	3,060	-	3,060	
	Parade Technologies, Ltd.	<u> </u>	"	1	2,115	-	2,115	
	ASMedia Technology Inc.	<u> </u>	"	2	3,640	-	3,640	
	NETRONIX Technology Co., Ltd.	_	"	20	1,138	0.02%	1,138	

		Relationship with the			End of pe	eriod		Note
Holding Company	Type and Name of Marketable	Marketable Security	Financial Statement Account	Number of Shares		Shareholding		
Trotaing Company	Securities	Issuer	T manetar statement recount	(in Thousands)	Carrying Amount	Percentage (%)	Fair Value	
	ITEQ Corporation	_	Financial assets at FVTPL - current	10	\$ 1,420	-	\$ 1,420	_
	Taiwan Union Technology Corporation	_	"	13	1,326	-	1,326	_
	Wiwynn Corporation		"	1	1,115	_	1,115	_
	Nan Ya PCB Co., Ltd.		"	18	10,296	_	10,296	_
	E Ink Holdings Inc.		<i>"</i>	50	7,550	_	7,550	_
	Merida Industry Co., Ltd.	_	<i>"</i>	5	1,638	_	1,638	_
	Formosa Plastics Corp.	_	<i>"</i>	28	2,912	_	2,912	_
	Makalot Industrial Co., Ltd.		<i>"</i>	10	2,470	_	2,470	
	GIGABYTE Technology Co., Ltd.	_	"	11	1,711	_	1,711	_
	PANJIT International Inc.		"	10	1,070	_	1,070	_
	Fitipower Integrated Technology Inc.		<i>"</i>	4	1,128	_	1,128	_
	Sino-American Silicon Products Inc.		"	12	2,832	_	2,832	_
	TONG HSING ELECTRONIC INDUSTRIES, LTD.	_	"	8	2,380	-	2,380	_
	Co-Tech Development Corp.		"	14	1,079	0.01%	1,079	
	Century Iron & Steel Industrial Co. Ltd.	_	"	10	1,105	-	1,105	_
	Chia Hsin Cement Corporation	_	Financial assets measured at FVTOCI - current	1,114	23,126	0.14%	23,126	_
	Taiwan Cement Corporation	_	Financial assets measured at FVTOCI - non-current	6,191	297,170	0.10%	297,170	(Note 2)
	Chia Hsin Cement Corporation	_	"	6,853	142,200	0.88%	142,200	(Note 3)
	Chunghwa Telecom Co., Ltd.		"	189	22,018	_	22,018	
	Mega Financial Holding Company Ltd.	_	"	860	30,573	0.01%	30,573	_
Chien Kuo Building Co.,	SinoPac Financial Holdings Company Ltd. Stock	_	"	2,080	33,592	0.02%	33,592	_
Ltd.	G-Tech Optoelectronics Corp.	_	Financial assets at FVTPL -	130	4,043	0.06%	4,043	_
	RDC Semiconductor Co., LTD		current	36	17,064	0.05%	17,064	
	Genius Electronic Optical Co., Ltd	<u>—</u>	"	11	5,819	0.01%	5,819	
	M31 Technology Corp.		"	20	7,950	0.06%	7,950	
	UPI Semiconductor Corp.		"	10	9,230	0.01%	9,230	
	Powerchip Semiconductor Manufacturing Corp.	_	"	70	4,984	-	4,984	_
Golden Canyon Venture Capital Investment Co.,	Stock							
Ltd. Company	Locus Cell Co., Ltd.	_	Financial assets at FVTPL - non current	1,000	10,000	-	10,000	_

		D =1 = 4 : = = = 1 : = = = = 1 4 ! = 4 ! = =			End of pe	eriod		Note
Holding Company	Type and Name of Marketable Securities	Relationship with the Marketable Security Issuer	Financial Statement Account	Number of Shares (in Thousands)	Carrying Amount	Shareholding Percentage (%)	Fair Value	
Golden Canyon Limited Company	Fund CSOP S&P New China Sectors HKD Inc ETF	_	Financial assets at fair value through profit or loss - current	204	\$ 56,222	-	\$ 56,222	_
	iShares FTSE China A50 ETF	_	<i>"</i>	323	21,020	-	21,020	
	Citi Taiwan-92A4USD Liquidity Fund	_	"	71	207,812	-	207,812	_
	Citi Taiwan-92A3USD Liquidity Fund	_	"	29	83,047	-	83,047	_
	PVG GCN VENTURES, L.P.	_	Financial assets at FVTPL - non- current	-	13,523	5.00%	13,523	_
	CSVI VENTURES,L.P.	(Note 1)	//	-	38,419	6.45%	38,419	_
	Stock Alibaba (9988)	_	Financial assets at FVTPL - current	31	12,695	-	13,275	_
	Bonds Cash Plus Bonds	_	Financial assets at FVTPL - current	300	8,323	-	8,323	_
Silver Shadow Holding Limited	Fund SinoPac Securities - Capital Chinese Golden Age Equity Fund (RMB)	_	Financial assets at FVTPL - current	314	23,318	-	23,318	_
Limited	SinoPac Securities - Fuh Hwa China New Economy A Shares Equity Fund (RMB)	_	"	367	22,326	-	22,326	_
	Citi Taiwan-92A4USD Liquidity Fund	_	"	85	249,408	-	249,408	_
	Citi Taiwan-92A3USD Liquidity Fund	_	"	29	83,047	-	83,047	_
	iShares MSCI Brazil ETF (EWZ)		"	36	27,971	-	27,971	
	iShares MSCI India ETF (INDA)	_	"	7	8,882	-	8,882	_
	iShares Global Clean Energy ETF (ICLN)	_	"	63	36,917	-	36,917	_
	Vanguard Value ETF Bonds	_	//	6	25,979	-	25,979	_
	Cash Plus Bonds	_	Financial assets at FVTPL - current	340	9,433	-	9,433	_
	Stock Abbott Laboratories	_	Financial assets at FVTPL - current	-	1,387	-	1,387	_
	AECOM	_	//	1	1,165	-	1,165	_
	AeroVironment, Inc.		//	-	683	-	683	
	AIA Group Limited	<u> </u>	//	1	327	-	327	<u> </u>

		Dalatianalain sesitla tlaa			End of pe	eriod		Note
Holding Company	Type and Name of Marketable Securities	Relationship with the Marketable Security Issuer	Financial Statement Account	Number of Shares (in Thousands)	Carrying Amount	Shareholding Percentage (%)	Fair Value	
	Alibaba Group Holding Limited		Financial assets at FVTPL - current	4	\$ 1,608	-	\$ 1,608	
	Alphabet Inc.	_	"	_	3,284	_	3,284	
	Aluminum Corp of China Limited		"	24	366	_	366	
	Amazon.com, Inc.		"	_	3,138	_	3,138	
	American Tower Corporation (REIT)		"	_	1,020	_	1,020	
	Apple Inc.		<i>"</i>	1	3,745	_	3,745	
	Aptiv PLC		"	_	968	_	968	
	AstraZeneca PLC	_	<i>"</i>	_	1,402	_	1,402	
	Baidu, Inc.	_	"	1	565	_	565	
	Baker Hughes Company	_	<i>"</i>	2	1,215	_	1,215	
	BlackRock, Inc.	_	"	_	1,090	_	1,090	
	BNY Mellon Strategic Municipal Bond Fund, Inc.	_	"	-	682	-	682	_
	Brookfield Asset Management Inc.	_	"	1	1,013	_	1,013	
	BYD Company Limited	_	"	1	832	_	832	
	CanSino Biologics Inc.	_	"	1	341	_	341	
	China Merchants Bank Co., Ltd.		"	3	594	_	594	
	China Merchants Energy Shipping Co., Ltd.	_	"	9	156	-	156	_
	China Tourism Group Duty Free Corporation Limited	_	"	-	286	-	286	_
	China Yangtze Power Co., Ltd.	_	"	5	444	-	444	
	CITIC Securities Company Limited	_	"	6	723	-	723	_
	Clean Harbors, Inc.		"	-	936	-	936	_
	Compagnie de Saint-Gobain S.A.		"	3	998	-	998	_
	Contemporary Amperex Technology Co., Limited	_	"	1	1,278	-	1,278	_
	Corteva, Inc. (CTVA)	_	"	1	1,166	-	1,166	
	Darling Ingredients Inc.	_	"	1	978	-	978	_
	DBS Group Holdings Ltd		"	2	1,117	-	1,117	_
	Deere & Company	_	"	-	959	-	959	
	DraftKings Inc.		"	1	665	_	665	

		D 1 4' 1' '41 41			End of pe	eriod		Note
Holding Company	Type and Name of Marketable Securities	Relationship with the Marketable Security Issuer	Financial Statement Account	Number of Shares (in Thousands)	Carrying Amount	Shareholding Percentage (%)	Fair Value	
	Elanco Animal Health Incorporated	<u> </u>	Financial assets at FVTPL -	1	\$ 1,084	-	\$ 1,084	
	ENN Energy Holdings Limited		current		108		108	
			"	-	796	-	796	
	Equinix, Inc. (REIT)		"	-	796	-	775	
	EssilorLuxottica Société anonyme		"	-	873	-	873	
	Fanuc Corporation Fidelity National Information	<u> </u>	"	-	1,100	-	1,100	<u> </u>
	Services, Inc.							
	Fuyao Glass Industry Group Co., Ltd.	_	"	1	143	-	143	
	Graphic Packaging Holding Company	_	"	2	1,129	-	1,129	_
	Hangzhou Oxygen Plant Group Co., Ltd.	_	"	2	248	-	248	_
	Hannon Armstrong Sustainable Infrastructure Capital, Inc.	_	"	-	718	-	718	_
	Honeywell International Inc.		"	-	820	-	820	
	Hong Kong Exchanges and Clearing Limited	_	"	1	1,289	-	1,289	_
	Hubei Xingfa Chemicals Group Co., Ltd.	_	"	3	560	-	560	_
	iFLYTEK CO., LTD		<i>"</i>	2	479	-	479	
	Inner Mongolia Yili Industrial Group Co., Ltd.	_	"	4	721	-	721	_
	Intuitive Surgical, Inc.		"	-	716	_	716	
	Keyence Corporation		"	-	1,164	_	1,164	
	KION GROUP AG		"	-	1,131	-	1,131	
	Linde plc		"	-	805	_	805	
	LONGi Green Energy Technology Co., Ltd.	_	"	1	465	-	465	_
	LVMH Moët Hennessy - Louis Vuitton, Société Européenne	_	"	-	1,168	-	1,168	_
	Maravai LifeSciences Holdings, Inc.	_	"	1	1,030	-	1,030	
	MercadoLibre, Inc.		"	-	858	-	858	
	MicroPort Scientific Corporation		"	2	167	-	167	

		Dalatianalain swith tha			End of pe	eriod		Note
Holding Company	Type and Name of Marketable Securities	Relationship with the Marketable Security Issuer	Financial Statement Account	Number of Shares (in Thousands)	Carrying Amount	Shareholding Percentage (%)	Fair Value	
	Microsoft Corporation		Financial assets at FVTPL -	-	\$ 4,086		\$ 4,086	
			current					
	Mondelez International, Inc.		"	1	1,333	-	1,333	
	MP Materials Corp.		"	1	958	-	958	
	NARI Technology Co., Ltd.	_	"	3	539	-	539	_
	Nestlé S.A.	_	"	-	1,494	-	1,494	_
	NextEra Energy, Inc.		"	-	1,013	-	1,013	
	NIKE, Inc.		//	-	1,070	-	1,070	
	NVIDIA Corporation	_	"	-	1,563	-	1,563	
	NXP Semiconductors N.V.	_	"	-	990	-	990	
	Palo Alto Networks, Inc.		"	-	1,279	-	1,279	
	PayPal Holdings, Inc.		"	-	913	-	913	
	PetroChina Company Limited	_	"	57	701	-	701	_
	Ping An Insurance (Group) Company of China, Ltd.	_	"	3	671	-	671	_
	Power Construction Corporation of China, Ltd	_	"	12	418	-	418	_
	Prosus N.V.	_	"	2	1,078	-	1,078	
	Roblox Corporation		"	-	642	-	642	
	Rogers Corporation	_	<i>"</i>	-	1,482	-	1,482	
	S&P Global Inc.	_	"	-	967	-	967	
	salesforce.com, inc.	_	<i>"</i>	-	1,252	-	1,252	
	Samsung SDI Co., Ltd.		//	-	1,068	-	1,068	
	Schneider Electric S.E.		<i>"</i>	1	1,142	-	1,142	
	Shenzhen Sunlord Electronics Co., Ltd.	_	"	2	398	-	398	_
	Signet International Holdings, Inc.	_	<i>"</i>	1	529	-	529	
	Singapore Technologies Engineering Ltd	_	"	12	943	-	943	_
	SolarEdge Technologies, Inc.	_	"	-	753	_	753	
	Sony Group Corporation	_	//	_	1,504	-	1,504	
	Taiwan Semiconductor Manufacturing Company Limited	_	"	-	1,532	-	1,532	_
	Take-Two Interactive Software, Inc.		"	_	1,313	_	1,313	

		D -1 -4'1.''41. 41			End of pe	eriod		Note
Holding Company	Type and Name of Marketable Securities	Relationship with the Marketable Security Issuer	Financial Statement Account	Number of Shares (in Thousands)	Carrying Amount	Shareholding Percentage (%)	Fair Value	
	Teledyne Technologies Incorporated		Financial assets at FVTPL -	-	\$ 847	-	\$ 847	
			current					
	Tencent Holdings Limited	_	"	1	2,230	-	2,230	-
	The Charles Schwab Corporation		"	1	1,304	-	1,304	
	The Coca-Cola Company		"	1	1,165	-	1,165	
	The Estée Lauder Companies Inc.		"	-	902	-	902	
	The Middleby Corporation	_	<i>"</i>	-	1,247	-	1,247	_
	The Walt Disney Company		<i>"</i>	-	1,162	-	1,162	_
	Thermo Fisher Scientific Inc.		"	-	1,385	-	1,385	_
	Trip.com Group Limited		"	1	776	-	776	_
	UnitedHealth Group Incorporated		"	-	1,821	-	1,821	—
	Vertex Pharmaceuticals Incorporated		"	-	1,240	-	1,240	—
	Visa Inc.	_	"	-	1,644	-	1,644	<u>—</u>
	Volkswagen AG		"	-	1,091	-	1,091	
	Wanhua Chemical Group Co., Ltd.	_	"	-	176	-	176	_
	Weichai Power Co., Ltd.		"	3	218	-	218	_
	WuXi AppTec Co., Ltd.		"	1	258	-	258	_
	WuXi Biologics (Cayman) Inc.		<i>"</i>	1	250	-	250	_
	Zhuzhou CRRC Times Electric Co., Ltd.	_	"	3	553	-	553	_
	Haier Smart Home Co., Ltd.	_	"	1	156	-	156	_
	JD.com, Inc.	_	"	-	473	-	473	_
	Jiangsu Hengrui Medicine Co., Ltd.	_	"	1	154	-	154	_
	Li Ning Company Limited		"	1	152	_	152	_
	LianChuang Electronic Technology Co., Ltd	_	"	2	158	-	158	_
	Advantest Corporation	_	"	-	889	-	889	_
	Nintendo Co., Ltd.	_	"	-	780	-	780	_

Note 1. The chief decision makers of the fund are the directors of the Company.

Note 2. Among them, 2,126 thousand shares are pledged to the Court as collateral against the litigation between the Company and Shing Tzung.

Note 3. Among them, 2,000 thousand shares are pledged to the bank as collateral for the performance of construction contracts.

Note 4. For information regarding investment of subsidiaries, please refer to Appendix 7 and Appendix 8.

Purchases from or Sales to Related Parties Amounting to NT\$100 Million or 20% of the Paid-in Capital or More January 1 to December 31, 2021

Unit: NT\$ Thousands

		Transaction Situation					Terms Differen	sons of Transaction nt from General Terms (Note 1)	Notes and Accou		
Purchaser/ Seller		Relationship	Purchases (Sales)	Amount	Ratio to Total Purchase (Sales)	Credit period	Unit Price	Credit period	Ending Balance	Ratio to Total Notes or Accounts Receivable (Payable)	Note (Note 2)
Chien Kuo	Shun Long	Subsidiary	Purchases	\$ 505,065	10.64%	Subject to the	-	-	(\$ 249,670)	(14.41%)	
Construction Co., Ltd.	Electrical Engineering Co.,					agreement					
Shun Long	Ltd. Chien Kuo	Parent company	Sales	(505,065)	(98.54%)	Subject to the	_	_	249,670	100.00%	
International Electrical Engineering Co., Ltd.	Construction Co., Ltd.	r arent company	Sales	(303,003)	(98.3470)	agreement	-	-	249,070	100.0070	

- Note 1. If related party transaction terms are different from general transaction terms, situations and reasons for the differences should be specified in the unit price and the credit period columns.
- Note 2. In case of advance receipts (prepayments), reasons, the terms of the agreement, the amount and differences from the general transaction type shall be specified in the Note column.
- Note 3. Paid-in capital refers to the parent's paid-in capital. When the issuer's stock has no par value, or the par value is not NT\$10 per share, the maximum transaction amount related to 20% of the paid-in capital is calculated based on 10% of equity attributable to owners of the parent in the balance sheet.

Receivables from Related Parties Amounting to NT\$100 Million or 20% of the Paid-in Capital or More

January 1 to December 31, 2021

Appendix 4

Unit: NT\$ Thousands, unless otherwise specified

					Overdue Receivable	s from Related Party	Subsequently	
Company to Which the Accounts Receivable Is Due	Counter-party	Relationship	Balance Dues from Related Parties	Turnover Rate	Amount	Action Taken	Recovered Amount from Related Party (Note 1)	Loss Allowance Provided
Shun Long International Electrical Engineering Co., Ltd.	Chien Kuo Construction Co., Ltd.	Parent company	Accounts receivable \$ 249,670	1.62	\$ -	\$ -	\$ 249,670	\$ -

Note 1. Amount received as of March 24, 2022.

Information on Invested Companies and Their Locations, etc.

January 1 to December 31, 2021

Unit: NT\$ Thousands

Appendix 5

				Original Inves	tment Amount		Ending Bala	ance	Profit or Loss of	Investment	
Name of Investor	Name of Investee	Location	Principal Business Activities	End of the Period	End of Last Year	Shares	Ratio (%)	Carrying Amount	Invested Company in the Current Period	Profit/Loss Recognized in the Current Period	Note
Chien Kuo Construction Co., Ltd.	Golden Canyon Limited	British Virgin Islands	Reinvestment	\$ 183,751	\$ 272,267	5,881	100.00	\$ 1,447,816	\$ 66,895	\$ 66,895	Subsidiary
	Silver Shadow Holding Limited	British Virgin Islands	Reinvestment	704,069	815,907	21,606	100.00	1,779,332	49,644	49,644	Subsidiary
	Chien Kuo Building Co., Ltd.	Taiwan	Building construction commission; public housing lease and sale	144,065	144,065	10,000	100.00	110,094	9,758	9,758	Subsidiary
	Shun Long International Electrical Engineering Co., Ltd.	Taiwan	Undertaking mechanical, electrical and plumbing/refrigeration/air conditioning engineering; wholesale and retail of equipment	51,219	51,219	7,000	100.00	82,823	27,685	27,685	Subsidiary
	Golden Canyon Venture Capital Investment Co., Ltd.	Taiwan	Venture capital business	401,000	401,000	40,100	100.00	398,353	(1,978)	(1,978)	Subsidiary
	Golden Canyon II Venture Capital Investment Co., Ltd.	Taiwan	Venture capital business	200,000	-	20,000	100.00	199,787	(213)	(213)	Subsidiary
Silver Shadow Holding Limited	CK Asia Co., Ltd.	British Virgin Islands	Reinvestment	118,002	878,510	226	54.78	131,933	63,563	Note 3	Sub-subsidiary
Golden Canyon Limited	CK Asia Co., Ltd.	British Virgin Islands	Reinvestment	104,987	782,106	187	45.22	108,918	63,563	Note 3	Sub-subsidiary

Note 1. Where there involves a foreign currency, it is translated into New Taiwan Dollars by using the exchange rate as of December 31, 2021 (US\$1=NT\$28.01), except for profit or loss items, which are translated into New Taiwan Dollars by using the average exchange rate over January 1 - December 31, 2021 (US\$1=NT\$27.68).

Note 2. Please refer to Appendix 6 for information on investments in Mainland China.

Note 3. The gains or losses of an invested company are incorporated into those of the investor. To avoid confusion, they are not separately presented here.

Chien Kuo Construction Co., Ltd. Information on Investments in Mainland China January 1 to December 31, 2021

Appendix 6

Unit: NT\$ Thousands, unless otherwise specified

				Cumulative Investment		ount Remitted or e Current Period	Ending Balance		Percentage	Investment	Carrying	Investment	
Investee in Mainland China	Principal Business Activities	Paid-in Capital	Manner of Investment	Amount Remitted from Taiwan - Beginning of the Period	Remitted	Received	of Accumulated Outflow of Investment from Taiwan	Profit or Loss of Invested Company in the Current Period	of Over analysis	Gains (Losses) Recognized for the Current Period (Note 1)	Amount as of September 30, 2021 (Note 1)	Gains Repatriated by the End of the Current Period	Note
Shanghai Chien Kuo Concrete	e Production and sale	\$ 138,732	Investment through a	\$ 16,145	\$ -	\$ -	\$ 16,145	\$ -	-	\$ -	\$ -	\$ 4,416	Note 4
Co., Ltd.	of concrete and		company founded in a third										
	concrete products		region										
CK Asia (Shanghai)	Computer software	119,421	Investment through a	68,326	-	-	68,326	(52,847)	100%	(52,847)	122,331	41,113	
Information Technology	technology		company founded in a third										
Co., Ltd.	development and		region										
	consultation												
Suzhou Chien Hua Concrete	Production and sale	110,720	Investment through a	182,036	=	-	182,036	-	-	-	-	=	Note 4
Co., Ltd.	of concrete and		company founded in a third										
	concrete products		region										
Chien Ya (Suzhou)	Computer software	269,188	Investment through a	-	-	-	-	32,697	-	32,697	-	-	Note 4
Information Technology	technology		company founded in a third										
Consultant Co., Ltd.	development and		region										
W; Cl.; D. C.	consultation	120 400	T 4 4 1	214.050			214.050					22 445	NT 4 4
Wuxi Chien Bang Concrete	Production and sale	138,400	Investment through a	214,059	-	-	214,059	-	-	-	-	32,445	Note 4
Co., Ltd.	of concrete and		company founded in a third										
	concrete products		region					1 210		1 210			NT 4 4
Chien Ya (Wuxi) Information		256,732	Investment through a	-	-	-	-	1,310	-	1,310	-	-	Note 4
Technology Consultant Co., Ltd.	technology development and		company founded in a third										
Co., Ltd.	consultation		region										
Chien Ya (Nantong)	Computer software	138,400	Investment through a	161,500			161,500		_			4,405	Note 4
Information Technology	technology	130,400	company founded in a third	101,500	_		101,500		_	_	_	7,703	Note 4
Consultant Co., Ltd.	development and		region										
Consultant Co., Eta.	consultation		region										
Yangzhou Chien Yung	Production and sale	55,360	Investment through a	197,041	=	_	197,041	(10,126)	100%	(10,126)	91,381	168,105	
Concrete Co., Ltd.	of concrete and	33,300	company founded in a third	177,071			157,041	10,120)	10070	10,120)	71,301	100,103	
Concrete Co., Etc.	concrete products		region										
Chien Ya (Yangzhou)	Computer software	224,208	Investment through a	_	_	_	_	1,183	_	1,183	_	_	Note 4
Technology Consultant	technology	22.,200	company founded in a third					1,103		1,103			1,000
Co., Ltd.	development and		region										
,	consultation		5										

Accumulated Investment Remitted from	Investment Amount Approved by the	
Taiwan to Mainland China at the End of	Investment Commission of the Ministry of	
the Period	Economic Affairs (MOEAIC)	Upper Limit on Investment Authorized by MOEAIC
\$ 868,785 (Note 3)	\$ 940,123 (Note 2)	\$ 2,821,547

Note 1. The amount was recognized based on the audited financial statements.

- Note 3. The amount remitted from Taiwan was NT\$868,785 thousand, including the following expenses:
 - (1) Loss on investment:

Note 2. The amount authorized by the Investment Commission, MOEA was NT\$1,494,312 thousand, of which NT\$554,189 thousand was the earnings of invested companies in mainland China remitted to the third regions, and was not included in the calculation of the limit on investment.

Investee in Mainland China	Original Investment Amount	Repatriated Investment Amount	Loss on Investment
Shanghai Chien Chung Concrete Co., Ltd.	\$ 33,553	\$ 14,058	\$ 19,495
Shanghai Ruihui Trading Co., Ltd.	9,210	916	8,294
Nanjing Jianxing Concrete Co., Ltd.	25,728	25,618	110
Jianxiang Management Consultant (Shanghai) Co., Ltd.	1,779	-	1,779

- (2) Of the amount, NT\$163,869 thousand (USD5,682 thousand) originated from the funds of the third regions.
- Note 4. Shanghai Chien Kuo Concrete Co., Ltd. has completed the liquidation on December 9, 2016; Suzhou Chien Hua Concrete Co., Ltd. was disposed of and has completed the equity transaction on February 11, 2020; Wuxi Chien Bang Concrete Co., Ltd. was disposed of and has completed the equity transaction on February 5, 2021; Chien Ya (Nantong) Information Technology Consultant Co., Ltd. has completed the liquidation on December 6, 2019; Chien Ya (Wuxi) Information Technology Consultant Co., Ltd. has completed the liquidation on September 27, 2021; Chien Ya (Suzhou) Technology Consultant Co., Ltd. has completed the liquidation on November 16, 2021.

Chien Kuo Construction Co., Ltd. and Subsidiaries Information on Major Shareholders December 31, 2021

Appendix 7 Unit: In thousand shares

	Shareholding			
List of Major Shareholders	Number of Shares	Domontono (0/)		
·	Held	Percentage (%)		
Chien Hwei Investment Co., Ltd.	46,012	17.87%		
Chi-te CHEN	18,844	7.31%		
Chen-ching CHEN	13,586	5.27%		

Note: Information on major shareholders in this table is provided by Taiwan Depository & Clearing Corporation according to information on shareholders holding at least 5% or greater of common stocks and preferred shares (including treasury shares) that have been issued and delivered without physical registration by the Company on the last business day at the end of the current quarter. The number of shares recorded in the Company's financial statements and the number of shares that have completed delivery of non-physical registration may differ due to the different calculation bases.

§ TABLE OF CONTENTS FOR TABLES OF SIGNIFICANT ACCOUNTING ITEMS§

ITEM	CODE/INDEX
Statements of Assets, Liabilities and Equity Items	
Statements of Cash	Note VI
Statement of Accounts receivables	Form of Statement I
Statement of Changes in Contract Assets and Contract	Form of Statement II
Liabilities for Property Construction	
Statement of Financial Assets at Fair Value through Profit or	Form of Statement III
Loss - Current	
Statement of Financial Assets at Fair Value through Other	Form of Statement IV
Comprehensive Income	
Statement of Changes in Investments Accounted for Using the	Form of Statement V
Equity Method	
Statement of Long-term Loans	Form of Statement VI
Statement of Accounts Payable	Form of Statement VII
Statements of Profit or Loss Items	
Statement of Operating Revenue and Cost	Form of Statement VIII
Statement of General and Administrative Expenses	Form of Statement IX
Summary Table of Employee Benefits, Depreciation and	Form of Statement X
Amortization Expenses Incurred During the Current Period	

Chien Kuo Construction Co., Ltd. Statement of Accounts receivables

December 31, 2021

Form of Statement I Unit: NT\$ Thousands

Customers' Name	Amount
Customer A	\$ 69,485
Customer B	54,320
Customer C	29,300
Customer D	23,893
Customer E	22,536
Customer F	15,000
Customer G	12,808
Other (Note)	9,349
	<u>\$ 236,691</u>

Note. The balance for each customer did not exceed 5% of the balance of this account

Statement of Changes in Contract Assets and Contract Liabilities

January 1 to December 31, 2021

Form of Statement II

		Amount paid	d for this year			Amount receiv	ed for this year			
	Balance -		Project		Balance -		Amount carried	_		
	beginning of	Construction	completed and	Balance - end of	beginning of	Increase for the	down upon	Balance - end of		
Project	year	costs	transferred	year	year	year	completion	year	Contract assets	Contract liability
101C1504	\$ 1,113,163	\$ 20,532	\$ 1,133,695	\$ -	\$ 1,106,000	\$ 27,695	\$ 1,133,695	\$ -	\$ -	\$ -
101C1603	466,694	2,892	-	469,586	444,688	36,412	-	481,100	-	11,514
101C1604	698,402	15,103	713,505	-	696,781	16,724	713,505	-	-	-
101C1605	1,106,359	5,390	1,111,749	-	1,108,821	2,928	1,111,749	-	-	-
101C1701	712,231	82,438	-	794,669	718,589	91,055	-	809,644	-	14,975
101C1702	1,303,517	212,903	-	1,516,420	1,297,755	219,984	-	1,517,739	-	1,319
101C1703	2,690,945	155,726	-	2,846,671	2,570,135	283,975	-	2,854,110	-	7,439
101C1705	2,087,130	987,901	-	3,075,031	2,049,463	1,140,132	-	3,189,595	-	114,564
101C1707	2,215,447	215,864	-	2,431,311	1,885,807	593,822	-	2,479,629	-	48,318
101C1802	879,725	684,093	-	1,563,818	794,354	684,920	-	1,479,274	84,544	-
101C1803	387,025	509,842	-	896,867	393,900	358,550	-	752,450	144,417	-
101C1901	259,164	290,505	_	549,669	329,917	69,818	-	399,735	149,934	_
101C1902	112,702	345,135	-	457,837	-	261,129	-	261,129	196,708	-
101C1903	47,268	128,779	_	176,047	-	108,790	-	108,790	67,257	_
101C1904	186,833	191,006	_	377,839	160,452	306,953	-	467,405	-	89,566
101C2001	735,555	832,239	-	1,567,794	723,327	834,182	-	1,557,509	10,285	-
101C2002	13	1,653	1,666	-	-	1,666	1,666	-	-	_
101C2003	22,136	345,679	_	367,815	11,086	336,172	-	347,258	20,557	_
101C2101	-	82,098	-	82,098	-	80,039	-	80,039	2,059	-
101C2102	-	94,450	_	94,450	-	4,134	-	4,134	90,316	_
101C2103	-	9,080	-	9,080	-	-	-	-	9,080	-
101C2104	-	4,536	-	4,536	-	-	-	-	4,536	-
101C2105	-	111	-	111	-	-	-	-	111	-
101C2151		28,302	<u>-</u>	28,302	<u>-</u> _	24,376	<u> </u>	24,376	3,926	<u> </u>
	<u>\$15,024,309</u>	\$ 5,246,257	<u>\$ 2,960,615</u>	<u>\$17,309,951</u>	<u>\$14,291,075</u>	\$ 5,483,456	<u>\$ 2,960,615</u>	<u>\$16,813,916</u>	<u>\$ 783,730</u>	<u>\$ 287,695</u>

Chien Kuo Construction Co., Ltd.

Statement of Financial Assets at Fair Value through Profit or Loss - Current

December 31, 2021

Form of Statement III

Unit: Shares in 1,000 Shares, Amount in NT\$ thousand

							Value
Name of Financial Instruments	Summary	Shares or Units	Face Value	Total Amount	Acquisition Cost	Unit Price (NT\$)	Total Amount
Financial assets measured at fair value through profi	t						
or loss							
Stock	China Steel Corporation	308	\$ 10	\$ 3,080	\$ 10,794	\$ 35.35	\$ 10,888
	Hon Hai Precision Ind. Co., Ltd.	23	10	230	2,503	104.00	2,392
	Taiwan Semiconductor Manufacturing Co., Ltd.	124	10	1,240	74,558	615.00	76,260
	Realtek Semiconductor Corp.	14	10	140	7,627	580.00	8,120
	Evergreen Marine Corporation	27	10	270	3,369	142.50	3,848
	Fubon Financial Holding Co., Ltd.	84	10	840	6,277	76.30	6,409
	Forcecon Tech Co., Ltd.	55	10	550	5,010	90.90	4,999
	Advanced Semiconductor Engineering, Inc.	51	10	510	4,965	106.50	5,431
	Coremax Corporation	12	10	120	1,887	148.00	1,776
	Richwave Technology Corp.	29	10	288	8,342	273.00	7,830
	GlobalWafers Co., Ltd	48	10	480	42,251	888.00	42,624
	United Microelectronics Corp.	154	10	1,540	8,640	65.00	10,010
	Taiwan Mask Corporation	30	10	300	3,097	108.00	3,240
	MediaTek Inc.	5	10	50	5,125	1,190.00	5,950
	Faraday Technology Corporation	14	10	140	2,154	239.00	3,346
	Unimicron Technology Corporation	26	10	260	4,378	231.00	6,006
	Ultra Chip, Inc.	8	10	80	1,973	255.00	2,040
	Kinsus Interconnect Technology Corp.	12	10	120	2,618	233.00	2,796
	Global Unichip Corp.	2	10	20	1,173	586.00	1,172
	Lotes Co., Ltd.	2	10	21	1,205	761.00	1,595
	Alchip Technologies, Limited.	3	10	30	2,849	1,020.00	3,060
	Parade Technologies, Ltd.	1	10	10	1,711	2,115.00	2,115
	ASMedia Technology Inc.	2	10	20	3,613	1,820.00	3,640
	NETRONIX Technology Co., Ltd.	20	10	200	1,200	56.90	1,138
	ITEQ Corporation	10	10	100	1,287	142.00	1,420
	Taiwan Union Technology Corporation	13	10	130	1,253	102.00	1,326
	Wiwynn Corporation	1	10	10	807	1,115.00	1,115
	Nan Ya PCB Co., Ltd.	18	10	180	8,161	572.00	10,296
	E Ink Holdings Inc.	50	10	500	4,121	151.00	7,550
	Merida Industry Co., Ltd.	5	10	50	1,454	327.50	1,638
	Formosa Plastics Corp.	28	10	280	3,034	104.00	2,912
Continued on next page)	-						

contact from the provided page)						Fair	Value
Name of Financial Instruments	Summary	Shares or Units	Face Value	Total Amount	Acquisition Cost	Unit Price (NT\$) \$ 247.00	Total Amount
	Makalot Industrial Co., Ltd.	10	\$ 10	\$ 100	\$ 2,624		\$ 2,470
	GIGABYTE Technology Co., Ltd.	11	10	110	1,189	155.50	1,711
	PANJIT International Inc.	10	10	100	987	107.00	1,070
	Fitipower Integrated Technology Inc.	4	10	40	1,125	282.00	1,128
	Sino-American Silicon Products Inc.	12	10	120	2,245	236.00	2,832
	TONG HSING ELECTRONIC INDUSTRIES, LTD.	8	10	80	1,749	297.50	2,380
	Co-Tech Development Corp.	14	10	140	1,194	77.10	1,079
	Century Iron & Steel Industrial Co. Ltd.	10	10	100	1,184	110.50	1,105
Fund beneficiary certificates	CTBC Leading Semiconductor ETF	933			16,466	17.70	16,514
, and the second	Allianz Global Investors Taiwan Technology Fund	202			30,000	147.67	29,880
	.						\$ 303,111

Chien Kuo Construction Co., Ltd.

Statement of Changes in Financial Assets at Fair Value through Other Comprehensive Income - Non-Current

January 1 to December 31, 2021

Form of Statement IV

Unit: Shares in 1,000 Shares; Amount in NT\$ thousand, unless otherwise specified

_	Balance - beg	ginning of year	Increase for this year		Decrease for this year		Change in	Balance - end of year	
Name of Investee	Shares	Amount	Shares	Amount	Shares	Amount	unrealized gain or loss on financial asset	Shares	Amount
Current									
Domestic listed Companies									
Chia Hsin Cement Corporation	1,114	<u>\$ 21,231</u>	-	<u>\$ -</u>	-	<u>\$ -</u>	<u>\$ 1,895</u>	1,114	<u>\$ 23,126</u>
Non-current									
Domestic listed Companies									
Taiwan Cement Corporation	6,191	\$ 267,453	-	\$ -	-	\$ -	\$ 29,717	6,191	\$ 297,170
Chia Hsin Cement Corporation	6,853	130,550	-	-	-	· -	11,650	6,853	142,200
Chunghwa Telecom Co., Ltd.	-	· -	189	21,971	-	-	47	189	22,018
Mega Financial Holding	-	-	860	28,371	-	-	2,202	860	30,573
Company Ltd.									
SinoPac Financial Holdings	-	<u>-</u>	2,080	29,453	-		4,139	2,080	33,592
Company Ltd.									
		<u>\$ 398,003</u>		<u>\$ 79,795</u>		<u>\$ -</u>	<u>\$ 47,755</u>		<u>\$ 525,553</u>

Note 1. Par value of \$10 per share.

Note 2. 2,000 thousand shares of Chia Hsin Cement Corporation are pledged to the bank as collateral for the performance of construction contracts.

Note 3. 2,126 thousand shares of Taiwan Cement Corporation are pledged to the Court as collateral against the litigation between the Company and Shing Tzun.

Statement of Changes in Investments Accounted for Using the Equity Method

January 1 to December 31, 2021

Form of Statement V

Unit: NT\$ thousands, unless otherwise specified

								Exchange differences on	<u>-</u>	В	alance - end of	year	_	
-	Balance - beg	ginning of year	Increase for	or the year	Decrease f	or this year		translation of financial statements of			Percentage (%)		Endorsements and guarantees	
N. CI.	Number of Shares (in		Number of Shares (in		Number of Shares (in		Gain (loss) on	foreign operations	Unrealized loss of financial asset	Number of Shares (in	0/		Name of investee	N .
Name of Investee	Thousands)	Amount	Thousands)	Amount	Thousands)	Amount	investment	(Note 2)	(Note 2)	Thousands)	<u> %</u>	Amount	provided	Note
Subsidiary														
Unlisted Companies														
Golden Canyon Limited	8,714	\$ 1,446,600	-	\$ -	-	\$ 79,962	\$ 66,895	\$ 12,973	\$ 1,309	8,714	100	\$ 1,447,815	None	Note 3
Silver Shadow Holding Limited	25,038	1,812,134	-	-	-	96,867	49,644	14,421	-	25,038	100	1,779,332	None	Note 3
Chien Kuo Building Co., Ltd.	10,000	100,855	-	-	-	520	9,758	-	-	10,000	100	110,093	None	Note 4
Shun Long International Electrical Engineering Co., Ltd.	7,000	79,430	-	-	-	24,290	27,685	-	-	7,000	100	82,825	None	Note 4
Golden Canyon Venture Capital Investment Co., Ltd.	40,100	400,331	-	-	-	-	(1,978)	-	-	40,100	100	398,353	None	
Golden Canyon II Venture Capital Investment Co., Ltd.	-	-	20,000	200,000	-	-	(213_)	-	-	20,000	100	199,787	None	Note 5
,		\$ 3,839,350		\$ 200,000		<u>\$ 201,639</u>	<u>\$ 151,791</u>	<u>\$ 27,394</u>	<u>\$ 1,309</u>			\$ 4,018,205		

Note 1. Except that the par values of Golden Canyon Limited and Silver Shadow Holding Limited is US\$1 per share, and that Shun Long International Electrical Engineering Co., Ltd. has no par value, the par values of the remaining companies are NT\$10 per share.

Note 2. Including the balance of other equity using equity method.

Note 3. The decrease for the current year is due to the capital reduction.

Note 4. The decrease for the current year is due to the allotment of dividend

Note 5. The increase in the current year is due to the establishment of 100% investment by the Company on June 3, 2021.

Chien Kuo Construction Co., Ltd. Statement of Long-term Loans December 31, 2021

Form of Statement VI

Unit: NT\$ Thousands

		Mature within one	Mature after one			Effective	
Creditor	Repayment method	year	year	Total	Term of the agreement	Interest Rate	Collaterals or guarantees
Secured loans from banks Land Bank of Taiwan	Interest should be paid monthly, and the principal should be repaid in full upon maturity	\$ 350,000	\$ -	\$ 350,000	106/07/13~111/07/12	1.35%	Land held for construction
Long-term commercial paper payable Mega International Commercial Bank	Interest is paid in the beginning of the period, and the principal should be repaid in full upon maturity (90 days) with revolving credit limit within the term of contract.	149,862	_	149,862	110/12/7~111/3/7	1.36%	None
		<u>\$ 499,862</u>	<u>\$</u>	<u>\$ 499,862</u>			

Statement of Accounts Payable

December 31, 2021

Form of Statement VII Unit: NT\$ Thousands

Customers' Name	Amount
Customer A	\$ 258,834
Customer B	127,291
Other (Note)	1,347,087
	<u>\$ 1,733,212</u>

Note. The balance for each customer did not exceed 5% of the balance of this account

Statement of Operating Revenue and Cost

January 1 to December 31, 2021

Form of Statement VIII Unit: NT\$ Thousands

Construction item	Operating revenue	Operating costs	Gross profit		
Residential construction	\$ 982,074	\$ 900,178	\$ 81,896		
Public construction	1,761,369	228,682			
Commercial office, factory office	2,502,815	2,313,888	188,927		
Others	72,372	1,701	70,671		
	\$ 5,318,630	<u>\$ 4,748,454</u>	<u>\$ 570,176</u>		

Statement of General and Administrative Expenses

January 1 to December 31, 2021

Form of Statement IX

Unit: NT\$ Thousands

Item	Amount
Salary and bonus	\$ 217,049
Depreciation expense	16,368
Other expense (Note)	66,067
	<u>\$ 299,484</u>

Note: The balance for each item did not exceed 5% of the balance of this account.

Chien Kuo Construction Co., Ltd.

Summary Table of Employee Benefits, Depreciation and Amortization Expenses Incurred During the Current Period For the Years Ended December 31, 2021 and 2020

Form of Statement X
Unit: NT\$ Thousands

		203	21		2020					
	Belongs to Operating Costs	Belongs to Operating Expenses	Belongs to Other Gains and Losses	Total	Belongs to Operating Costs	Belongs to Operating Expenses	Belongs to Other Gains and Losses	Total		
Employee benefits expenses (Note) Salary expense	\$ 225,803	\$ 196,084	\$ -	\$ 421,887	\$ 203,585	\$ 176,001	\$ -	\$ 379,586		
Labor Insurance and National	\$ 223,803	\$ 170,004	5 -	φ 421,007	ψ 203,363	\$ 170,001	ψ -	ψ 377,360		
Health Insurance expense	22,578	12,116	-	34,694	19,273	9,746	-	29,019		
Pension expense	11,791	6,124	-	17,915	10,823	5,701	-	16,524		
Remuneration to Directors Others employee benefits	-	21,205	-	21,205	-	19,304	-	19,304		
expenses	12,335	7,915	_	20,250	12,068	6,865	<u>-</u> _	18,933		
	<u>\$ 272,507</u>	<u>\$ 243,444</u>	<u>\$</u>	<u>\$ 515,951</u>	<u>\$ 245,749</u>	<u>\$ 217,617</u>	<u>\$</u>	<u>\$ 463,366</u>		
Depreciation expense	\$ 2,281	<u>\$ 16,368</u>	<u>\$ 959</u>	<u>\$ 19,608</u>	<u>\$ 1,649</u>	<u>\$ 14,635</u>	<u>\$ 1,038</u>	<u>\$ 17,322</u>		
Amortization expenses	<u>\$</u> 3	<u>\$ 292</u>	\$ -	<u>\$ 295</u>	\$ -	<u>\$ 1,011</u>	<u>\$</u>	\$ 1,011		

Note 1. As of December 31, 2021 and 2020, the number of employees of the Company was 459 and 409, respectively, and the number of directors who are not the employees is 11 for both years

Note 2. The average employee benefit expenses were \$1,104 thousand and \$1,116 thousand for the year ended December 31, 2021 and 2020, respectively.

Note 3. The average salary expenses were \$942 thousand and \$954 thousand for the year ended December 31, 2021 and 2020, respectively